ANNEX XV RESTRICTION REPORT

PROPOSAL FOR A RESTRICTION

SUBSTANCE NAME: Dimethylfumarate (DMFu)

IUPAC NAME: Dimethyl (2E)-but-2-enedioate EC NUMBER: 210-849-0 CAS NUMBER: 624-49-7

CONTACT DETAILS OF THE DOSSIER SUBMITTER: The French Competent Authority

VERSION NUMBER: 1

DATE: 15th April 2010

Contents

Contents	_ 2
List of tables	5
List of graphs	
List of figures	_ 7
List of acronyms	_ 8
A Proposal	9
A. Proposal	
A.1 Proposed restriction	- 9
A.1.1 The identity of the substance	- 9
A.1.2 Conditions of restriction	- 9
A.2 Summary of the justification	
A.2.1 Identified hazard and risk A.2.2 Justification that action is required at community-wide basis	. 11
A.2.2 Justification that action is required at community-wide basis	12
A.2.3 Justification that the proposed restriction is the most appropriate Communit wide measure	(y- 13
	10
B. Information on hazard and risk B.1 Identity of the substance and physical and chemical properties B.1.1 Name and other identifiers of the substance	. 14
B.1 Identity of the substance and physical and chemical properties	14
B.1.1 Name and other identifiers of the substance	15
B.1.2 Composition of the substance	15
B.1.3 Physicochemical properties	16
B.1.4 Justification for grouping	17
B.2 Manufacture and uses B.2.1 Manufacture, import and export of DMFu	17
B.2.1 Manufacture, import and export of DMFu	17
B.2.2 Uses	20
B.2.3 Uses advised against by the registrants	24
B.2.4 Description of targeting	
B.3 Classification and labelling	24
B.3.1 Classification and labelling in Annex VI of Regulation (EC) No 1272/2008	
(CLP Regulation)	24
B.3.2 Classification and labelling in classification and labelling inventory/Industry'	S
self classification(s) and labelling	25
B.4 Environmental fate properties	26
B.4.1 Degradation	
B.4.2 Environmental distribution	26
B.4.3 Bioaccumulation	26
B.4.4 Secondary poisoning	26
B.5 Human health hazard assessment	27
B.5.1 Toxicokinetics	27
B.5.2 Acute toxicity	27
B.5.3 Irritation	28
B.5.4 Corrosivity	28
B.5.5 Sensitisation	28
B.5.6 Repeated dose toxicity	29
B.5.7 Mutagenicity	33
B.5.8 Carcinogenicity	34
B.5.9 Toxicity for reproduction	34
B.5.10 Other effects	34
B.5.10 Other effects B.5.11 Derivation of DNEL(s)/DMEL(s) B.6 Human health hazard assessment of physico-chemical properties B.6.1 Explosivity	. 34
B.6 Human health hazard assessment of physico-chemical properties	36
B.6.2 Flammability	36
B.6.3 Oxidising potential	30
B.7 Environmental hazard assessment	37

B.7.1 Aquatic compartment (including sediment)	37
B.7.2 Terrestrial compartment	37
B.7.3 Atmospheric compartment B.7.4 Microbiological activity in sewage treatment systems	37
B.7.4 Microbiological activity in sewage treatment systems	37
B.7.5 Non compartment specific effects relevant for the food chain (secondar	'Y
poisoning) B.8 PBT and vPvB assessment	38
B.8 PBT and vPvB assessment	38
B.8.1 Assessment of PBT/vPvB properties – Comparison with the criteria of A	Annex
XIII	38
XIII B.8.2 Emission characterisation	38
B.9 Exposure assessment B.9.1 General discussion on releases and exposure	38
B.9.1 General discussion on releases and exposure	38
B.9.2 Manufacturing B.9.3 "DMFu containing articles" B.9.4 Other sources (for example natural sources, unintentional releases)	41
B.9.3 "DMFu containing articles"	42
B.9.4 Other sources (for example natural sources, unintentional releases)	49
B.9.5 Overall environmental exposure assessment	49
B.9.6 Combined human exposure assessment	49
B.10 Risk characterisation	49
B.10 Risk characterisation B.10.1 "DMFu containing articles"	49
B.11 Summary on hazard and risk	51
C Available information on alternatives	51
C. Available information on alternatives C.1 Identification of potential alternative substances and techniques	51
C.2 Assessment of alternatives	51 52
C.2 Assessment of alternatives	52 52
C.2.1 Availability of alternatives	52 52
C.2.2 Human health risks related to alternatives C.2.3 Environmental risks related to alternatives	52 53
C.2.3 Environmental risks related to alternatives C.2.4 Technical and economical feasibility of alternatives	53
C.3 Other information on alternatives	00 53
	00
D. Justification for action on a Community-wide basis	54
E. Justification why the proposed restriction is the most appropriate Community-wid	
measure	55
E.1 Identification and description of potential risk management options	55
	55
E.1.2 Options for restrictions E.1.3 Other Community-wide risk management options than restriction	56
E.1.3 Other Community-wide risk management options than restriction	58
E.2 Assessment of risk management options	58
E.2.1 The proposed restriction	59
E.2.2 Restriction option 2	68
E.3 Comparison of the risk management options E.4 Main assumptions used and decisions made during analysis	68
E.4 Main assumptions used and decisions made during analysis	68
E.5 The proposed restriction(s) and summary of the justifications	69
F. Socio-economic Assessment of Proposed Restriction	70
F.1 Human health and environmental impacts	70
F.1.1 Human health impacts	71
F.1.2 Environmental impacts	71
F.2 Economic impacts	71
F.3 Social impacts	71
F.4 Wider economic impacts	71
F.5 Distributional impacts	71
F.6 Main assumptions used and decisions made during analysis	71
F.7 Uncertainties	71
F.8 Summary of the benefits and costs	71

G. Stakeholder consultation	71
G.1 Member States	72
G.2 Industry G.2.1 Entities which have-preregistered DMFu	75
G.2.1 Entities which have-preregistered DMFu	75
G.2.2 Producer of Fumaderm®	76
G.2.3 Manufacturer of DMFu used in Fumaderm®	76
G.2.4 Textile federations	76
G.2.4 Textile federations G.2.5 Industrial actors using alternatives to DMFu	77
G.2.6 Producers of polyethylene films	77
G.2.7 Industry federations	78
G.3 Consumer Groups G.4 DG SANCO, 'chef de file' of the Commission Decision 2009/251/EC	81
G.4 DG SANCO, 'chef de file' of the Commission Decision 2009/251/EC	81
G.5 Stakeholders involved in the analytical measurement of DMFu in products	81
G.5.1 Expert meeting on the analysis of DMFu in consumer products (16 th June	•
2009)	81
G.5.2 Eurofins	82
G.5.3 SGS	82
G.5.4 PFI	
G.5.5 ECHA Forum	83
G.5.6 AFNOR standardization	84
G.5.6 AFNOR standardization G.6 Dermatologists' opinion on the 0.1 mg/kg threshold	85
G.7 AFSSET's working group (WG) on residual DMFu in households previously	
containing DMFu-contaminated articles	85
G.8 Actors involved in the recycling of plastics	85
G.9 French Directorate for Competition Policy, Consumer Affairs and Fraud control	•
(DGCCRF)	
H. Other information	. 86
Deferences	07
References	. 87
ANNEXES	92
ANNEX A Question prime contact the DEACH Compatibility of all Members States	00
ANNEX A – Questionnaire sent to the REACH Competent Authority of all Member States	93
ANNEX B – Questionnaire sent to industry actors who had pre-registered DMFu	. 95
ANNEX C – DMFu MSDS from Safety Officer in Physical Chemistry at Oxford University	
	101
ANNEX E – DMFu MSDS from Sigma-Aldrich	106
ANNEX F – DMFu Analytical methods presented during an expert meeting on the analysis	
	110
ANNEX G – Detailed information on the analytical method used in Estonia to measure DM	
in consumer products	115
	116
ANNEX I – DMFu Infrared and mass spectra	120

List of tables

Table 1: Substance identity	15
	15
Table 3: Overview of physicochemical properties	16
Table 4: Overview of the information on manufacture, import and export of DMFu in the MS (obtained from the MSCAs)	6 17
Table 5: Overview of the information provided by the DMFu pre-registrants about quantities of DMFu which are manufactured, imported and exported	s 18
Table 6: Rapid Alert System for Non-Food Products (RAPEX) notifications for DMFu in products (from October 2008 to February 2010)	19
Table 7: Countries of origin which were identified for the products mentioned in the RAPEX notifications (from October 2008 to February 2010)	
Table 8: Summary of the RAPEX notifications from October 2008 to February 2010, by type of product.	e 20
Table 9: Summary of measures performed by DGCCRF in footwear articles from October 2008 to December 2009	21
Table 10: Summary of the DMFu concentrations which were measured in the footwear articles mentioned in the RAPEX notifications from October 2008 to February 2010	22
Table 11: Proposed classification of DMFu in three MSDS	25
Table 12: Proposal of classification under CLP regulation according to information providee in three MSDS	ed 25
Table 13: Synthesis of different NOAEL/LOAEL from available studies for DMFu and for dermal route	32
Table 14: Summary of the number of cases of skin contact dermatitis due to exposure to DMFu, in different MS, before and after implementation of the EU Decision 2009/251/EC_	
Table 15: Available methods for the measurements of DMFu (non exhaustive list)	61
Table 16: Summary of information provided by Member States, via the Forum consultation, on the available methods used to control DMFu concentration in consumer products	
Table 17: Summary of information provided by MSCAs on the registered cases of skin contact dermatitis and the possible links with exposure to DMFu	72
Table 18: Summary of information provided by MSCAs on the quantities of DMFu which are manufactured, imported and exported	e 74
	75
Table 20: Example of costs of polyethylene films	77
Table 21: Top 10 of PE film extruders in Europe in 2003	78
Table 22: Overview of the information which was received from the different Member State via consultation of the ECHA Forum	s 83

List of graphs

Graph 1: Concentration of DMFu in different samples (leather, shoes and, clothes) measur by the CTC	ed 23
Graph 2: Presentation of the LOQ of the different analytical methods to measure DMFu in products and of the NOAELs derived from the available toxicological studies.	36
Graph 3: Evolution of the number of RAPEX notifications related to DMFu containing products	41

List of figures

Figure 1: Dermatitis on buttocks 10 weeks after buying a leather suite (Reproduced from Susitaival P. *et al._____*45

Figure 2: Severe acute contact dermatitis characterized by haemorrhagic blisters on the feet, affecting the entire surface of the skin in contact with a new pair of red shoes (Reproduced from Gimenez-Arnau A. *et al.*_____47

List of acronyms

AFSSET	French Agency for Environmental and Occupational Health Safety		
ANEC	European consumer voice in standardisation		
ATP	Adaptation to Technical Progress		
BEUC	European Consumers' Organisation		
BNITH			
	Textile-Apparel Industry Standardisation Office		
BPD	Biocidal Products Directive		
BPI CSR	British Polythene Industries		
CTC	Chemical Safety Report		
	Leather Technology Center		
DGCCRF	French Directorate for Competition Policy, Consumer Affairs and Fraud Control		
	Derived Minimal Effect Level		
DMEL DMFu			
DNEL	Dimethylfumarate Derived No Effect Level		
	European Chemicals Agency		
ETUF-TCL	European Trade Union Federation Textiles, Clothing and Leather		
FNAEM	French Furniture Trade association		
GC-MS	Gas Chromatography-Mass Spectrometry		
GC-µECD	Gas Chromatography Micro-Electron Capture Detection		
GPMT	Guinea Pig Maximization Test		
GSH	Glutathione		
HPLC-DAD	High-Performance Liquid Chromatography with Diode-Array Detection		
IFTH	French institute for textile and clothing		
INRS	French National Research and Safety Institute		
LLNA	Mouse local lymph node assay		
LOAEL	Lowest Observed Adverse Effect Level		
LOD	Limit of detection		
	Limit of quantification		
MEFAE	Monoethylfumaric acid ester		
MMF	Monomethyl fumarate		
MS	Member State		
MSCA	Member State Competent Authority		
MSDS	Material Safety Data Sheet		
NF-KB	Nuclear factor-kappa B		
NICU test	Non-immunological contact urticaria test		
NIHS	National Institute of Health Sciences		
NOAEL	No Observed Adverse Effect Level		
NOEL	No Observed Effect Level		
OECD	Organisation for Economic Co-operation and Development		
PE	Polyethylene		
PHMB	Polyhexamethylene biguanide		
QSAR	Quantitative structure-activity relationship		
	Rapid Alert System for non-food consumer products		
SPME	Solid Phase Micro-extraction		
STOT	Specific Target Organ Toxicity		
	French Union of Textile Industries		
UNIFA	National Union of French Furniture Industries		
VOC	Volatile Organic Compound		
WG	Working-Group		

A. Proposal

A.1 Proposed restriction

A.1.1 The identity of the substance

The substance that is affected by this restriction dossier is: Dimethylfumarate (DMFu) IUPAC name: Dimethyl (E)-butenedioate EC number: 210-849-0 CAS number: 624-49-7 Reference number for submission to the Registry of Intention: d2ce4035-a231-496b-a401aebbaf45ea07

Molecular formula: C₆H₈O₄

Purity and impurities: the restriction dossier shall apply to DMFu whatever its purity.

A.1.2 Conditions of restriction

Regulatory context

DMFu has been used (and can still be identified) in products to prevent moulds that may deteriorate the product during transport and storage.

A substance placed on the EU market for such purpose falls under the scope of Directive 98/8/EC¹ of the European Parliament and of the Council of 16 February 1998 concerning the placing of biocidal products on the market (BPD). In accordance with the regulations 2032/2003² and 1451/2007³, DMFu is not included in the 10-year work programme referred to in Article 16(2) of Directive 98/8/EC. As a consequence, according to article 4(1) of regulation 1451/2007, **biocidal products containing DMFu** "shall no longer be placed on the market". The use of DMFu for biocidal purpose in mixtures is prohibited.

However, when an article has been treated with a biocidal active substance with the intention to control organisms harmful to the treated article/material itself (on the surface or inside), then the treated article shall not be considered as a biocidal product ("internal effect")⁴. As such, treated articles fall outside the scope of the BPD and do not need any authorisation to be placed on the EU market⁵. "Treated article" refers to an article treated with a biocidal product in order to protect the article itself.

As a result, it is possible to find DMFu containing articles in the EU as long as they do not exert any biocidal property. This is the case of, for instance, shoes and sofas which have been treated with DMFu: they contain the substance but the articles are not considered as biocidal products as they are not intended to destroy, deter, render harmless, prevent the action of, or otherwise exert a controlling effect on any harmful organism by chemical or biological means (Article 2(1)(a) of the BPD).

The treatment of articles by DMFu cannot take place in the Community because DMFu cannot be found as such on the market for such a purpose according to the BPD. However, if such articles are treated outside the Community, they can be imported into the EU and placed on the EU market.

¹ http://eur-lex.europa.eu/LexUriServ/LexUriServ.do?uri=OJ:L:1998:123:0001:0063:EN:PDF

² http://eur-lex.europa.eu/pri/en/oj/dat/2003/I_307/I_30720031124en00010096.pdf

³ http://eur-lex.europa.eu/LexUriServ/LexUriServ.do?uri=OJ:L:2007:325:0003:0065:EN:PDF

⁴ Doc-Biocides-2002/04-Rev3 31.10.2003 Guidance document agreed between the Commission services and the competent authorities of the Member States for the Biocidal Products Directive 98/8/EC

⁵ Study Contract N° 07-0402/2005/414388/MAR/B4. Study on impacts of possible measures to manage articles or materials treated with biocides – in particular when imported. Milieu Ltd. (Belgium). 2006

Conditions of restriction

The aim of this REACH restriction dossier is to turn permanent the Commission Decision of March 17th 2009⁶ (EU Decision 2009/251/EC) requiring Member States to ensure that products containing the biocide dimethylfumarate are not placed or made available on the market. This Decision was applicable until March 15th 2010 and its validity has been prolonged by Commission Decision 2010/153/EU⁷ until 15 March 2011.

The conditions of restriction are the following:

Articles containing DMFu in concentration greater than 0.1 mg/kg are prohibited from being produced and placed on the market.

The restriction affects the use and the placing on the market of the articles. These terms are used according to the REACH definitions:

- <u>use</u> means any processing, formulation, consumption, storage, keeping, treatment, filling into containers, transfer from one container to another, mixing, **production of an article** or any other utilisation (article 3(24)).

- <u>placing on the market</u> means supplying or making available, whether in return for payment or free of charge, to a third party. Import shall be deemed to be placing on the market (article 3(12)).

- <u>supplier of an article</u> means any producer or importer of an article, distributor or other actor in the supply chain placing an article on the market (article 3(33)).

- <u>producer of an article</u> means any natural or legal person who makes or assembles an article within the Community (article 3(4)).

- <u>importer</u> means any natural or legal person established within the community who is responsible for import (article 3(11)).

- <u>import</u> means the physical introduction into the customs territory of the Community (article 3(10)).

Scope of the restriction

The restriction applies to all types of articles which contain DMFu.

See Article 3(3) of the REACH Regulation for "articles" definition: "objects which during production are given a special shape, surface or design which determines its function to a greater degree than do their chemical composition".

The concentration of 0.1 mg/kg should be considered for each individual part of the article. It is not a mean value for the whole article: when tests are performed on several samples from one article, the analytical results of each sample should be compared to the limit of 0.1 mg/kg. If a part has a DMFu concentration which exceeds this limit, it should be considered that the article is not allowed to be produced or placed on the market.

Details on available analytical methods are provided in Section E.2.1.2.2.

About the sampling strategy, as the distribution of the concentration is supposed to be different depending on the articles, it is not possible to define a generic strategy that could apply to all articles. However, it is recommended that several samples are analysed for each article because of the heterogeneity of the DMFu concentration inside the article itself.

Derogation

No derogation is needed.

Manufacturing and import of the substance DMFu itself are not included in the restriction.

There is no delay needed for implementation since Decision 2009/251/EC prolonged by Decision 2010/153/UE already applies: the restriction shall apply as soon as Annex XVII of the REACH Regulation enters into force.

⁶ http://eur-lex.europa.eu/LexUriServ/LexUriServ.do?uri=OJ:L:2009:074:0032:0034:EN:PDF

⁷ http://eur-lex.europa.eu/LexUriServ/LexUriServ.do?uri=OJ:L:2010:063:0021:0021:EN:PDF

Formally transposed in Annex XVII, the proposed restriction is the following:

concentration
fumarate in
g/kg shall not
1

* The limit value should normally relate to individual articles, parts or materials that a complex article consists of.

A.2 Summary of the justification

A.2.1 Identified hazard and risk

Recently, some furniture pieces have been identified as possible causes of dermatitis in several Member States (Williams J.D. *et al.* (2008)). Thousands of patients have been diagnosed with a severe dermatitis (Susitaival P. *et al.* (2009)) and a few cases even required hospitalization. The dermatitis affected the trunk, limbs, buttocks and even the face. Susitaival P. *et al.* (2009) explain the variability in the distribution of the dermatitis by the random distribution of DMFu in the articles. The irritative or allergic origin of the reported dermatitis is not clearly established. According to Susitaival P. *et al.* (2009) many cases are suggestive of an acute irritant reaction or toxic erythema, rather than an acute allergic contact dermatitis. However, Imbert E. *et al.* (2008) suggest that it is more an allergic reaction than an irritative one: the limited number of cases compared to the number of sold furniture articles and the fact that the reaction occurs via indirect contact, through the clothes, are more in favour of an allergic reaction.

Susitaival P. *et al.* (2009) and Imbert E. *et al.* (2008) report that symptoms start within 2-3 weeks to 9 months after the purchase of a new chair, sofa, or suite and that most patients recover after disposing the furniture (after several months, in some cases).

A clinical study (Rantanen T. (2008)) showed that affected patients had strong positive patch-test reactions to upholstery fabric samples and to DMFu down to a level of 1 mg/kg in the most severe case. Authors of the study concluded that the cause of the furniture dermatitis epidemic was likely to be contact allergy due to DMFu.

In France, 134 cases of skin manifestations have been reported to the poison centres between January 1st 2008 and January 10th 2009. DMFu exposure was identified as a possible cause of the symptoms in 97 cases; it was even confirmed as a certain cause in 28 cases (CCTV (2009)).

Clothes may also be a source of exposure to DMFu. A case of occupational contact allergy was reported to be related to the presence of DMFu in a work suit by Foti C. *et al.* (2009). Moreover, a Swedish Public service television had six popular jeans-brands in Sweden tested for different chemicals including DMFu: three samples out of the six had concentrations of DMFu above 0.1 mg/kg: these concentrations were comprised between 0.2 and 0.5 mg/kg (Swerea IVF (2009)). DMFu is also reported to be resistant to washes as it was still measured in cloths even though they had been repeatedly washed (Foti C. *et al.* (2009)). This relative stability is confirmed by a laboratory who declared that 50 to 100% of the concentration of DMFu could still be detected 4 to 5 months after the first analysis (more details in Section G.5.1).

DMFu was also detected in toys, in a personal protective equipment, in a necklace and in curtains (see Section B.2.2).

In addition, cross contamination was reported as possible: some articles may be contaminated with DMFu initially present in other articles (AFSSET (2009); AFSSET (2010)).

No precise information is available on how DMFu is used in articles; however, the Leather Technology Center (CTC) and the French Furniture Trade association (FNAEM) mentioned that the presence of DMFu could result from 2 different processes:

- DMFu can be incorporated in little sachets that are in contact with the article and then, from these sachets, DMFu can migrate to the article, or/and

- a DMFu preparation can be sprayed either on the articles themselves or inside the containers which are used for transport and storage.

The second assumption concerning the possible use of DMFu results from the fact that higher DMFu concentrations have been measured in the outer parts of articles (shoes) compared to the inner parts.

According to Giménez-Arnau A. *et al.* (2009)) who studied shoe contact dermatitis, DMFu can be found both in anti-mould sachets present in the shoes and it can be also a component of the plastic shoe material. Mexx (2009) mentions that DMFu is often used as an anti-mould agent in polyurethane, polyvinyl chloride and leather products and found in sachets of "silica" gel which are added to the articles.

This data demonstrates that consumers are exposed to DMFu via the use of various articles (e.g. shoes, sofas etc.) all across Europe. In many cases, exposure to DMFu is associated to contact dermatitis. The proposed restriction aims to address this risk.

The existing regulatory instrument, EU Decision 2009/251/EC (prolonged by Commission Decision 2010/153/EU), is applicable until March 15th 2011. There is a clear need to turn permanent this Decision.

A.2.2 Justification that action is required at community-wide basis

Before implementation of EU Decision 2009/251/EC, some Member States had already adopted specific regulatory measures to address the health risks related to DMFu: France, Spain and Belgium adopted regulatory measures (which are described in more details in Section D) which all differ in terms of types of regulated products, of allowed DMFu concentration and of duration of validity. This will potentially result in a heterogeneous management of the risks across the Union.

Given the following points:

- The severity of the risk: skin lesions can be severe; sensitisation is an irreversible effect;
- The extent of the risk:
 - The population affected is all potential consumers and, as such, it includes vulnerable sub-groups;
 - People across all Member States may be exposed to the substance because of the wide spread of the articles containing DMFu within the European Union;

It is necessary to take measures to ensure the protection of human health throughout the EU. It is therefore needed to harmonise the regulation across the Member States concerning the production and the placing on the market of articles containing DMFu: an action is then required at a EU level.

Concerning the market related consideration, ECHA (2007) advises the authority to ask the question: 'If no Community-wide action is taken but risks are addressed at the national level, will there be a distortion of the internal market?'. The answer to this question would certainly be 'yes'. Indeed, as indicated in the above paragraph, several Member States have already taken some measures about DMFu in products and they are all different concerning the allowed concentration of DMFu in the products, the types of products that are regulated and their duration of validity. Consequently, some imbalances and inequalities may certainly arise because of these different regulations across the EU.

As this restriction proposal aims to turn permanent the EU Decision 2009/251/EC, that is the current situation; no additional economic impacts are expected compared to the present situation. However, the definition of a product in EU Decision 2009/251/EC needs to be considered:

"Any product — including in the context of providing a service — which is intended for consumers or likely, under reasonably foreseeable conditions, to be used by consumers even if not intended for them, and is supplied or made available, whether for consideration or not, in the course of a commercial activity, and whether new, used or reconditioned" (Article 2(a) of Directive 2001/95/EC⁸ on general product safety)

This implies that the scope of the REACH restriction may be slightly wider than the one of EU Decision 2009/251/EC, as the Decision focuses on products which are intended for consumers. However, given the fact that DMFu was identified mostly in articles which are intended for consumers, it is not expected that this (small) difference in scope will result in major economic impacts with the implementation of the REACH restriction.

Some alternatives to DMFu pertaining to biocidal 'Product-type 9' (fibre, leather, rubber and polymerised materials preservatives) have been identified and are described in Section C.

As a result, based on considerations related to health risks and also to internal market, economic impacts and availability of alternatives, an action is required at the Community level concerning the production and the placing on the market of articles containing DMFu.

A.2.3 Justification that the proposed restriction is the most appropriate Community-wide measure

An unacceptable risk to human health arises, across Europe, from the placing on the market and consequently, from the use of articles containing DMFu. From March 15th 2011, end of application of EU Decision 2009/251/EC, this unacceptable risk will not adequately be controlled and it needs to be addressed on a EU-wide basis. The proposed restriction is the most appropriate measure because of its:

Effectiveness in reducing the identified risks

The threshold of 0.1 mg/kg has been established based on analytical capabilities: it corresponds to the lowest limit of quantification of most methods available for the measurement of DMFu in articles (some limits of quantification are even lower than this value but the methods are generally suitable only for the measurement in "mouldproof" sachets see Section E.2.1.2.2 for the details of the methods). However, it is important to emphasise that this threshold is also relevant from a health protection point of view considering the toxicological studies. Indeed no adverse local effect was observed at this concentration in any available study. The study described by Lammintausta K. et al. (2009) is the one which was performed with the highest number of patients (37). Moreover, these patients were all selected as they had a confirmed or suspected furniture-related dermatitis; as such they can be considered as sensitive patients. The results show that none of them reacted at the DMFu concentration of 0.1 mg/kg.

Consequently, this concentration will reduce the risk of skin irritation and skin sensitisation of the consumers across the EU. However, it is worth noting that risk of sensitisation cannot be

completely excluded as, by definition, even a very small quantity of substance can induce sensitisation.

Before using alternatives (such as the ones which are proposed in Section C), actors will have to make sure that they do not pose any health or environmental risk and that they comply with the applicable regulation.

Proportionality to the risks

The proposed restriction is targeted to the identified risk and it is not anticipated to inadvertently affect uses or actors in the supply chain which are not associated with the identified risk.

Considering that the restriction proposal aims to turn permanent the EU Decision 2009/251/EC, it should not result in major changes (even when considering the small extent

⁸ http://eur-lex.europa.eu/LexUriServ/LexUriServ.do?uri=OJ:L:2002:011:0004:0017:EN:PDF

of the scope indicated in the previous section but which is not expected to have significant impacts).

It is consistent with legal requirements already in place and no additional effort is expected from the actors to implement and from the authorities to enforce the restriction. Then, no additional costs are anticipated and there is no reason not to consider this restriction as cost-effective. Actors shall comply with the restriction as soon as the amendment of Annex XVII of the REACH regulation enters into force.

Practicality, including enforceability

REACH Annex XV defines that practicability involves 3 aspects: implementability, enforceability and manageability.

According to ECHA (2007) *implementability* means that the actors involved have to be capable in practice to comply with the proposed restriction. During the consultation, industry actors were asked if there were possible ways of improving implementation of the EU Decision 2009/251/EC and no proposal was made. Also, no specific request or comment was received about difficulties related to the compliance with the Decision.

The authorities responsible for enforcement are able to check the compliance of the different actors with the proposal as a large range of analytical methods is available for quantification of DMFu in products with a limit of quantification of 0.1 mg/kg or below. Details about these methods are proposed in Section E.2.1.2.2. Special attention should be given to the sampling strategy as advised in Section E.2.1.2.2. Some work is ongoing at the EU level (CEN/TC309 WG2) on the standardisation of a method to measure DMFu concentrations in leather and fabrics.

No feedback specific to manageability difficulties related to the EU Decision 2009/251/EC was obtained. It is expected that the restriction is understandable as it uses terms defined in the REACH Regulation. The level of administrative burden for the involved actors and for the authorities is not anticipated to be high as it is in the continuity of the existing legislation.

Monitorability

According to REACH Annex XV, it must be possible to monitor the results of the implementation of the proposed restriction. Monitoring of this restriction will include measurement of the concentration of DMFu in the articles. Indicators may be the percentage and the number of articles in which DMFu is found in concentrations greater than 0.1 mg/kg. Another possible indicator is the number of RAPEX notifications for articles containing DMFu in concentration greater than 0.1 mg/kg.

Other possible EU-wide risk management options are discussed in Section E.1.3 but are not considered to adequately manage the identified risks.

B. Information on hazard and risk

The proposal is targeted to human health effects as cases of dermatitis have been reported following exposure to DMFu. According to a deep bibliographical research and data provided, no specific environmental hazard has been associated with this substance. Consequently, this section focuses on human health.

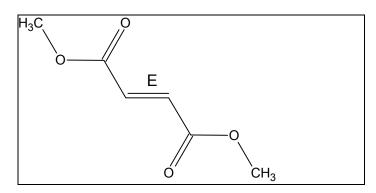
B.1 Identity of the substance and physical and chemical properties

The required information for this part is supposed to be taken from registration dossiers. As no registration dossier was available at the time of this restriction proposal, literature searches have been performed and references are indicated where relevant.

Table 1: Substance identity			
EC number:	210-849-0		
EC name:	Dimethyl fumarate		
CAS number:	624-49-7		
CAS name:	2-Butenedioic acid (2E)-, 1,4-dimethyl ester		
Registration numbers:	Not received so far		
IUPAC name:	Dimethyl (2E)-but-2-enedioate		
Synonyms:	Allomeic acid dimethyl ester, boletic acid dimethyl ester, dimethyl trans-ethylenedicarboxylate, 2-butenedioic acid dimethyl ester (E), dimethyl(E)butenedioate, dimethylester kyseliny fumarove, ethylene 1,2-bis (methoxycarbonyl)-, trans-fumaric acid dimethyl ester, trans-1,2- ethylenedicarboxylic acid dimethyl ester, trans-butenedioic acid dimethyl ester, trans-butenedioic acid dimethyl ester, 2- butenedioic acid (2E)-1,4-dimethyl ester		
Annex I index number:	Not available		
Molecular formula:	$C_6H_8O_4$		
Molecular weight:	144.13 g/mol		

B.1.1 Name and other identifiers of the substance

Structural formula:



The structural formula indicates a E-Z isomerism (or cis-trans isomerism).

The substance dimethylfumarate is the (E)-isomer. Dimethylmaleate, which is the (Z)-isomer (CAS no 624-48-6), is not covered by this restriction proposal.

B.1.2 Composition of the substance

Table 2: Substance composition			
Degree of purity (%)	Not relevant, the restriction dossier shall apply to DMFu whatever its purity. One of the three MSDS which are presented in Annexes C, D and E, indicates a degree of purity of 98%. However, no information is mentioned on the nature of the possible impurities. Moreover, no data is available on the impurities when measures of DMFu in products are reported.		
Nature of impurities, including isomers and by-products	Not available		
Percentage of (significant) main impurities	Not available		
Nature and order of magnitude (ppm, %) of any additives (e.g. stabilising agents or inhibitors)	Not available		

Spectral data (ultra-violet, infra-red, nuclear magnetic resonance or mass spectrum) High-pressure liquid chromatogram, gas chromatogram	Infrared and mass spectra have been obtained from NIST Chemistry WebBook ⁹ . They are provided in Annex I.
Description of the analytical methods or the appropriate bibliographical references for the identification of the substance and, where appropriate, for the identification of impurities and additives. This information shall be sufficient to allow the methods to be reproduced.	Analytical methods to measure DMFu in articles/preparations are detailed in Section E.2.1.2.2. Many of these methods rely on gas chromatography hyphenated with mass spectrometry. However, due to its electronic configuration, DMFu could be detected with electron capture detector (Lamas J.P <i>et al.</i> (2009))

B.1.3 Physicochemical properties

Table 3: Overview of physicochemical properties			
Property	Value		
Physical state	White crystals, odourless		
Melting Point	103.5°C		
Boiling Point	193°C		
Density	1.37 g/cm ³ (20°C)		
Vapour pressure	510 Pa at 25°C		
Henry's law constant	14 0841 Pa.m ³ /mole (1.39 atm.m ³ /mole) at 25°C		
Surface tension	Not available		
Vapour density (air=1)	5		
Water solubility	1.88.10 ⁺⁴ mg/L (25°C)		
Partition coefficient (octanol/water)	Log Kow = 0.74 (estimation)		
Flash point	Not relevant		
Flammability	Not available		
Explosive properties	Not explosive		
Self-ignition temperature	Not available		
Oxidising properties	No oxidising properties		
Granulometry	Not available		
Stability in organic solvents and identity of relevant degradation products	Not available		
Dissociation constant	Not available		
Viscosity	Not relevant		
Auto-flammability	Not available		
Reactivity towards container material	Not available		
Thermal stability	Not available		
(Sources of data: http://toxnet.nlm.ni	h.gov/cgi-bin/sis/search and CCTV (2009))		

(Sources of data: <u>http://toxnet.nlm.nih.gov/cgi-bin/sis/search</u> and CCTV (2009))

Because of its vapour pressure, DMFu can be considered as a Volatile Organic Compound (VOC). Indeed, a substance is considered as a VOC if its boiling point is between (50 to 100° C) and (240 to 260° C) (ISO (2005)).

DMFu is hydrolyzed to monomethyl fumarate (MMF) in an alkaline environment (pH 8), but not in an acidic environment (pH 1).

⁹ <u>http://webbook.nist.gov/cgi/cbook.cgi?ID=624-49-7&Units=SI</u> (Accessed in April 2010)

B.1.4 Justification for grouping

Grouping is not relevant for this proposal. However, it should be emphasized that other dicarboxylic acid derivatives could exert adverse effects comparable to the ones observed with DMFu. This point should be taken into account when dealing with DMFu alternatives.

B.2 Manufacture and uses

This part should include the results of the analysis of the production and use information in the various chemical safety reports (CSRs). However, at the time of this proposal, no CSR is available. The provided information comes from the consultation of various stakeholders and literature searches.

B.2.1 Manufacture, import and export of DMFu

First, DMFu is not part of the 2007 OECD list of high production volume chemicals. This implies that DMFu is probably not produced or imported at levels greater than 1000 tonnes per year in at least one OECD member country/region (OECD (2009)).

In order to obtain information on manufacture, import and export of DMFu, Member States Competent Authorities (MSCAs) and industry actors who had pre-registered the substance have been contacted.

The questionnaire provided in Annex A was sent to all Member States. 21 answers were received and Table 4 presents the collected information relevant to manufacture, import and export of DMFu.

The questionnaire proposed in Annex B was sent to industrial actors who had pre-registered DMFu. 4 answers were received (34 entities were contacted via the questionnaire) and Table 5 presents the collected information relevant to manufacture, import and export of DMFu.

MS	Year	Manufacture (tons)	Import (tons)	Export (tons)
DE	No data			
IT	2008	0	2363.565	1531.848
11	Jan. to Jun. 2009	0	935.156	755.769
CY	2008	0	0	0
01	2009	0	0	0
NL ⁽¹⁾	2009 (and probably also 2008)	0	0	0
BG	No data			
MT	No data			
SK	2008	0	0	0
ON	Jan. to Aug. 2009	0	0	0
SE	2007	0	Imported only as part of imported articles ⁽²⁾	0
FI	2009	0	0	0
IE	No data			
LU	No data			
UK	No data			
EE		0	DMFu imported as part of imported articles	0
LV	No data			
SI	No data			
RO	No data			
HU	Jan. to Aug. 2009	0	Unknown	0
DK	2008	0	0	0

Table 4: Overview of the information on manufacture, import and export of DMFu in the MS (obtained from the MSCAs)

GR	No data
PL	No data
FR	No data

⁽¹⁾ This MSCA indicated that 1.5 kg of DMFu was sold to pharmacists in order for them to prepare 'in-house' medicines. 100 packages were sold in 2007, 93 in 2008 and 33 during the period January-June 2009.

⁽²⁾ Possible applications were mentioned: furniture like sofa and chairs, riding caps/helmets, boots and shoes, toys.

Table 5: Overview of the information provided by the DMFu pre-registrants about quantities of DMFu which are manufactured, imported and exported

	Entity 1	Entity 2	Entity 3	Entity 4
Country	UK	-	-	UK
Activity	Importer of DMFu from China	Importer of DMFu	-	Producer of DMFu
Quantity	< 100 kg	-	-	21 kg
Applications	Preservative – Sells DMFu to textile industry	-	-	Laboratory chemical
Expected changes in volumes and applications in 2009?	No	-	-	No
Specific comment			Does not manufacture DMFu for inclusion in articles. The substance was manufactured in quantities < 1 ton per year for use as a pharmaceutical intermediate.	

'-' is for 'missing data'.

A manufacturer of DMFu from Switzerland was also contacted. This entity manufactured 2.5 tons of DMFu in 2008 for pharmaceutical use and exported 0.1 tons for research use in 2008. In 2009, these volumes are expected to increase of 50% for the pharmaceutical application and are not expected to change for the research application.

To sum up, the information obtained from the MSCAs and from the industry actors shows that:

- Volumes of manufactured DMFu seem to be very low in the Community (21 kg in the UK), even though this quantity might be under-estimated as probably not all manufacturers have answered the questionnaire.

- Volumes of imported DMFu seem also to be low. One DMFu importer indicated a volume of 100 kg per year. Each MSCA, who had the information, declared that DMFu was not imported except for Italy who specified that about 2400 tons of DMFu were imported in 2008 and about 950 tons during the 1st six months of 2009. No information could be obtained on the possible uses of the imported DMFu in this Member State.

- Volumes of exported DMFu seem to be, as for import and manufacture, quite low. No DMFu exporter replied to the questionnaire and each MSCA, who had the information, declared that DMFu was not exported except for Italy who specified that about 1500 tons of DMFu were exported in 2008 and about 750 tons during the 1st six months of 2009.

Concerning articles containing DMFu, several MSCAs declared that such products are imported in their country. No estimation of quantities is available. For this reason, information from RAPEX notifications was used. RAPEX is the EU rapid alert system for all dangerous consumer products, with the exception of food, pharmaceutical and medical devices. It allows for the rapid exchange of information between Member States via central contact

points and the Commission on measures taken to prevent or restrict the marketing or use of products posing a serious risk to the health and safety of consumers¹⁰.

RAPEX notifications show that imports of products containing DMFu in a concentration greater than 0.1 mg/kg take place in many different MS such as Germany, Spain, Hungary, France, Estonia, Italy, Greece, Finland, Sweden, Bulgaria and Poland. Consequently, the issue of DMFu in articles affects many MS. Table 6 presents the number of RAPEX notifications concerning DMFu in products. 155 notifications were received from October 2008 to February 2010. Moreover, it should be emphasised that one notification may concern more than one product (as several products may be contaminated in one range) and more than one model, making the number of products notified within RAPEX above 155.

Table 6: Rapid Alert System for Non-Food Products (RAPEX) notifications for DMFu in products (from October 2008 to February 2010)

Date	Number of notifications
February 2010	22
January 2010	12
December 2009	7
November 2009	4
October 2009	3
September 2009	13
August 2009	2
July 2009	2
June 2009	19
May 2009	7
April 2009	19
March 2009	23
February 2009	12
January 2009	4
December 2008	3
November 2008	1
October 2008	2
Total	155

(Data obtained from the results of the search tool of the Internet Site of the European Commission using 'DMF' as key word¹¹, accessed on March 11th 2010)

The country of origin of the product is specified in each notification. The following table presents the countries which were identified as country of origin of the products mentioned in the RAPEX notifications.

Table 7: Countries of origin which were identified for the products mentioned in the RAPEX notifications (from October 2008 to February 2010)

Country of origin	Number of notifications
China	About 115
Unknown	24
Italy	5
India	3
Vietnam	2
Portugal	1
Hong-Kong	1
Malaysia	1
Taiwan	1
Belgium	1
Germany	1
Morocco	1

¹⁰ http://ec.europa.eu/consumers/dyna/rapex/rapex_archives_en.cfm (Accessed on January 6th 2010)

¹¹ http://ec.europa.eu/consumers/dyna/rapex/rapex_archives_fr.cfm (Accessed on March 11th 2010)

This data shows that notifications related to DMFu are due, for the main part, to products imported from China, but not only: they may also come from some European countries and from some other Asian countries.

To conclude this section, information on manufacture, import and export of DMFu itself is very scarce. From what is available, it seems that these quantities are quite low. More relevant for this restriction proposal is the information about the quantities of products containing DMFu which are imported in the Community. However information on this was only obtained via the RAPEX notifications: many countries of the Community are affected by these products and the country of origin is China in the majority of the cases but some European countries are also mentioned as countries of origin.

Specific remarks

- Italy declares that DMFu is exported in quantities which are smaller than the ones that are imported. This implies that the substance is used in this MS. However, information on the uses of DMFu in Italy was not obtained.

- One industrial entity declares that it does import DMFu from China and that it sells it as a preservative to the textile industry. This is not an authorised transaction according to the article 2(1)(h) of the BPD as far as *"importation of a biocidal product into the customs territory of the Community shall be deemed to constitute placing on the market for the purposes of this Directive".*

B.2.2 Uses

As no CSR is available for DMFu at the time of this restriction proposal, there is no identified use for now. Information was obtained from consultation of various stakeholders and literature searches.

B.2.2.1 Types of products which contain DMFu

As indicated in Section A.2.1, DMFu can be found in various articles all over Europe. It is often used as an anti-mould agent and can be found either in the articles themselves or in sachets containing mouldproof substances.

During the process of industry consultation, not much information was retrieved about the uses of DMFu. One entity mentioned that it was used in the textile industry and another one specified that it was used for pharmaceutical use and as a laboratory chemical.

Such information on the possible uses of DMFu can be inferred from the RAPEX notifications. Table 8 presents the different types of articles that were dealt with in the DMFu notifications from October 2008 to February 2010.

Type of article	Number of notifications	Part of the article where DMFu was detected
'Clothing, textiles and fashion items': ** Shoes: ladies' shoes; ladies' sandals; boots; men's shoes; children's shoes and boots and babies' shoes	142	DMFu was detected in 'the sachets supplied with the shoes', in the 'lining' of the shoes and boots, in the 'insole' in the 'uppers' of the boots and in the 'heel' area. Sometimes, the exact part of the article, where DMFu is measured, is not specified, it is indicated as 'in the footwear'.
** Hats: children's hat ** Jeans	1 3	DMFu was detected 'in the sachets'. The specific part where DMFu was measured was not reported
'Furniture': recliner chairs; upholstery furniture like	7	DMFu was detected in: 'sachets which are inserted in the arms and/or seats, and/or foam

Table 8: Summary of the RAPEX notifications from October 2008 to February 2010, by type of product.

sofas, recliners and foot stools; armchairs, sofas and corner settees		of the furniture'; in the 'chemical preparation preserving leather from mould'.
'Toys': soft toys	1	The specific part where DMFu was measured was not reported
'Personal protective equipment': helmet for equestrian activities	1	DMFu was reported to be found in the 'accompanying sachet'.

These identified categories of articles are confirmed by analyses performed by the French Directorate for Competition Policy, Consumer Affairs and Fraud Control (DGCCRF) which quantified DMFu in footwear articles, seats, clothes and wooden toys. In addition, DGCCRF also quantified DMFu in curtains and in a necklace made of leather (results obtained via exchange of e-mails with DGCCRF).

The French Furniture Trade Association (FNAEM) confirmed these uses in stuff products (sofas, seats, chairs...) and in textile articles such as clothes and curtains but it also mentioned that DMFu could be found in cushions.

As indicated in Section A.2.1, clothes may also be a source of exposure to DMFu: the substance was measured in a work suit (Foti C. *et al.* (2009)) and in several pairs of jeans (Swerea IVF (2009)).

DMFu may also be present in pharmaceutical products used for the treatment against psoriasis: it is the active ingredient of Fumaderm® (Giménez-Arnau A. *et al.* (2009)). The pharmaceutical applications of DMFu are not taken into account in this restriction dossier as the proposal only affects articles.

B.2.2.2 Measured concentrations of DMFu in different products

This Section presents DMFu concentrations which were indicated in the RAPEX notifications and concentrations which were measured by the Laboratory of the DGCCRF which has analysed samples coming from different types of products from October 2008 to December 2009 (the method is described in Table 15). Articles analysed by DGCCRF mostly came from consumer complaints but also, to a lesser extent, from random sampling in stores.

 \rightarrow Footwear articles

Table 9: Summary of measures performed by DGCCRF in footwear articles from October 2008 to December 2009

Number of samples
5
9
9
4
4
6
16
3
2
5
3
2
1 (929 mg/kg)

139 samples have been analysed by DGCCRF: in 70 of them, DMFu was not detected.

Table 10 presents the concentrations of DMFu which were measured in the footwear articles mentioned in the RAPEX notifications from October 2008 to February 2010.

Table 10: Summary of the DMFu concentrations which were measured in the footwear articles mentioned in the RAPEX notifications from October 2008 to February 2010

Concentration of DMFu (in sachet or in article) in mg/kg	Number of notifications
[0.1; 2[30
[2; 10[17
[10; 20[4
[20; 50[10
[50; 100[6
[100; 200[9
[200; 300[4
[300; 400[4
[400; 500[1
[500; 600[1
[600; 700[0
[700; 800[2
[800; 900]	1
[900; 1000[1
Above 1000	4 (1700; 2687; 2749 and
	5409 mg/kg)
Not measured	61

(The number of measurements is higher than the number of notifications as, in some cases, several measurements were performed for one notification)

Both data from RAPEX and from DGCCRF show that the concentration is very variable in the footwear articles: it is comprised between 0.1 and 2749 mg/kg (the latter one being measured in the heel area of lady's moccasin shoe). The concentration of 5409 mg/kg was measured in an accompanying sachet.

\rightarrow Furniture articles

30 samples were analysed by DGCCRF: in 28 of them, DMFu was not detected, in one textile sample concentration was 0.5 mg/kg and in one foam sample, the concentration was comprised between 0.02 and 0.1 mg/kg.

In the seven RAPEX notifications, DMFu concentrations were not reported.

\rightarrow Toys

4 samples of soft toys were tested by DGCCRF and DMFu was not quantified. 2 mg/kg of DMFu were measured in a soft toy in a RAPEX notification.

DGCCRF also analysed 4 samples of toys made of wood and the following concentrations of DMFu were measured: 696, 1016, 1055 and 1500 mg/kg.

These results show that DMFu may be present in different types of toys and that levels were very high in toys made of wood.

\rightarrow Personal protective equipment

In the RAPEX notification concerning a helmet intended for equestrian activities, a level of 80% (800 000 mg/kg) was reported in the accompanying sachet.

One sample of helmet for motorbike was analysed by DGCCRF and DMFu was not detected.

\rightarrow Clothes

Seven samples (fleece, coats, jackets and socks) were analysed by DGCCRF and DMFu was not detected.

Three samples of underwear (two of them were bras) were also analysed by DGCCRF and measured DMFu concentration was comprised between 0.02 and 0.1 mg/kg. In RAPEX notifications:

- one children's hat was reported to have a DMFu concentration of 1.7 mg/kg.

- three notifications dealt with jeans with the following levels of DMFu: 0.2; 0.3 and 0.5 mg/kg.

\rightarrow Others

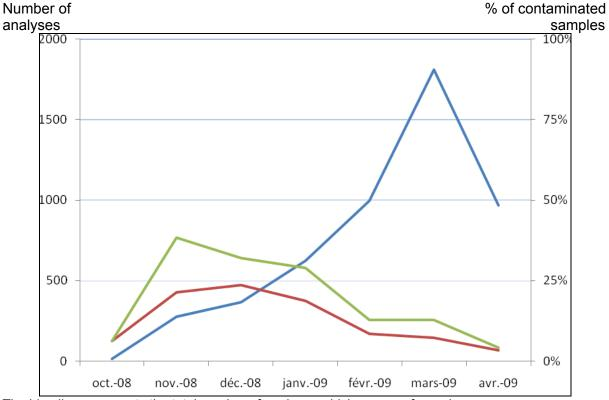
DMFu was quantified in one sample of a leather necklace at a concentration of 1.6 mg/kg. DMFu was quantified in one sample of a curtain at a concentration of 0.15 mg/kg. 2 samples of luggage, one sample of baby seat and 3 samples of cushions were analysed but DMFu was not detected.

Data from the French Leather Technology Centre

Graph 1 was obtained from the Leather Technology Centre (CTC) and it summarises the concentrations of DMFu which were measured by this Centre in samples of leather, shoes and clothes. The information which is summarised in this graph does not aim at representing the status of the contamination of the market. It presents the results of the analyses which were carried out by CTC on the samples which were sent to this Centre.

Graph 1 stops in April 2009 as results were not available after this time. The method that was used to measure DMFu concentration is currently under discussion for standardisation (for more information, see Section E.2.1.2.2).

Graph 1: Concentration of DMFu in different samples (leather, shoes and, clothes) measured by the CTC



The blue line represents the total number of analyses which were performed. The red line represents the percentage of samples containing more than 1 mg/kg of DMFu. The green line represents the percentage of samples which do not comply with the EU Decision 2009/251/EC, i.e. which contain more than 0.1 mg/kg of DMFu.

This Graph shows that the part of analysed samples containing DMFu in concentration greater than 0.1 mg/kg has been decreasing from December 2008 to April 2009. According to CTC, the first analyses were performed in 2008 on products which were highly suspected of containing DMFu, whereas in 2009, analyses were more systematic (industry actors would send their products for control before placing on the market).

The above mentioned information shows that DMFu is present in a huge variety of articles and in a large range of concentrations: from 0.1 to 2749 mg/kg.

B.2.2.3 Stability of DMFu in articles

DMFu is reported to be resistant to washes as it was still measured in cloths even though they had been repeatedly washed (Foti C. *et al.* (2009)). This relative stability is confirmed by a laboratory who declared that 50 to 100% of the concentration of DMFu could still be detected 4 to 5 months after the first analysis of the product (see Section G.5.1 for more details).

Even if data mentionned in the previous paragraph suggests a relative stability of the substance, a laboratory reported that DMFu could evaporate through plastic bags. This laboratory indicated that cross contamination was possible: contact during a long period of time (e.g. months) may result in the contamination of articles with DMFu which was present in other articles (see Section G.5.1).

This possible cross-contamination of products was confirmed by a recent study conducted by the French Agency for Occupational and Health safety, AFSSET (AFSSET (2009); AFSSET (2010)). The Agency was solicited to assess the potential residual DMFu contamination in households of people who had previously been exposed to the substance and who were complaining about remaining symptoms even after disposal of the initial source of DMFu. The selected households were the ones for which DMFu contamination was the most likely (purchase of an article which was supposed to be contaminated, acute symptoms, remaining symptoms). DMFu was quantified in 16 samples corresponding to 6 households (14 households were investigated and 74 samples were taken). Samples came from materials which had been either in direct contact with the article identified as the source of contamination or in its vicinity. Measured concentrations were comprised between 0.1 and 44.2 mg/kg for materials in direct contact and between 0.2 and 1.4 mg/kg for materials not in direct contact. The working-group involved in this study concluded that sofas which possibly contained DMFu and which had been removed from the households could be the source of residual contamination of the other materials. However, the working-group also specified that other possibilities such as a contamination of these materials before their introduction in the household should not be neglected and that mechanisms which can explain this residual contamination are presently unknown. Finally, according to this workinggroup, the nature of the fibres of a textile article could influence the potential of retention of the substance.

B.2.3 Uses advised against by the registrants

No CSR is available at the time of this restriction proposal. Consequently, it is not possible to document the uses advised against by the registrants.

B.2.4 Description of targeting

Considering the toxicological profile of DMFu, no environmental hazard was identified and the assessment is targeted to human health risks.

The type of articles is not targeted in this restriction proposal: all articles are taken into account if DMFu concentration is above 0.1 mg/kg.

B.3 Classification and labelling

B.3.1 Classification and labelling in Annex VI of Regulation (EC) No 1272/2008 (CLP Regulation)

This substance is not listed in Annex VI of CLP Regulation

Classification	Not included in Annex VI				
Class of danger	None				
R phrases	None				
S phrases	None				

B.3.2 Classification and labelling in classification and labelling inventory/Industry's self classification(s) and labelling

Three different Material Safety Data Sheets (MSDS) were obtained for DMFu. They are presented in Annexes C, D and E.

The first MSDS was downloaded from http://msds.chem.ox.ac.uk/DI/dimethyl_fumarate.html. The two other ones were sent by Hangzhou Dayangchem Co, Ltd (DMFu importer) and by Sigma-Aldrich (DMFu manufacturer). Table 11 presents the proposed classifications in these MSDS.

	Safety Officer in Physical Chemistry at Oxford University	Hangzhou Dayangchem Co., Ltd	Sigma-Aldrich
Classif.	Xn R21/38/41/43	Xn R21/36/37/38	Xn R21/38/41
Indication of danger	Xn Harmful	Xn Harmful	Xn Harmful
R phrases	R21: Harmful in contact with skin R38: Irritating to skin R41: Risk of serious damage to eyes R43: May cause sensitisation by skin contact	R21: Harmful in contact with skin R36: Irritating to eyes R37: Irritating to respiratory system R38: Irritating to skin	R21: Harmful in contact with skin R38: Irritating to skin R41: Risk of serious damage to eyes
S phrases	S26 :In case of contact with eyes, rinse immediately with plenty water and seek medical advice S36 : Wear suitable protective clothing S37 : Wear suitable gloves S39: Wear eye/face protection	S36 : Wear suitable protective clothing S37 : Wear suitable gloves S39: Wear eye/face protection	S26 :In case of contact with eyes, rinse immediately with plenty water and seek medical advice S36 : Wear suitable protective clothing S37 : Wear suitable gloves S39: Wear eye/face protection

Table 11: Proposed classification of DMFu in three MSDS

Table 12 presents the translation of the previous information according to classification under CLP regulation.

Table 12: Proposal of classification under CLP regulation according to information provideed in three MSDS

	Safety Officer in Physical Chemistry at Oxford University	Hangzhou Dayangchem Co., Ltd	Sigma-Aldrich		
	Acute Tox. 4	Acute Tox. 4	Acute Tox. 4		
Classif.	Skin Irrit.2	Skin Irrit.2	Skin Irrit.2		
Classii.	Eye Dam.1	Eye Irrit.2	Eye Dam.1		
	Skin Sen.1	STOT ^(a) Single 3			
	H312: Harmful in contact	H312: Harmful in contact	H312: Harmful in contact		
	with skin	with skin	with skin		
Hererd	H315: Causes skin irritation	H315: Causes skin irritation	H315: Causes skin		
Hazard	H318: Causes serious eye	H319: Causes serious eye	irritation		
Statement	damage	irritation	H318: Causes serious		
	H317: May cause an	H335: May cause	eye damage		
	allergic skin reaction	respiratory irritation			

^(a) STOT: Specific Target Organ Toxicity

B.4 Environmental fate properties

B.4.1 Degradation

Not relevant for this proposal. No data related to environmental hazard was identified.

Due to the uncertainty of the QSAR model validity and the relevance of human hazard assessment, it is not considered relevant to use estimated data.

Data on ready biodegradability was submitted in the MSDS proposed in Annex E. However, due to the lack of information and references, this data was not used in the dossier.

Databases in which searches were performed:

http://www.sciencedirect.com/

http://www.springerlink.com/home/main.mpx

http://www.ncbi.nlm.nih.gov/pubmed/

(Key words: dimethylfumarate, ecotoxicology, fate, environment, biodegradation, bioaccumulation)

B.4.2 Environmental distribution

Not relevant for this proposal. No data related to environmental hazard was identified. Due to the uncertainty of the QSAR model validity and the relevance of human hazard assessment, it is not considered relevant to use estimated data.

Databases in which searches were performed:

http://www.sciencedirect.com/

http://www.springerlink.com/home/main.mpx

http://www.ncbi.nlm.nih.gov/pubmed/

(Key words: dimethylfumarate, ecotoxicology, fate, environment, biodegradation, bioaccumulation)

B.4.3 Bioaccumulation

Not relevant for this proposal. No experimental data related to environmental hazard was identified. However, according to estimated data (Log Kow < 3), DMFu should not be bioaccumulable.

Databases in which searches were performed:

http://www.sciencedirect.com/

http://www.springerlink.com/home/main.mpx

http://www.ncbi.nlm.nih.gov/pubmed/

(key words: dimethylfumarate, ecotoxicology, fate, environment, biodegradation, bioaccumulation)

B.4.4 Secondary poisoning

Not relevant for this proposal. No data related to environmental hazard was identified, excepted for indoor air as mentioned in section B.2.2.3.

Databases in which searches were performed:

http://www.sciencedirect.com/

http://www.springerlink.com/home/main.mpx

http://www.ncbi.nlm.nih.gov/pubmed/

(key words: dimethylfumarate, ecotoxicology, fate, environment, biodegradation, bioaccumulation)

B.5 Human health hazard assessment

B.5.1 Toxicokinetics

In the small intestine, DMFu is hydrolysed at alkaline pH to its main metabolite monomethylfumarate (MMF) by esterase (first transformation) (Litjens N.H. *et al.* (2004); Mrowietz U. *et al.* (2007); Schmidt T.J. *et al.* (2007)). DMFu is rapidly metabolised at its absorption site. In addition, after oral intake of DMFu, it undergoes a first-pass metabolism. Consequently, it is undetectable in blood but the MMF is measurable rapidly after administration. The serum half-life of MMF is 120 minutes (Rostami-Yazdi M. and Mrowietz U. (2008)). Therefore, this is not yet clear whether DMFu itself represents the active compound *in vivo* because only its hydrolysis product can be detected in the plasma of healthy humans after oral intake; contrary to dermal effects where DMFu is clearly identified as the cause of effects (Litjens N.H. *et al.* (2004); Rostami-Yazdi M. *et al.* (2009); Rostami-Yazdi M. and Mrowietz U. (2008)). DMFu seems to act as a prodrug of its main metabolite for systemic therapy against psoriasis (Rostami-Yazdi M. and Mrowietz U. (2008)). There is no metabolism of fumaric acid esters through cytochrome P450-dependent pathways (Rostami-Yazdi M. and Mrowietz U. (2008)).

DMFu is widely distributed in the organism and well absorbed in the tissues.

DMFu passes through the cellular membranes because of its lipophilic properties (Log Kow = 0.74) (Werdenberg D. *et al.* (2003)). It is more lipophilic than MMF and the absorption of DMFu into cells occurs faster and in larger quantities than MMF (Rostami-Yazdi M. and Mrowietz U. (2008)).

Inside the cells, DMFu reacts with nucleophilic groups, sulfhydryl groups of proteins or peptides and especially with the glutathione (GSH) (Frycak P. *et al.* (2005); Schmidt T.J. *et al.* (2007)). A glutathione conjugate and adducts to peptides and proteins are formed. Thus, this leads to intracellular glutathione depletion (Nelson K.C. *et al.* (1999)). GSH conjugates react to become corresponding mercapturic acids and are excreted in urine.

In vitro, DMFu quickly and completely reacts with glutathione at physiological pH leading to the formation of S-(1, 2-dimethoxycarbonylethyl) glutathione (GS-DMS). MMF reacts *in vitro* with GSH to form a mixture of S-(1-carboxy-2-methoxycarbonylethyl) glutathione and S-(2-carboxy-1-methoxycarbonylethyl) glutathione (Rostami-Yazdi M. *et al.* (2009)).

B.5.2 Acute toxicity

B.5.2.1 Acute toxicity: oral

DMFu oral LD₅₀ is 2240 mg/kg in rat (Smyth H.F. *et al.* (1969); MSDS from Safety Officer in Physical Chemistry at Oxford University, from Hangzhou Dayangchem Co., Ltd and from Sigma-Aldrich). Necrotic lesions of the stomach, kidney effects and polyuria are observed (Smyth H.F. *et al.* (1969); MSDS from Safety Officer in Physical Chemistry at Oxford University and from Hangzhou Dayangchem Co., Ltd).

B.5.2.2 Acute toxicity: inhalation

No data related to acute toxicity of DMFu via inhalation was found.

B.5.2.3 Acute toxicity: dermal

The dermal LD₅₀ of DMFu is 1250 mg/kg in rabbit (Smyth H.F. *et al.* (1969) and MSDS from Sigma-Aldrich).

B.5.2.4 Acute toxicity: other routes

No data related to acute toxicity of DMFu via other routes was found.

B.5.2.5 Summary and discussion of acute toxicity

DMFu has a low acute toxicity by oral route but it is harmful via skin contact.

B.5.3 Irritation

B.5.3.1 Skin irritation

DMFu was moderately irritant for rabbit's skin in a Draize test (Datec et Lavoisier, 2010).

On guinea-pigs' skin, a solution of 10% of DMFu in butyl adipate induced a severe irritation. However, when the same dose was tested in ethylic alcohol, irritation was less important (CCTV (2009)).

Moreover, in de Haan P. *et al.* (1994), DMFu was tested in ethylic alcohol at doses of 5, 10, 20 mM on guinea pig's skin. The highest dose (0.3%) showed irritation (erythema). Monoethylfumarate (50, 100, 200 mM) and fumaric acid (100, 200, 400 mM) did not induce irritation. In the same study, a solution of 0.2% of DMFu (in ethylic alcohol 70%) appeared to be irritant when applied to the ear of guinea pigs since it induced a 24.3% increase in earlobe thickness (= NICU test, non-immunological contact urticaria test).

In addition, maleic acid dimethylester was found to cause only slight erythema and oedema on rabbit's skin, one hour after the removal of the patch (Heimann K.G. *et al.* (1991)).

B.5.3.2 Eye irritation

DMFu is very irritant for eyes in a Draize test in rabbit (Datec et Lavoisier, 2010).

B.5.3.3 Respiratory tract irritation

No data related to respiratory tract irritation by DMFu was found.

B.5.3.4 Summary and discussion of irritation

DMFu is moderately irritant for rabbit's skin and very irritant for rabbit's eyes, in Draize tests.

B.5.4 Corrosivity

No data related to corrosivity of DMFu was found.

B.5.5 Sensitisation

B.5.5.1 Skin sensitisation

In a Kligman test (GPMT, Guinea Pig Maximization Test), 10 guinea pigs were exposed to DMFu (20 mM corresponding to 0.3% in 70% ethanol). DMFu was shown to be a moderate sensitiser since 3 out of 9 animals (1 animal died) presented hypersensitivity reactions after 24, 48 and 72h (de Haan P. *et al.* (1994)). A cross-reaction was observed with monoethylfumarate in all animals sensitised with DMFu. However, the reverse was not true. Hansson C. and Thorneby-Andersson K. (2003) also observed a cross-sensitisation with the esters of maleic acid. Maleic acid dimethylester had a sensitising potential when tested on the skin of guinea-pigs (15 animals) according to GPMT protocol. A concentration of 1% of maleic acid dimethylester in physiological saline solution (NaCI 0.9%) was used for the intradermal and dermal induction as well as for the dermal challenge (Heimann K.G. *et al.* (1991)).

B.5.5.2 Respiratory system sensitisation

No definitive data related to sensitisation of the respiratory system by DMFu was found. However, some effects, observed in human cases, could be linked with sensitisation or/and irritation effects of the respiratory tract. In the publication of Mercader P. *et al.* (2009), the woman showed dermal and respiratory symptoms (wheezing and shortness of breath). As she refused to be tested; the relation between these symptoms and exposure to DMFu was not confirmed. Other authors, Susitaival P. *et al.* (2009), reported that many patients who developed a dermatitis linked to an exposure to DMFu also complained of worsening of preexisting asthma, wheezing and sneezing especially when sitting on or being around the chair or sofa. Some patients also described symptoms of airborne allergen exposure (Lammintausta K. *et al.* (2009)).

B.5.5.3 Summary and discussion of sensitisation

DMFu can be considered as a skin sensitiser based on the available experimental assays. The sensitising effects could occur by skin contact with the substance but also via other routes of exposure and possibly by inhalation because of the possible systemic transfer of the substance (ECHA (2008)).

B.5.6 Repeated dose toxicity

B.5.6.1 Repeated dose toxicity - Animal data

No experimental data related to repeated dose toxicity was publicly available.

However, a dermal 28-day study in rat, testing the homologue maleic acid dimethylester was identified (Heimann K.G. *et al.* (1991)). This study followed the OECD guideline 410. Five animals per sex were exposed to 0, 60, 170 and 500 mg/kg bw/d (5 days/week). The application area was 10% of the body surface and was occlusive. Local effects were reported (erythema, oedema, necrosis). In correlation with the macroscopic findings, some rats in the middle-dose group showed minimal to slight dermatitis, acanthosis and hyperkeratosis. Moderate dermatitis and moderate to marked necrosis were detected in all rats in the high-dose group. Concerning systemic effects, leucocytosis with a slight increase of neutrophilic granulocytes and a decrease of lymphocytes in the high-dose group were observed. At the same dose, a depletion of oxidized hepatic glutathione and a corresponding decrease in the total hepatic glutathione level were also noted.

B.5.6.2 Repeated dose toxicity - Human data

B.5.6.2.1 Oral route

(Brewer L. and Rogers S. (2007); Harries M.J. *et al.* (2005); Hoefnagel J.J. *et al.* (2003); Kappos L. *et al.* (2008); Kolbach D.N. and Nieboer C. (1992); Mrowietz U. *et al.* (1998); Mrowietz U. and Asadullah K. (2005); Nieboer C. *et al.* (1989); Roll A. *et al.* (2007); Schimrigk S. *et al.* (2006))

Several cases and studies report effects related to oral DMFu administration. Indeed, adverse effects are observed in patients treated with DMFu against psoriasis. They induce the stop of the treatment in 10 to 25% of patients.

The most frequent effects are gastrointestinal complaints (epigastralgia, vomiting, nausea and diarrhea) due to irritant effects of DMFu. Flush face, especially at the beginning of the treatment, with sometimes headache, fatigue and feeling of warmth, are reported by one third of the patients.

A decrease of circulating lymphocytes (lymphopenia) is observed in almost all patients and in 10% of the cases, it is more than 50% of decrease (especially LT CD8⁺). This effect is reversible after the end of the treatment.

These types of effects (gastrointestinal disturbance, dermal flushing and lymphopenia) are also noted in several patients treated with fumaric acid esters against endogenous non-infectious uveitis (Heinz C. and Heiligenhaus A. (2007)) or cutaneous sarcoidosis (Nowack U. *et al.* (2002)).

A transient hypereosinophilia, which is presented in 50% of patients, often appears between the 4th and the 8th week of treatment. It regresses when the administration is continued. Neither systemic effects nor eruption are reported and it is reversible after the end of the administration.

Some studies report an elevation of liver enzymes which is reversible, or kidney effects especially tubular damages when DMFu is administrated at high doses.

B.5.6.2.2 Dermal route

A Finnish study published 5 cases of contact dermatitis (3 women and 2 men) linked to DMFu used to protect sofa/chair against mould (Rantanen T. (2008)). The symptoms were reversible after the end of the exposure and a curative treatment. Patch tests were performed with DMFu in aqueous solutions at doses of 0.01, 0.001, 0.0001 and 0.00001%. Strong positive patch test reactions to DMFu were reported, down to 0.0001%

(corresponding to 1 mg/kg). Therefore, very low concentrations can induce allergic reactions. Fifteen control persons were tested with the same series of DMFu. Two out of 15 people showed weak erythema at 0.01% of DMFu.

According to the authors, occlusion (with the sofa), heat and sweating could promote the absorption of the substance and thus the observed reaction.

The study of Mercader P. *et al.* (2009) reported the same order of magnitude of "threshold" for dermal effect, with a positive reaction to DMFu 0.001% in water, in a 45-year-old man. An extensive dermatitis appeared 15 days after he had bought armchairs in China. The patchtest with the lower dose of 0.0001% did not produce effects. Five control patients were negative with both dilutions.

Two other recent publications (2009) confirmed the value of 0.0001% (1 mg/kg) as being the LOAEL for sensitising/irritating effects.

In the Lammintausta K. *et al.* (2009) article, 42 patients (Finnish and English) were affected by furniture-related dermatitis. The authors determined that the cause of dermatitis in patients with furniture-related dermatitis was sensitisation to DMFu.

First, 14 Finnish patients with suspected chair dermatitis (dermatitis had appeared 2 weeks to 5 months after the purchase of the chair) were patch tested with the standardised series, with (meth)acrylates and with the chair textile material. Positive reactions to (meth)acrylates were observed in 5 patients and all showed reactions to patch tests of the chair textile (9 "++" and 5 "+"). None of the 20 control subjects showed reactivity to the chair textiles.

Textile material from a chair, which was suspected of being the cause of dermatitis in a patient, was extracted in acetone (called "chair extract"). Strips were prepared by applying the "chair extract" on to a sheet of thin-layer material with silica gel bound to a plastic carrier. Elution was done with a mobile phase of chloroform and acetonitrile (86/14 v/v). After evaporation of the solvents, the strips were used for patch testing. Three to ten months after the previous patch tests, seven of the 14 patients were tested with the chair extract and with the strips. Positive patch test reactions to the "chair extract" were observed in the 7 patients (4 "++" and 3 "+"). Tests with the strips were positive in 5 patients (2 "++" and 3 "+") and the reaction was observed in the same area of the strip. GC-MS analysis of the positive strip spot revealed the presence of nine substances, among which was DMFu. Patch tests preparations from the substances found in the GC-MS analysis of the positive spot of the strip were prepared (DMFu was diluted in petrolatum) and tested in 9 of the previous 14 Finnish patients and in 28 British patients with confirmed or suspected furniture-related dermatitis:

- DMFu 0.1% w/w induced positive reactions in the 23 tested patients (7 "+++", 14 "++" and 2 "+")
- DMFu 0.01% w/w induced positive reactions in 32 tested patients (2 "+++", 19 "++" and 11 "+"). Two reactions were doubtful. The three patients who had negative reactions at this concentration positively reacted at the concentration of 0.1%.
- DMFu 0.001% w/w induced positive reactions in 14 of the 37 tested patients (9 "++" and 2 "+").
- DMFu 0.0001% w/w induced positive reactions in 2 of the 37 tested patients (2 "+").
- No positive reaction was observed with DMFu 0.00001% w/w.
- Patch tests with the other chemicals analysed in the positive strip spots were negative, except for one patient who had positive reaction to 0.001% DMFu and to 1.0% tributyl phosphate.

The authors conclude that DMFu is the apparent sensitiser in the furniture materials.

One patient had patch test reactions to ethyl acrylate, 2-hydroxyethylmethacrylate, triethylene glycol dimethacrylate and methylmethacrylate, even though he did not seem to have any history of corresponding exposure. As none of these chemicals was detected in the textile extract, cross-reactivity may be the most evident explanation according to the authors. They insist on the fact that sources of cross-reacting chemicals may sometimes represent sources of primary sensitisation and that **the appearance of cross-reactions and the**

possibility of primary sensitisation from different sources need to be further investigated.

Giménez-Arnau A. *et al.* **(2009) also concluded that DMFu in shoes was responsible for severe contact dermatitis**. For at least 10 among 17 patients, an immediate shoe contact reaction occurred after wearing the shoes for the first time. The lesions were observed on the feet and/or the legs. Eights adults showed acute irritant contact dermatitis with an immediate itchy erythema developing vesicles and bulla, followed by skin desquamation. The two children presented contact urticaria/angioedema appearing after the first exposure. These symptoms healed without skin sequelae. Vesicular eczematous reaction of the feet and toes were reported in 7 adults developing allergic dermatitis without a previous irritant episode.

Patch tests with the following chemical substances in petrolatum were carried out: DMFu, diethylfumarate, diethylmaleate, dimethylmaleate, methylacrylate, ethylacrylate and methylmethacrylate. The fifteen adult patients who suffered from a shoe contact dermatitis developed a delayed sensitisation demonstrated by a positive patch test to DMFu. Concerning the two children, patch tests results were negative, supporting the diagnosis of non-immunological contact urticaria. Ten of the eleven DMFu sensitised patients showed a positive reaction to patch tests performed at different concentrations of acid fumaric isomers and esters.

- DMFu 0.1% w/w induced positive reactions in the 13 tested patients (11 "+++" and 2 "++"). The two adult patients not tested at 0.1% developed a positive reaction at 0.01%).
- DMFu 0.01% w/w induced positive reactions in 13 of the 15 adult patients (12 "+++" and 1 "+").
- DMFu 0.001% w/w induced positive reactions in 5 of the 11 patients (5 "+++").
- None of the eleven patients tested at 0.0001% developed a positive reaction.
- Patch tests results were negative for the 30 adult healthy controls.

DMFu was measured in all the seven shoes which were directly involved in the skin contact reactions and concentrations were comprised between 3 and 95 mg/kg.

As in Lammintausta K. *et al.* (2009), cross-reactivity with other fumaric acid esters (diethyl fumarate and diethyl maleate) and acrylates was mentioned.

The article of Susitaival P. *et al.* (2009) deals with patients presenting furniture-related dermatitis in Finland and in the UK. It reports that symptoms started within 3 weeks to 9 months after the purchase of a new chair, sofa, or suite and that most patients recovered after removal of the furniture. The dermatitis affected the trunk, limbs, buttocks and even the face. Many cases are suggestive of an acute irritant reaction or toxic erythema, rather than an acute allergic contact dermatitis. Four cases were patch tested with 0.1%, 0.01% and 0.001% of DMFu. All patients positively reacted at the lowest concentration of 0.001% of DMFu. Moreover, the publication reported that many patients who developed a dermatitis linked to an exposure to DMFu also complained of worsening of pre-existing asthma, wheezing and sneezing especially when on or around the chair or sofa.

de Haan P. *et al.* (1994) concluded that DMFu was the most toxic derivative among the tested fumaric acid derivatives (the most lipid-soluble) and that it induced contact-urticarial reactions, itching skin reaction, in all 3 volunteers at the highest tested dose of 2 mM in alcohol 70% (corresponding to 0.03%). After 10 days, one patient showed a bullous reaction at the site of DMFu application. He was re-tested with open application of the same concentration of DMFu and showed a vesicular reaction within 48h. Finally, **the authors consider DMFu as a moderate sensitiser**.

Vigan M. *et al.* (2009) report the case of a hospitalization of a 34 year-old woman with an inflammatory dermatitis of a foot. A first itching erythema was mentioned, occurring after the purchase of shoes, especially due to the contact with the antifungal sachet. The symptoms were healed with treatment associating corticoid, antibiotic and antifungal. A standard European Contact Dermatitis Research Group (ECDRG) and the sachet that she had found

in her shoe were tested. The sachet induced a "++" positive reaction. DMFu was identified in the same kind of sachets, thus, the patient was tested with 0.1% of DMFu in petrolatum among other chemical substances (diethylfumarate, dimethylmaleate, diethylmaleate, acrylates). Patch tests were "++" positive for DMFu and its homologues and negative for the acrylates. These results are interpreted by the authors as an expression of crosssensitisation. The authors concluded that it was a case of sub-acute contact allergy to **DMFu contained in a sachet present in a boot**. According to them, the first rash can be interpreted as the result of sensitisation to DMFu during the wearing of the boot, 10 days prior to the symptoms. The second rash appeared within 4 hours during the second contact and was due to the same compound, as confirmed by the positive reaction to DMFu.

One case of severe eczematous dermatitis to DMFu contained in clothing was reported in a 40 year-old non atopic man working in metal industry (Foti C. et al. (2009)). The symptoms, affecting thighs, buttocks, scrotum and inguinal folds began 3 weeks after he started wearing a new pair of trousers worn at work and furnished by his employer. A patch-test of DMFu 0.01% in petrolatum gave positive reaction. Five healthy volunteers tested with the same dose gave negative results.

A study with topical application of monoethylfumaric acid ester (MEFAE) was conducted (Nieboer C. et al. (1989)). Six patients (3 women and 3 men) were treated with 3% MEFAE-Na in white petrolatum against psoriasis. At the same time, 12 healthy subjects tested the skin toxicity of MEFAE (0.3, 1, 3%). Itching and burning maculopapular eruption were noted in all patients with psoriasis and in 10 of 12 volunteers at the 3 tested concentrations.

Other articles reported some cases of contact dermatitis but without performing patch tests, thus, the concentration inducing such effect was unknown.

Several cases of contact dermatitis linked to exposure to furniture/leather in the UK were reported (Darne S. and Horne H.L. (2008); Williams J.D. et al. (2008)). In the first publication, twenty patients presented dermatitis affecting the trunk, limbs, buttocks and face and all had purchased new leather furniture 3 weeks to 9 months prior to the onset of the rash. They laid on the sofa to watch television and the rash was limited to areas in contact with the furniture. In the second article, two women developed symptoms 4 days and 1 week after the delivery of a new leather suite. One of them had a history of chronic psoriasis.

However, the link between dermal effects and exposure to DMFu was not confirmed in both publications, DMFu was not quoted anywhere.

A synthesis of these previously mentioned publications' results is presented in Table 13.

Table 13: Syn dermal route	thesis of di	ifferent	NOAEL/LOAE	L from	available	studies	for	DMFu	and	for
	Number									

Reference	Number of patients	Product	NOAEL	LOAEL
de Haan P. <i>et</i> <i>al.</i> (1994)	3	~ 300 mg/L in alcohol 70%	-	~ 300 mg/kg = 0.03% (3/3)
Rantanen T. (2008)	5	0.1 to 100 mg/L in water (Merck)	0.1 mg/kg = 0.00001% (0/5)	1 mg/kg = 0.0001% (1/5)
Mercader P. <i>et</i> <i>al.</i> (2009)	2	1 and 10 mg/L in water (Acros)	1 mg/kg = 0.0001% (0/1)	10 mg/kg = 0.001% (1/1)

Giménez- Arnau A. <i>et al.</i> (2009)	15	0.1 to 1000 mg/kg in petrolatum (Sigma Aldrich or Acros)	1 mg/kg = 0.0001% (0/11)	10 mg/kg = 0.001% (5/11)
Lammintausta K. <i>et al.</i> (2009)	37	0.1 to1000 mg/kg in petrolatum (Sigma Aldrich)	0.1 mg/kg = 0.00001% (0/37)	1 mg/kg = 0.0001% (3/37)
Susitaival P. <i>et</i> <i>al.</i> (2009)	4	-	-	10 mg/kg = 0.001% (4/4)
Vigan M. <i>et al.</i> (2009)	1	0.1% in petrolatum (supplied by M.Bruze)	-	0.1% (1/1)
Foti C. <i>et al.</i> (2009)	1	0.01% in petrolatum	-	0.01%

Several homologues of DMFu are reported to induce similar dermal effects and, as mentioned previously, some cross-reactivity could be observed between DMFu and its homologues (CCTV (2009)):

- Diethylfumarate appeared to be irritant in a chemistry student and in 7 volunteers. A sensitising potential was also possible.
- Dermal eruptions were observed with monoethylfumarate during a test with a drug against psoriasis.
- Dimethylmaleate induced a dermal irritation in rabbit and rat and was considered as a sensitiser. Moreover, a cross-sensitisation was confirmed between fumarate and maleate.
- Diethylmaleate generated dermatitis, in a woman working in a laboratory, firstly affecting her hands. During a second exposure, the dermatitis extended to her forearms and her face with nausea and fever.
- An irritant or sensitising effect was reported with dibutylmaleate.
- An allergic reaction was confirmed with diethylglycol maleate in 6 people and with dioctylmaleate contained in a moisturizing cream, in a woman.
- As previously mentioned, maleic acid dimethylester had sensitising potential (Heimann K.G. *et al.* (1991)).

B.5.6.2.3 Respiratory route

No data on respiratory route is available. However, as DMFu is a VOC, exposure via inhalation may be expected. Moreover, some effects on the respiratory tract were observed (see respiratory sensitisation in Section B.5.5.2) possibly due to this route of exposure.

B.5.7 Mutagenicity

In CCTV (2009), the results on bacterial test are reported to be negative. No other data related to mutagenicity of DMFu is publicly available. If data becomes available, this restriction dossier will be amended based on the new data.

One DMFu homologue, maleic acid dimethylester, was tested in Salmonella strains (TA 98, TA 100, TA 1535, TA 1537 and TA 1538) with and without metabolic activation (Heimann K.G. *et al.* (1991)). The results were negative until 5000 μ g/plate which appeared to be slightly cytotoxic in a preliminary screening test. In mice, 1000 mg maleic acid dimethylester/ kg bw by gavage, no induction of micronuclei was observed. The ratio polychromatic on monochromatic erythrocytes was changed indicating a toxicity on bone marrow(Heimann K.G. *et al.* (1991)).

Likewise, results of Ames test for another homologue, diethylfumarate, showed toxicity at a concentration of 300 μ g/plate without metabolic activation, and 5000 μ g/plate with metabolic activation. No mutation was induced. Structural aberrations and polyploïdy were observed without metabolic activation but not with S9 mix after continuous (0.013 and 0.007 mg/mL) or short-term treatment (0.008 mg/mL)¹².

B.5.8 Carcinogenicity

No data related to carcinogenicity of DMFu is available.

In case data becomes available, this restriction dossier will be amended based on this new information.

B.5.9 Toxicity for reproduction

No data related to toxicity for reproduction of DMFu is publicly available.

In case data becomes available, this restriction dossier will be amended based on this new information.

Data on toxicity for reproduction is available on the NIHS website¹³ for diethylfumarate. No effect was observed on reproductive ability, organ weights and histopathological appearance of the reproductive organs, delivery and maternal behaviour of dams, viability, clinical signs, bodyweight change and autopsy findings for offspring. The NOEL for reproductive and developmental performances was considered to be 100 mg/kg/day.

B.5.10 Other effects

DMFu induces several effects, toxic and therapeutic, which could be explained by several mechanisms. Although they are not well known, different mechanisms of toxicity of DMFu may be identified:

- DMFu induces lymphopenia, especially affecting lymphocytes T, maybe involved in therapeutic action against psoriasis (Harries M.J. *et al.* (2005); Kappos L. *et al.* (2008); Roll A. *et al.* (2007))
- Inhibition of keratinocytes proliferation is maybe also involved in medical effect (Ockenfels H.M. *et al.* (1998))
- Immunomodulation from allergic response Th1 to allergic response Th2 could partially explain the therapeutic action of DMFu (Ockenfels H.M. *et al.* (1998))
- DMFu inhibits adhesive cells expression: CAM (cell adhesion molecules) (Rubant S.A. *et al.* (2008); Vandermeeren M. *et al.* (1997))
- DMFu inhibits NF-KB (Nuclear factor-kappa B) which generates apoptosis (which could explain the lymphopenia) (Mrowietz U. and Asadullah K. (2005)). Inhibition of NF-KB decreases the expression of proinflammatory mediators and thus, might reduce asthma symptoms (Seidel P. *et al.* (2009)). Moreover, DMFu inhibits tumor cell invasion and metastasis by inhibiting the nuclear entry of NF-KB in the B16BL6 cells (Yamazoe Y. *et al.* (2009))
- DMFu induces depletion of intracellular glutathione, as mentioned in Section B.5.1 (Nelson K.C. *et al.* (1999)).

B.5.11 Derivation of DNEL(s)/DMEL(s)

Based on data presented in Section B.5, the leading health effects for DMFu are skin irritation and skin sensitisation.

Among others, quantitative information on systemic effects (mutagenicity, carcinogenicity and toxicity for reproduction) in general is lacking for DMFu. The restriction dossier does not aim at neglecting these effects. However, because of the absence of such information and as many dermal effects are reported in the literature (irritation and sensitisation), this dossier is based on skin irritation and skin sensitisation. In case new data on these previously mentioned endpoints becomes available or if a significant systemic transfer *via* dermal route

¹² http://dra4.nihs.go.jp/mhlw_data/home/file/file623-91-6.html, accessed in December 2009

¹³ http://dra4.nihs.go.jp/mhlw_data/home/file/file623-91-6.html, accessed in December 2009

was pointed out, they would even more confirm the need for this restriction dossier and it may have to be amended according to the new data.

An important point which has to be taken into account in this section is that the restriction has to contain a concentration limit for enforcement purposes according to ECHA (2007).

In ECHA (2008), skin sensitisation is considered as a threshold effect. However, skin sensitisation may also be considered, by some experts, as a non-threshold effect and, in practice, it may be very difficult to set up a DNEL for this effect. Moreover, skin sensitisation depends on sensitivity and on the allergic potential of each person (a large variation in elicitation thresholds may be observed between people).

According to this previously mentioned guidance document, data permitting to conduct a quantitative risk assessment need to come from human data or from experimental animal data such as LLNA (mouse local lymph node assay). Human data are preferred to animal data, depending on the reliability of data. In the case of DMFu, GPMT data is available but it only allows a qualitative risk assessment. Concerning human studies, they are summarised in Table 13.

Using the information provided by all the studies presented in Section B.5.6.2.2 and summarised in Table 13, it can be inferred that no reaction was observed at the concentration of 0.1 mg/kg of DMFu in any of the available studies. The study described by Lammintausta K. *et al.* (2009) is the one which was realised with the highest number of patients (37) who were all selected as they had a confirmed or suspected furniture-related dermatitis; as such they can be considered as sensitive patients. None of these patients positively reacted to this concentration.

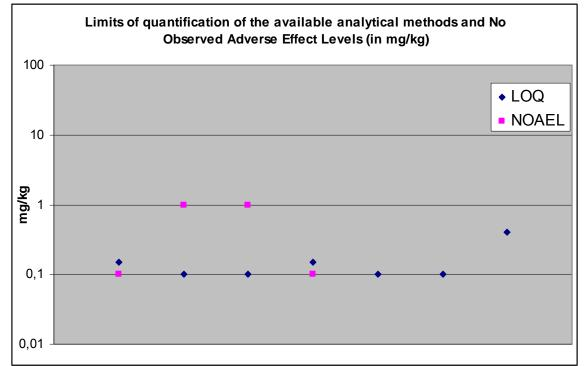
A threshold of 0.1 mg/kg was already used in the EU Decision 2009/251/EC as it was considered 'to be sufficiently below the concentration of 1 mg/kg which showed a strong reaction in the patch-tests mentioned above'. These patch-tests only refer to the article of Rantanen T. (2008), based on 3 patients, as publications of 2009 (see Table 13) were not available at that time.

To conclude, even though no DNEL as such could be determined, the concentration of 0.1 mg/kg seems to be protective, based on the available toxicological data.

Given the nature of the hazard (skin irritation and sensitisation), the general approach when no DNEL is available, is that contact with the substance should be reduced/avoided as far as possible, as advised in ECHA (2008). Consequently, the concentration limit measured in the products should be as low as possible and it is proposed to base the threshold on the analytical feasibility, thus on the limit of quantification (LOQ) of the available measurement methods.

A comparison of the derived NOAELs (Table 13) with the LOQ of the available measurement methods of DMFu in products (Table 15) is presented in order to confirm that the proposed threshold based on the analytical feasibility is relevant on a human health point of view.

Graph 2 represents the LOQ of the different analytical methods to measure DMFu in products (methods used for measuring the concentration of DMFu in mouldproof sachet are not included) and the NOAELs which were derived from the available toxicological studies.



Graph 2: Presentation of the LOQ of the different analytical methods to measure DMFu in products and of the NOAELs derived from the available toxicological studies.

Comparing the LOQ and the NOAELs, it seems relevant to base the threshold on analytical capabilities: the concentration of 0.1 mg/kg corresponding to the lowest reliable limit of quantification of available methods for the measurement of DMFu in products seems to be relevant on a health protection point of view as it corresponds to the NOAELs of the available toxicological studies. Indeed, the lowest dose inducing effects is 1 mg/kg; therefore, 0.1 mg/kg would correspond to a non observed adverse effect level.

Consequently, the choice of the limit value, based on analytical feasibility, is confirmed by toxicological data.

Remark:

It can be noted that a unit in "mg/cm²" would have been more relevant regarding the observed effects (skin irritation and skin sensitisation). However, as data is systematically expressed in "mg/kg" in the toxicological studies and in the analytical methods, the choice of keeping this empirical unit was made.

B.6 Human health hazard assessment of physico-chemical properties

B.6.1 Explosivity

According to UN (2008), included in the Recommendations on the Transport of Dangerous Goods, the substance DMFu does not present explosive properties.

B.6.2 Flammability

No data is available concerning the flammability of DMFu.

B.6.3 Oxidising potential

According to UN (2008), included in the Recommendations on the Transport of Dangerous Goods, the substance DMFu does not present oxidising properties.

B.7 Environmental hazard assessment

B.7.1 Aquatic compartment (including sediment)

Not relevant for this proposal. No data related to aquatic compartment hazard was found. Due to the uncertainty of the QSAR model validity and the relevance of human hazard assessment, it is not considered relevant to use estimated data.

Data on acute toxicity to invertebrates was submitted in the MSDS proposed in Annex E. However, due to the lack of information and references, this data was not used in the dossier.

Databases in which searches were performed:

http://www.sciencedirect.com/

http://www.springerlink.com/home/main.mpx

http://www.ncbi.nlm.nih.gov/pubmed/

(Key words: dimethylfumarate, ecotoxicology, fate, environment, biodegradation, bioaccumulation)

B.7.2 Terrestrial compartment

Not relevant for this proposal. No data related to terrestrial compartment hazard was found. Due to the uncertainty of the QSAR model validity and the relevance of human hazard assessment, it is not considered relevant to use estimated data.

Databases in which searches were performed:

http://www.sciencedirect.com/

http://www.springerlink.com/home/main.mpx

http://www.ncbi.nlm.nih.gov/pubmed/

(Key words: dimethylfumarate, ecotoxicology, fate, environment, biodegradation, bioaccumulation)

B.7.3 Atmospheric compartment

Not relevant for this proposal. No data related to atmospheric compartment hazard was found.

Due to the uncertainty of the QSAR model validity and the relevance of human hazard assessment, it is not considered relevant to use estimated data.

Databases in which searches were performed:

http://www.sciencedirect.com/

http://www.springerlink.com/home/main.mpx

http://www.ncbi.nlm.nih.gov/pubmed/

(Key words: dimethylfumarate, ecotoxicology, fate, environment, biodegradation, bioaccumulation)

B.7.4 Microbiological activity in sewage treatment systems

Not relevant for this proposal. No data related to microbiological activity in sewage treatment systems was found.

As no biocidal dossier was submitted, no information is available to confirm the effect on microbial activity on sewage treatment system. Moreover, due to the uncertainty of the QSAR model validity and the relevance of human hazard assessment, it is not considered relevant to use estimated data.

Databases in which searches were performed:

http://www.sciencedirect.com/

http://www.springerlink.com/home/main.mpx

http://www.ncbi.nlm.nih.gov/pubmed/

(Key words: dimethylfumarate, ecotoxicology, fate, environment, biodegradation, bioaccumulation)

B.7.5 Non compartment specific effects relevant for the food chain (secondary poisoning)

Not relevant for this proposal. No data related to non compartment specific effects relevant for the food chain was found.

Databases in which searches were performed: http://www.sciencedirect.com/ http://www.springerlink.com/home/main.mpx http://www.ncbi.nlm.nih.gov/pubmed/ (Key words: dimethylfumarate, ecotoxicology, fate, environment, biodegradation, bioaccumulation)

B.8 PBT and vPvB assessment

B.8.1 Assessment of PBT/vPvB properties – Comparison with the criteria of Annex XIII

Not relevant for this proposal. No data related to PBT/vPvB properties was found. However, according to estimated data on bioaccumulation (see Section B.4.3), the B criteria should not be fulfilled. Therefore, DMFu should not be PBT or vPvB.

Databases in which searches were performed:

http://www.sciencedirect.com/

http://www.springerlink.com/home/main.mpx

http://www.ncbi.nlm.nih.gov/pubmed/

(Key words: dimethylfumarate, ecotoxicology, fate, environment, biodegradation, bioaccumulation)

B.8.2 Emission characterisation

Not relevant for this proposal. No data related to emission characterisation was found.

B.9 Exposure assessment

B.9.1 General discussion on releases and exposure

B.9.1.1 Summary of the existing legal requirements

First existing legal requirements related to DMFu were national ones:

- 1. France adopted a decree in December 2008¹⁴ which bans the import and the placing on the market of seating and footwear articles containing DMFu, for one year. It also asks for the recall of all seating and footwear articles if they, or their packaging, contain DMFu. No concentration limit is specified in this decree.
- 2. Belgium adopted a decree in January 2009¹⁵ which bans the placing on the market of all products containing DMFu. It also asks producers and importers for the recall of all products which contain DMFu and for consumer information about the potential health risks. A product containing DMFu is defined as a product for which the

¹⁴ Ministry for the Economy, Industry and Employment, Decree of 4 December 2008 suspending the placing on the market of seats and footwear containing DMF from the market. JORF (French Official Journal), 10 December 2008, Text 17 of 108.

http://www.legifrance.gouv.fr/affichTexte.do?cidTexte=JORFTEXT000019900813&fastPos=10&fastRe qld=1063476742&categorieLien=cid&oldAction=rechTexte

¹⁵ The Minister for Public Health and the Minister for Consumer Protection, Ministerial Decree concerning the prohibition of placing articles and products containing DMF on the market. *Belgisch Staatsblad/Moniteur belge* (Belgian Official Journal), 12 January 2009.

presence of DMFu is indicated for instance on one or several pouches or as a product which has a concentration of DMFu greater than 0.1 mg/kg. This decree is applicable until March 15th 2010.

3. Spain adopted a resolution in December 2008¹⁶ which bans DMFu in all products coming into contact with the skin. No concentration limit is specified in this decree.

After that, a Community-wide legal requirement was implemented in 2009: EU Decision 2009/251/EC. It requires Member States "to ensure that products containing DMFu are prohibited from being placed or made available on the market" and "that products containing DMFu already placed or made available on the market are withdrawn from the market and recalled from consumers, and that consumers are adequately informed of the risk posed by such products". In this EU Decision, "a product containing DMFu" is defined as "a product where either the presence of DMFu is declared, such as on one or more pouches or the concentration of DMFu is greater than 0.1 mg/kg of the weight of the product or part of the product". EU Decision 2009/251/EC (prolonged by Commission Decision 2010/153/EU) is applicable until March 15th 2011.

No specific legal requirement for this substance was identified in other countries such as Canada or the USA.

B.9.1.2 Summary of the effectiveness of the implemented operational conditions and risk management measures

All MSCAs were consulted via a questionnaire in order to assess the effectiveness of the EU Decision 2009/251/EC. This questionnaire is provided in Annex A. In its 1st part, information is asked about the number of cases of skin contact dermatitis due to an exposure to DMFu before and after implementation of the EU Decision 2009/251/EC. 21 answers were received. In 12 Member States, the cases of skin contact dermatitis are not centrally or systematically registered. Information from the other 9 MSCAs is presented in Table 14.

Member State	Date	Number of cases of skin contact dermatitis	Link with DMFu
Germany ^(a)	February 09	1	certain
Germany	April 09	1	certain
	November 08	1	certain
Italy	March 09	1	certain
	May 09	1	certain
Cyprus	Jan to July 09	0	
	January 09	0	
	February 09	0	
	March 09	0	
Bulgaria	April 09	0	
	May 09	1	0
	June 09	1	0
	July 09	1	0
Claval	2006	71389	not reported
Slovak Republic	2007	76653	not reported
Керионе	2008	63332	not reported
Finland	July 06	1	unknown
	November 06	1	unknown

Table 14: Summary of the number of cases of skin contact dermatitis due to exposure to DMFu, in different MS, before and after implementation of the EU Decision 2009/251/EC

¹⁶ Resolution of 22 December 2008 of the National Consumer Institute BOE (Spanish Official Journal) No 18, 21 January 2009, Sec. V-B, p. 5474.

http://www.boe.es/boe/dias/2009/01/21/pdfs/BOE-B-2009-1229.pdf

	December 06	1	unknown
	February 07	3	unknown
	March 07	20	unknown
	April 07	5	unknown
	May 07	2	unknown
	June 07	1	unknown
	July 07	1	unknown
Hungary	July 09	2	certain in 1 case unknown in 1 case
	Aug 09	1	unknown
Denmark	2008	25.000	1 certain
Deninark	Jan to July 09	12.500	1 certain in July 2009
	September 08	12	5 plausible 5 doubtful 2 null
	October 08	9	1 certain 6 plausible 1 doubtful 1 null
France ^(b)	November 08	49	11 certain 1 probable 25 plausible 9 doubtful 3 null
	December 08	38	11 certain 4 probable 19 plausible 3 doubtful 1 null
	1 to 10 Jan. 09	12	1 certain 7 plausible 4 doubtful

^(a) Germany specified that the provided information comes from the RAPEX notifications. As a result, it does underestimate the total number of cases of contact dermatitis.

^(b) The dates mentioned in this table correspond to the dates on which the cases were reported to the Poison Control Centers

From Table 14, it is worth noting the huge differences of number of cases of skin contact dermatitis between the different Member States: in Slovak Republic and in Denmark, this number is very high compared to the other MS. This may be explained by a misunderstanding of the question. Some MSCAs have only reported cases linked to an exposure to DMFu whereas others may have reported the totality of cases of skin contact dermatitis.

French data was extracted from CCTV (2009). In this report, the following definitions apply to the link between the skin contact dermatitis and the exposure to DMFu:

- "certain": positive test of sensitisation to DMFu and/or positive analysis of DMFu in the suspected source of exposure.

- "probable": no sensitisation test, but re-exposure to the suspected source results in reappearance of the symptoms or ingestion case with clinical signs chronologically compatible.

- "plausible": conjunction of an exposure to a product which potentially contains DMFu, of compatible clinical signs and of apparent absence of another cause.

- "doubtful": notion of doubtful imputability indicated in the Poison Control Center file.

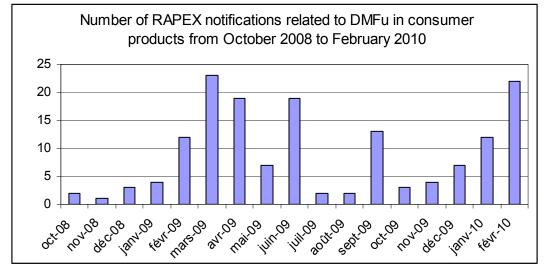
- "null": other cause or pathology non compatible with experimental or human bibliographic data or negative analysis of the substance.

The outputs of this consultation show that it is very difficult to assess the effectiveness of this measure: no systematic report of skin dermatitis cases is put in place in every Member State,

the possible link with an exposure to DMFu is not easily identifiable and, from this, no general trend is observable.

Another possible indicator of the effectiveness of EU Decision 2009/251/EC could be the evolution of the number of RAPEX notifications. Graph 3 represents this evolution using data provided in Table 6.

Graph 3: Evolution of the number of RAPEX notifications related to DMFu containing products



Graph 3 shows a peak of notifications between March and June 2009, with a new increase of notifications in January-February 2010. Again, it is very difficult to derive a general trend from this data and to assess effectiveness of the implemented EU Decision 2009/251/EC.

B.9.2 Manufacturing

B.9.2.1 Occupational exposure

The only identified information related to occupational exposure when manufacturing DMFu or when producing articles containing this substance is in the publication of Giménez-Arnau A. *et al.* (2009) which reports that DMFu induces itchy maculopapular rashes on the unprotected face and arms of pharmacy technicians during or shortly after capsulating this substance.

During industry consultation, one entity who produces DMFu in the UK, reported that DMFu was obtained from esterification of fumaric acid and that one operator was exposed at any time and that general chemical industry safety measures with containment and personal protective equipment were implemented.

Another producer of DMFu, in Switzerland, indicated that approximately 15 to 20 persons were working in contact with DMFu and that they were protected by fresh air hoods and that, for short exposure, they were wearing "Tyvek F" protective suits with protective masks.

According to Rantanen T. (2008), there are no reports of occupational contact dermatitis cases in the furniture manufacturing or retail sectors.

B.9.2.2. Environmental release

No information was found about environmental releases of DMFu. Not relevant for this proposal.

B.9.3 "DMFu containing articles"

B.9.3.1 General information

DMFu is often used as an anti-mould agent in articles in order to protect them during transport and storage. The substance can be found both in the article itself and in the accompanying "mouldproof" sachets.

B.9.3.2 Exposure information

B.9.3.2.1 Workers exposure

As indicated in Section B.9.2.1, no information is available on the occupational exposure when manufacturing DMFu or when producing articles containing this substance, despite the presence of itchy maculopapular rashes on the unprotected face and arms of pharmacy technicians during or shortly after capsulating DMFu (Giménez-Arnau A. *et al.* (2009)).

However, a case of occupational contact allergy was reported to be linked to the presence of DMFu in a work suit by Foti C. et al. (2009). According to the authors, a 40 year-old man in good general health developed a severe eczematous dermatitis 3 weeks after he started wearing a new pair of trousers at work (provided by his employer in the metal industry). Following treatment and temporarily removal from his work, a complete remission of his lesions was observed within 5 weeks. However, the authors report that the dermatitis relapsed twice within a few days of returning to work and wearing the trousers. The patient was patch tested with SIDAPA (Italian Society of Allergological, Occupational and Environmental Dermatology) series, with an extensive textile and dve series, with dry and moistened swatches of cloth from his trousers and with DMFu 0.01% in petrolatum. Details of the patch testing can be found in the publication. Readings showed positive reactions only to the moistened trousers sample (+) and to DMFu (+++). Five healthy volunteers gave negative results to patch test with 0.01% DMFu in petrolatum. The patient was instructed to discontinue wearing the trousers and no relapse of the symptoms was reported during a 4 months period. Chemical analysis (headspace solid phase microextraction) revealed the presence of DMFu in the patient's trousers even though they had been washed several times. The authors mention that legal representatives of the industry in which the patient was working declared that the work suits were produced in the EU with textile materials of unknown geographical origin.

Workers exposure to DMFu present in consumer products may also occur while collecting and storing the contaminated products. During the consultation process, the Leather Technology Centre (CTC) mentioned that two employees who were in charge of working with potentially contaminated articles felt 'unwell with dermal and respiratory symptoms'. As a result, when dealing with such products, work was performed under a hood, wearing protective personal equipment such as gloves, clothes and a respiratory mask. The French Furniture Trade Association (FNAEM) indicated that the collected products which contained DMFu were covered with a film and that the wearing of gloves was usually required in order to protect the employees' health.

The National Research and Safety Institute for occupational accidents prevention in France (INRS) is currently working on a protocol to measure DMFu concentrations in the air. One of the aims of this protocol is to assess workers' exposure by measuring concentration in buildings where DMFu containing products are stored once they are withdrawn from the market. However, at the time of this restriction proposal, the protocol is not finalised and information on such measures is not available yet.

B.9.3.2.2 Consumer exposure

Consumer exposure to DMFu occurs while using DMFu containing articles. The majority of DMFu containing articles which have been reported to cause contact dermatitis are furniture and footwear articles.

No consumer exposure due to non-biocidal mixtures has been reported.

There is no formal assessment of consumer exposure to DMFu. Instead, the concentration of the substance in the product is used as a proxy.

B.9.3.2.2.1 Consumer exposure – Furniture articles

Publications related to consumer exposure to DMFu via furniture articles which were identified in literature searches are presented in this section.

Figure 1 presents a picture reproduced from Susitaival P. *et al.* (2009) of a buttock dermatitis which occurred about ten weeks after the patient had bought a new leather suite.

Rantanen T. (2008) identified DMFu as a novel potent contact sensitiser likely to be the cause of a "sofa/chair dermatitis epidemic". The authors report the case of 5 patients who developed a treatment-resistant dermatitis. In all cases, they found that a recliner chair or sofa had newly been acquired and that the symptoms of the dermatitis started on the body sites with occlusive contact to the chair. 4 of the patients and 15 controls were patch tested using standard International Contact Dermatitis Research Group Criteria, Finn chambers and Chemotechnique allergens. According to the authors, it was clear that the causative allergen was not included in the available series.

3 of the patients and the 15 controls were patch tested with DMFu solutions of 0.01% down to 0.00001% in water and moistened upholstery fabrics from 3 different chairs from the same producer. All tested patients had a positive reaction to DMFu 0.001% and to at least one of the fabrics. The most severely affected patient showed the strongest reactions, positive down to 0.0001%. 2 of the 15 controls showed a slight irritant reaction to DMFu 0.01%.

Two chairs were analysed: one having caused dermatitis and another unused reference chair from the same producer. Samples were taken from the seat and the backrest parts and DMFu was found in all samples: measured concentrations were 0.04 and 0.47 mg/kg for the 1st chair and 0.04 and 0.40 mg/kg for the 2nd one.

Williams J.D. *et al.* (2008) also reported cases of dermatitis linked to purchase of new leather furniture, but no chemical substance was identified. This publication deals with 20 patients who present dermatitis affecting the trunk, limbs, buttocks and face, suggestive of contact dermatitis. According to the authors, in several cases, the dermatitis was severe, nonresponsive to potent topical steroids and required short courses of oral corticosteroids to effect resolution; a few have even required hospitalisation. Like in the cases reported by Rantanen T. (2008), in the majority of the cases, the rashes were limited to the areas in contact with the furniture. For two main reasons, the authors concluded that the underlying pathophysiology of the rashes was more likely to be allergic than irritant: only a small proportion of people who have been exposed to the furniture have suffered a reaction and the rashes have often occurred through clothing, which would be less common with an irritant.

The authors report that one patient was patch tested to an extended European standard series, textile dyes and resins series, footwear series and components of the sofa; the only positive reaction was observed for a swatch of the leather covering the sofa. The authors also mention that about 15 of the patients had been tested nationally and that no single allergen had been identified.

In addition to these 20 cases which were registered locally, the authors mention that they are aware of at least 200 national cases in the UK and about 70 quite similar cases reported from Finland and that many of the Finnish patch tested patients showed positive reactions to the material of their chair. The authors indicate that in Finland, as in the UK, all of the affected recliners or sofas have been traced back to one factory in southern China.

Darne S. and Horne H.L. (2008) have published an article dealing with 2 cases of contact dermatitis to leather furniture produced outside the EU and sold by popular UK retailers. This article reports information that is in accordance with what is presented by Williams J.D. *et al.* (2008). For both patients, the rashes occurred within one week after delivery of a new leather suite. Both patients were patch tested to the British Contact Dermatitis Society Standard Series, the textile and dye series and rubber series. In addition, one of them was tested to ammonium persulfate from the bakery series and the other one to fragrance series. Both patients were also tested to swatches of the leather fabric from the sofas.

The 1st patient had a "+" positive allergic reaction to potassium dichromate, cobalt and ammonium persulphate and she developed an irritant reaction to the moistened leather. Twenty control patients had no reaction to this sample. The 2nd patient showed a "+" positive reaction to both sides of the moistened leather fabric (no control patients were patch tested because the size of the sample was too small).

Darne S. and Horne H.L. (2008) specify that they have been unable to elicit information from the supplier of the retailer of the sofas on which biocides have been used in the furniture. They urge vigilance because other similar cases continue to appear and because some of these sofas might be available soon in second-hand shops.

Mercader P. *et al.* (2009) presented 2 cases of dermatitis related to DMFu containing furniture. Both patients, a couple, developed an extensive dermatitis in back and buttocks (and also respiratory symptoms for the woman) within 15 days after they had bought two new armchairs, imported from China. Symptoms disappeared with removal of the armchairs. Both patients were patch tested with the Spanish standard series, plastics and glues series and isocyanates series. All tests were negative except nickel and cobalt for the woman but which could not explain the clinical picture.

Once the authors heard of the possible link with DMFu, they patch tested the man with an aqueous dilution of DMFu at 0.001% and 0.0001% (the woman refused to be tested). A "+" positive reaction was obtain with DMFu 0.001% (5 control patients were negative with both concentrations). Mercader P. *et al.* (2009) conclude that patients with sofa/armchair dermatitis are sensitised to DMFu and that such dermatitis is not restricted to the North of Europe.

Another important point of Mercader P. *et al.* (2009) is that they are the first ones to report possible respiratory symptoms, like wheezing and shortness of breath, in patients with contact dermatitis to DMFu, although they are not able to confirm this as the woman refused to be patch tested. However, according to the authors, this link between respiratory symptoms and contact dermatitis to DMFu is quite probable as the woman did not have any previous history of respiratory illness and as she improved when the armchairs were removed.

Lammintausta K. *et al.* (2009) determined that the cause of dermatitis in patients with furniture-related dermatitis was sensitisation to DMFu. Concurrent sensitisation or cross-reactions were reported to be common among the sensitized patients.

Fourteen Finnish patients with suspected chair dermatitis were patch tested with the European baseline series (Chemotechnique, Vellinge, Sweden), together with a modified series of glues and plastics comprising selected (meth)acrylates. Patch testing was also performed with textile from the patient's own chair and/or with the similar chair textile from the chair of one of the patients moistened with saline and/or with acetone. Each patient had positive patch test reactions to the chair textile. Reactions to (meth)acrylates were seen in 5 patients. Patch test reactions to substances in the baseline series were observed in 5 patients. None of the 20 control subjects showed reactivity to the chair textiles. From these results, it became apparent to the authors that the patients had developed contact sensitisation to chair materials.

Textile material from a chair which was suspected of being the cause of dermatitis in a patient was extracted in acetone (called "chair extract"). Strips were prepared by applying the "chair extract" and were used for patch testing. Seven of the 14 patients were tested with the "chair extract", with acetone dilutions of 10% and 1% (weight/volume) of the "chair extract" and with the prepared strips. Positive patch test reactions to the "chair extract" were observed in the 7 patients and tests with the strips were positive in 5 patients. GC-MS analysis of the positive strip spot revealed the presence of nine substances, among which was DMFu.

Patch tests preparations from the substances found in the GC-MS analysis of the positive spot of the strip were prepared and tested in 9 of the previous 14 Finnish patients and in 28 British patients with confirmed or suspected furniture-related dermatitis. Positive patch test reactions were seen in 2 of the 37 tested patients for DMFu at 0.0001% (w/w in petrolatum).

No positive reaction was observed for DMFu at 0.00001% (w/w in petrolatum). Detailed information on the patch tests is presented in Section B.5.6.2.2.

In conclusion, according to the authors, DMFu is the apparent sensitiser in the furniture materials and the results confirm DMFu as the cause of the epidemic of a furniture-related dermatitis. They mention that primary sensitisation to DMFu from different sources cannot be excluded. They insist on the fact that sources of cross-reacting chemicals may sometimes represent sources of primary sensitisation and that the appearance of cross-reactions and the possibility of primary sensitisation from different sources need to be further investigated.

Figure 1: Dermatitis on buttocks 10 weeks after buying a leather suite (Reproduced from Susitaival P. *et al.* – An outbreak of furniture related dermatitis ('sofa dermatitis') in Finland and the UK: history and clinical cases. Journal of the European Academy of Dermatology and Venereology 2009 – with our acknowledgement to the authors of the paper and to the publisher Wiley-Blackwell for permission to use the picture in this report)



Some tests on furniture articles have been performed by DGCCRF, as described in Section B.2.2.2. DMFu was quantified in 2 samples of seats (out of 30) at levels of 0.5 mg/kg for a textile sample and at a concentration comprised between 0.02 and 0.1 mg/kg for a foam sample.

B.9.3.2.2.2 Consumer exposure – Textile articles

Some pairs of jeans have been reported in Sweden to contain DMFu in concentrations up to 0.5 mg/kg. A Swedish Public Service Television made a survey on 6 popular jeans-brands in Sweden and had them tested for several chemicals, among them DMFu. For each brand, a pair of jeans was purchased and tested by a certified laboratory (Swerea IVF (2009)). The results are:

- One sample: 0.5 mg/kg

- One sample: 0.3 mg/kg

- One sample: 0.2 mg/kg

- Three samples: < 0.1 mg/kg

This survey shows that clothes may be a source of exposure to DMFu.

Other textiles such as work suits may also be a source of exposure to DMFu as reported by Foti C. *et al.* (2009): chemical analysis of the patient's trousers revealed the presence of DMFu even though it had been washed several times.

DGCCRF quantified DMFu in 2 types of underwear (3 were analysed) at levels comprised between 0.02 and 0.1 mg/kg (see Section B.2.2.2).

Even though the link could not be surely established, CCTV (2009) also reports that a hat may have been the cause of exposure to DMFu in a French patient. A child's hat was also the subject of a RAPEX notification as DMFu was measured at a concentration of 1.7 mg/kg.

B.9.3.2.2.3 Consumer exposure – Footwear articles

As indicated in Section B.2.2, many RAPEX notifications deal with footwear articles like ladies' shoes, ladies' sandals, boots, men's shoes and children's shoes and boots that contain this substance. DMFu was detected in "the sachets supplied with the shoes", in the "lining" of the shoes and boots, in the "uppers" of the boots and in the "heel" area. Sometimes, the exact part of the article, where DMFu is measured, is not specified, it is indicated as "in the footwear".

Vigan M. *et al.* (2009) report the case of an acute DMFu-induced eczema on the foot. The patient, a 34 year-old woman, was hospitalised because of an acute inflammatory reaction of a foot. About one month earlier, she had already consulted a doctor for an itching erythema on the same foot. After questioning, the patient indicated that she had bought a pair of boots imported from China. She had worn them only twice: once a few days prior to the first dermatitis and once on the morning on the day she was hospitalised. During the second time, she had to take the boots off at the end of the morning as the pain was unbearable. The rash did not recur after disposing the boots.

The authors report that she was patch-tested with the standard European Contact Dermatitis Research Group (ECDRG) and with the sachet that she had found in her boot. The only "++" positive test was the one performed with the sachet.

As the sachet was empty, it was not possible to analyse its content. However, the authors were in contact with the Revidal-GERDA network of vigilance in dermal sensitivity which had identified the presence of DMFu in similar sachets. From this information, the authors patchtested the patient with the following substances:

- DMFu (0.1% w/w in petrolatum)
- diethylfumarate (0.12% w/w in petrolatum)
- dimethylmaleate (0.10% w/w in petrolatum)
- diethylmaleate (0.12% w/w in petrolatum)
- methylacrylate (0.06% w/w in petrolatum)
- ethylacrylate (0.069% w/w in petrolatum)

- methylmethacrylate (0.69% w/w in petrolatum)

Patch tests were all "++" positive for the fumarates and the maleates and negative for the acrylates. The authors concluded that it was a case of subacute contact allergy to DMFu contained in a sachet present in a boot.

Giménez-Arnau A. *et al.* (2009) also concluded that DMFu in shoes was responsible for severe contact dermatitis. In this publication, seventeen patients (fifteen adult women and two children) suffering from shoe-induced contact dermatitis were studied.

For at least 10 patients, an immediate shoe contact reaction occurred after wearing the shoes for the first time. For the two children, contact urticaria/angioedema appeared immediately after the first exposure. According to the authors, seven adults developed an allergic contact dermatitis without a previous irritant episode. Figure 2 which is reproduced from Giménez-Arnau A. *et al.* (2009) shows an example of shoe contact dermatitis.

All patients were patch tested with the European baseline series and other selected allergens included in the Spanish baseline series. Patch tests were also prepared with DMFu, diethylfumarate, diethylmaleate, dimethylmaleate, methylacrylate, ethylacrylate and methylmethacrylate (in petrolatum – DMFu was diluted in water for 2 patients). At 0.001%, five of the eleven patients developed a positive reaction. None of the eleven patients tested at 0.0001% developed a positive reaction. Patch tests results were negative for thirty adult healthy controls. For more details on the patch tests results, see Section B.5.6.2.2.

According to the authors, these patch test results demonstrate that the fifteen adult patients who suffered from a shoe contact dermatitis developed a delayed sensitisation. A concomitant positive patch test to other contact allergens was demonstrated in ten patients. Concerning the two children, patch tests results were negative, supporting the diagnosis of non-immunological contact urticaria. According to the authors, this negative DMFu patch test response after a single exposure could be explained by the immature immune system in children.

Regarding the composition of the shoes, DMFu was measured in all seven shoes that were studied in this publication and which were directly involved in the skin contact reactions; concentrations were comprised between 3 and 95 mg/kg.

The authors conclude that shoes have been a common source of DMFu inducing sensitisation and subsequent elicitation of allergic contact dermatitis and that global preventive measures for avoiding contact with DMFu are necessary.

Figure 2: Severe acute contact dermatitis characterized by haemorrhagic blisters on the feet, affecting the entire surface of the skin in contact with a new pair of red shoes (Reproduced from Gimenez-Arnau A. *et al.* – Shoe contact dermatitis from dimethyl fumarate: clinical manifestations, patch test results, chemical analysis, and source of exposure - *Contact dermatitis* 2009; 61, 249-260 – with our acknowledgement to the authors of the paper and to the publisher for permission to use the picture in this report)



Some tests on footwear articles have been performed by DGCCRF, as described in Section B.2.2.2. DMFu was quantified in 64 samples of footwear articles (out of 139) at levels comprised between 0.1 mg/kg and 929 mg/kg.

RAPEX notifications indicate that DMFu was quantified in footwear articles from 0.1 to 2749 mg/kg.

B.9.3.2.2.4 Consumer exposure – Toys

No publication from literature was found on toys containing DMFu. However a RAPEX notification concerns a soft toy in which DMFu was found in a level of 2 mg/kg and DGCCRF quantified DMFu in 4 toys made of wood at the following concentrations: 696, 1016, 1055 and 1500 mg/kg.

B.9.3.2.2.5 Consumer exposure – Personal protective equipment

As for toys, no publication from literature was found on personal protective equipments containing DMFu. However, a RAPEX notification was emitted for a helmet for equestrian activities; in this case, DMFu was reported to be found in the "accompanying sachet".

B.9.3.2.2.6 Consumer exposure – Pharmaceutical products

Consumer may also be exposed to DMFu while being treated against psoriasis by oral intake of DMFu whether or not combined with mono-ethylfumarate (de Haan P. *et al.* (1994)). However, this use of DMFu, in pharmaceutical products, is not taken into account in this restriction dossier as this proposal only targets articles and not mixtures.

B.9.3.2.2.7 Consumer exposure – Other

DGCCRF quantified DMFu in a necklace made of leather at a concentration of 1.6 mg/kg and in a curtain at a level of 0.15 mg/kg (see Section B.2.2.2).

The types of consumer articles which are described in the previous sections are the ones which have been identified as possibly containing DMFu so far. However, it should not be seen as an exhaustive list of the possible consumer products sources of exposure to DMFu: it may be possible that the substance is used in other products not yet identified.

In particular, no non-biocidal mixture containing DMFu has been identified, but the possibility of such mixtures cannot be excluded.

Also, according to Foti C. *et al.* (2009), there is evidence that DMFu could be present in certain Chinese food such as high-fat cakes leading to potential oral exposure.

B.9.3.2.3 Indirect exposure of humans via the environment

As exposed in section B.2.2.3, indirect exposure of humans via the environment can arise because of the possible cross-contamination of articles. AFSSET assessed the possible DMFu residual contamination of households resulting from the presence of a DMFu containing product even though it has been disposed (AFSSET (2009); AFSSET (2010)). This study was initiated because of consumers complaining about remaining symptoms due to an exposure to DMFu but which did not disappear even though the source of initial exposure was not in their household anymore.

The 9 households selected for this study are the ones for which the presence of DMFu was the most likely (purchase of an article supposed to be contaminated with DMFu, acute symptoms, remaining symptoms). Samples were taken in materials which were in direct contact with the supposed DMFu containing article and in materials which were in the vicinity of this article.

Results from this study indicate that DMFu was quantified in 16 samples (74 samples were taken) concerning 6 households out of the 14 investigated (the limit of quantification of the method was 0.1 mg/kg). For the materials which were in direct contact with the supposed DMFu containing article, DMFu measured concentrations were comprised between 0.1 and 44.2 mg/kg. For the materials which were not in direct contact, the measured concentrations were comprised between 0.2 and 1.4 mg/kg.

As explained in section B.2.2.3, the working-group involved in this study concluded that sofas which contained DMFu, even though they had been removed from the household, could be a source of contamination of other materials which were either in direct contact (e.g. cushion or cover) or in their vicinity (e.g. curtains). The working group stressed that the nature of the fibres of textile articles could have an impact on the capacity of the article to retain the substance. Finally, the group emphasised that other possibilities such as a contamination prior to the introduction of the materials into the household should not be neglected and that the mechanisms responsible for the potential cross-contamination remain unknown.

As a result of this study, it may be envisaged that exposure to DMFu may still continue for consumers in their household even after removal of DMFu containing articles.

B.9.3.2.4 Environmental exposure

Not relevant for this proposal.

B.9.4 Other sources (for example natural sources, unintentional releases)

To our knowledge, there is no other significant source of exposure to DMFu.

B.9.5 Overall environmental exposure assessment

Not relevant for this proposal.

B.9.6 Combined human exposure assessment

Combined exposure may arise because of the simultaneous use of different consumer products. It is realistic that a consumer may wear a pair of trousers containing DMFu, while being seated on a sofa also containing this substance. It is not known what the resulting exposure would be from both sources. However, it is possible to envisage that the combined exposure will worsen the local and/or systemic health effects of the substance.

B.10 Risk characterisation

B.10.1 "DMFu containing articles"

B.10.1.1 Human health

The risk characterisation is based on a qualitative approach as no DNEL could be established based on the toxicological data (see Section B.5.11).

DMFu is considered as a skin irritant and a moderate skin sensitiser from the animal experiments, but as a strong sensitiser from the human data since effects can occur at low exposure levels (0.0001% corresponding to 1 mg/kg). Consequently, the contact with skin should be avoided. It is confirmed by ECHA (2008) which states that the general approach when no DNEL is available, should consist of reducing/avoiding contact with the substance. In this manner, the irritant and sensitising effects would be avoided.

Finally, it is important to keep in mind that cross-reactivity could be identified with homologues to DMFu and with other chemicals such as acrylates. Such substances could then constitute primary sources of sensitisation. For this reason, attention should also be paid to the exposure to these substances, especially if some of them could be used for DMFu substitution.

B.10.1.1.1 Workers

Three aspects of workers exposure can be differentiated:

1. Workers' exposure during activities which involve the use of DMFu, like producing articles which contain DMFu or manufacturing DMFu.

2. Workers' exposure resulting from the use of articles containing DMFu while performing activities which are not related to the use of DMFu.

3. Workers who are involved in the collect and storage of products which contain DMFu and which are recalled from the market.

In the 1st case, workers are aware of the fact that they use DMFu. During the consultation process, two different producers of DMFu indicated that safety measures with containment and protective equipment were implemented.

As indicated in section B.9.3.2.1, DMFu induced itchy maculopapular rashes on the unprotected face and arms of pharmacy technicians during or shortly after capsulating this substance.

No data is available about the number of workers exposed to DMFu during the manufacturing process or during the production of treated articles within the Community.

In the 2nd case, workers are exposed to DMFu but are not aware of this potential exposure as it is not related to their activities: this is the case, as indicated in Section B.9.3.2.1, of a worker of the metal industry who developed a severe eczematous dermatitis because of the wearing, at work, of a new pair of trousers containing DMFu. This situation can be compared to a consumer exposure.

In the 3rd case, CTC mentioned that two employees who were in charge of working with potentially contaminated articles felt 'unwell with dermal and respiratory symptoms'. These cases resulted in the implementation of specific measures such as wearing personal protective equipment and working under a hood. FNAEM also indicated that some measures to control exposure had been implemented (such as covering the articles with film and the wearing of gloves) but the trade association did not report any health concern among the employees. As already mentioned in Section B.9.3.2.1, INRS is currently working on a protocol to measure DMFu concentrations in the air in order to assess workers' exposure. However, at the time of this restriction proposal, the protocol is not finalised and information on such measures is not available yet.

B.10.1.1.2 Consumers

As already discussed in the previous parts of this report, exposure is not assessed using personal exposure but using a proxy which is the concentration of DMFu in the articles.

According to the information provided in Section B.9.3.2.2 on consumer exposure, many articles contain DMFu in concentration above 0.1 mg/kg.

From information presented in Section B.5.11, there is clearly a risk of skin irritation and skin sensitisation when consumers are dermally exposed to articles which contain DMFu in concentrations higher than 0.1 mg/kg.

B.10.1.1.3 Indirect exposure of humans via the environment

As exposed in Section B.9.3.2.3, cross contamination of different articles by DMFu may be possible, even for materials which are not in direct contact. However, the mechanisms behind this phenomenon remain unknown. Given the volatility of the substance and the respiratory symptoms possibly associated with an exposure to DMFu (but not confirmed), it may be hypothesised that DMFu can evaporate from the article and be present in the air. As already mentioned in Section B.9.3.2.1, INRS is currently working on a protocol to measure DMFu concentrations in the air in order to assess possible exposure via this route.

B.10.1.1.4 Combined exposure

It does not seem possible to assess the risks resulting from combined exposure as combined exposure itself cannot be quantified in this case. As explained in previous parts, concentration of DMFu in the product is used as a proxy and it is not relevant to add different concentrations from different products.

However, considering that single exposures result in health risks (see Section B.10.1.1.2), it may be inferred that combined exposures will certainly also result in health risks.

B.10.1.2 Environment

Not relevant for this proposal.

B.10.1.2.1 Aquatic compartment (including sediment and secondary poisoning)

Not relevant for this proposal.

B.10.1.2.2 Terrestrial compartment (including secondary poisoning)

Not relevant for this proposal.

B.10.1.2.3 Atmospheric compartment

Not relevant for this proposal.

B.10.1.2.4 Microbiological activity in sewage treatment systems

Not relevant for this proposal.

B.11 Summary on hazard and risk

To summarise, the targeted risks in this restriction dossier are skin irritation and skin sensitisation resulting from exposure to DMFu via the use of articles.

Because of the nature of the health risk constituted by skin sensitisation which is a non threshold endpoint, exposure to DMFu should be avoided whenever it is possible. For this reason, no safe level (DNEL) can be derived even though a concentration of 0.1 mg/kg seems to be protective as no health effects have been reported at this level (see Section B.5.11). At a concentration of 1 mg/kg or above, which was measured in many different articles across the EU, there is clearly a risk of skin irritation and skin sensitisation.

Concerning occupational exposure to DMFu, results reported in Section B.10.1.1.1 show that personal protective equipments to prevent skin contact with the substance and containment measures to prevent contact via respiratory route are necessary.

C. Available information on alternatives

C.1 Identification of potential alternative substances and techniques

First, it should be highlighted that many articles on the market do not contain DMFu, implying that adding DMFu to articles is not the only existing method for preserving them from humidity and mould and also implying that many actors already use other techniques.

During industry consultation, a major Italian producer of furniture articles declared that DMFu was not used in their articles and that there was no treatment against mould. This actor indicated that no deterioration of the articles was observed during transport and storage as transport lasts maximum 5 weeks and as articles are enveloped with polyethylene (PE) envelops which protect the articles from humidity.

As described in Section G.2.6, several PE film extruders have been contacted in order to get information about the characteristics of such products (physico-chemical information, possible health and environmental hazards etc.), their costs, their availability and their suitability for their application as an alternative to DMFu. The biggest PE film extruder in Europe in 2003, British Polythene Industries (BPI, see Table 21), mentioned that PE films are widely used in the sector of furniture as nearly every piece of furniture comes inside a very thick PE bag. However this type of envelop is used to prevent dirt or dust from getting on the articles. In order to prevent mould from forming inside the cover, BPI explained that it is necessary to exclude air from the package, which is not realistic for such articles according to them. Indeed, it would be necessary to use polyethylene/nylon laminated films (as nylon would stop permeability) and then to withdraw the air so that the film would be in contact with the article. Because of the complexity and the price of such a process, it is not realistic for all articles. According to BPI, the biggest supplier of PE films/bags to the UK furniture industry, polymer films are not suitable as an alternative to DMFu.

From this consultation, it seems that the PE films which are used by the Italian producer of furniture are not responsible for the protection of their products, and that another process is used instead. However, it was not communicated.

UIT (French Union of Textile Industries) reports that, to its knowledge, DMFu sachets are mainly substituted by sachets made of silica gel which absorb the humidity but which do not exert any biocidal activity. UIT also mentions that a much less frequent alternative is the use of "Micro Pak" strips and "Micro Pak" sachets. Such alternative ("Micro Pak" strips) was also reported by CTC. According to the tests performed by CTC, these strips have "fongicid/static" and "bactericid/static" properties. However, CTC was not able to identify the active substance.

The French institute for textile and clothing (IFTH) has been contacted in order to obtain information on possible available alternatives to DMFu for textile and leather applications. IFTH indicated several substances which are detailed in the following paragraphs. They all pertain to 'Product-type 9: fibre, leather, rubber and polymerised materials preservatives'. IFTH mentioned that it is not necessary to use a substance which has antibacterial and fungicide properties as strong as the ones of DMFu. Indeed, for textile applications, it is needed to limit the proliferation of micro-organisms (static activity), but it is not necessary to kill them completely (as does DMFu). IFTH proposed among possible notified substances, the following ones (non exhaustive list) that are used by impregnation: quaternary ammonium compounds (with a silyl function), PHMB (Polyhexamethylene biguanide) and triclosan. IFTH specified that in order to prevent the development of micro-organisms, other alternatives should be studied, such as physical means to control to control humidity and temperature during transport and storage.

C.2 Assessment of alternatives

C.2.1 Availability of alternatives

Quaternary ammonium compounds, PHMB and triclosan are examples of chemical substances which are easily available on the market. In accordance with the biocides regulation, as they have been identified in accordance with Regulation (EC) No 1896/2000 and are in the list of existing active substances to be evaluated under the review programme under Regulation (EC) No 2032/2003, they can be used and placed freely on the European market until their inscription at the Annex I of the Directive 98/8/CE. After the inscription of the substance at Annex I, the biocidal products containing such substance should be authorized to be placed on the market and used.

C.2.2 Human health risks related to alternatives

Currently, there is no validated risk assessment for these substances at the European level. As a result, it is not possible to easily assess the health risks related to these alternatives. However, it is highlighted that human health hazards are reported from literature for these substances:

An annex XV dossier for harmonising classification and labelling for PHMB was submitted by France to ECHA the 24th of July 2009¹⁷. A classification Carc.Cat.3; R40 (limited evidence of a carcinogenic effect) was proposed for this substance.

Triclosan is classified irritating to eyes and skin (Annex I of directive 67/548/EEC - ATP 29)¹⁸. Bhutani T. and Jacob S.E. (2009) conclude that triclosan has to be considered as a potential allergen. In addition, this substance seems to have an impact on thyroid hormone in rats (Zorrilla L.M. *et al.* (2009)) and could inhibit the metabolism of thyroid hormone by binding to receptors. It might create bacterial resistance and might produce dangerous side products such as chloroform, classified Carc.Cat.3 (formed by the reaction of triclosan with the free chlorine in tap water).

¹⁷ http://echa.europa.eu/chem_data/reg_int_tables/reg_int_subm_doss_en.asp_accessed_in_March 2010

¹⁸ http://ecb.jrc.ec.europa.eu/classification-labelling/search-classlab/ accessed in March 2010

Several reports identify a relationship between occupational asthma and quaternary ammonium compounds (Bello A. *et al.* (2009); Purohit A. *et al.* (2000)). Nevertheless, the mechanism of action is still unexplained.

In conclusion, based on this data, it is not possible to recommend such alternatives unless it is performed a risk assessment which can prove that the use of these substances does not pose any human health risk.

C.2.3 Environmental risks related to alternatives

Currently, there is no validated risk assessment for these substances at the European level. As a result, it is not possible to assess the environmental risks related to these alternatives. It is highlighted that environmental hazards can be reported for these substances, as it is the case for triclosan (An J. *et al.* (2009); Binelli A. *et al.* (2009); Buth J.M. *et al.* (2009); Chalew T.E. and Halden R.U. (2009); Oliveira R. *et al.* (2009)). Moreover, given PBT/vPvB criteria of REACH Annex XIII, triclosan may potentially fulfil the B/vB criterion (with a bioconcentration factor higher than 5000 - Ciba-Geigy Limited (1991); Orvos D.R. *et al.* (2002); Schettgen C. *et al.* (1999)) and also the toxicity criterion (long term NOEC for marine or freshwater organisms is less than 0.01 mg/L - Mensink B.J.W.G. *et al.* (1995)).

Consequently, the conclusion is the same as the one for human health risks: it is not possible to recommend such alternatives unless it is performed a risk assessment which can prove that the use of these substances does not pose any environmental risk

C.2.4 Technical and economical feasibility of alternatives

No problem related to technical feasibility is foreseen as the alternatives are already available and authorised in Europe. These substances are used by impregnation of the textile or of leather. No technical difficulty should be encountered with this process which is very common in this type of industry. During consultation, IFTH mentioned that these substances should resist to washes and to transport, in normal conditions of temperature (fastness of treatment in transportation conditions must be nevertheless carefully checked for each support of Group 2 type 9: fibre, leather, rubber and polymerised materials).

The following information has been identified via Internet searches concerning prices for 100g of DMFu (in Euros): 45.2 (purity 99%)¹⁹, 42.7 (no information on purity)²⁰, 22.1 or 45.4 (purity 97%)²¹. As no validated heath and environmental risk assessment exists for the potential alternatives, it is not considered relevant to propose them to replace DMFu and thus it does not seem adequate to assess the difference in terms of prices for such substitutions. However, as such alternatives are widely used and as many products which are already placed on the market do not contain DMFu, the substitution of DMFu is expected to be economically feasible.

C.3 Other information on alternatives

It is necessary to highlight that several homologues to DMFu exist. They can be of two types: esters of fumaric acid with longer alkyl chains and esters of maleic acid. Some of them have been reported to cause health effects as described in Section B.5.6.2.2. Given the structural similarities of these molecules with the DMFu, it may be envisaged that they might have comparable anti-mould properties to DMFu and that industry actors may be willing to use them instead of DMFu. However, given the possible health effects identified for these

¹⁹

http://www.acros.com/DesktopModules/Acros_Search_Results/Acros_Search_Results.aspx?search_t ype=CatalogSearch&SearchString=624-49-7

²⁰ http://fr.vwr.com/app/catalog/Product?article_number=8.20583.0100

²¹ http://www.sigmaaldrich.com/catalog/Lookup.do?N5=All&N3=mode+matchpartialmax&N4=624-49-7&D7=0&D10=624-49-7&N1=S ID&ST=RS&N25=0&F=PR#test

substances, it is strongly advised not to use them unless it can be proven that they do not pose any risk to human health or the environment.

In conclusion of this section on alternatives, based on the available data, the previously mentioned human health and environmental effects related to the substances indicated by IFTH cannot be ignored. It is thus mandatory to perform a risk assessment before using these substances as potential alternatives to DMFu. On a more general perspective, in the frame of this restriction proposal, it is advised to identify alternative substances pertaining to the Product-type 9 'Fibre, leather, rubber and polymerised materials preservatives' which comply with the biocidal regulation and to perform a health and environmental risk assessment before producing and placing on the market articles which contain them. Also, as a general rule, control of physical parameters (such as humidity rate and temperature) and use of chemical substances which do not persist on the consumer article should be prioritized.

D. Justification for action on a Community-wide basis

As already mentioned in Section B.9.1.1, before implementation of EU Decision 2009/251/EC, several Member States had already adopted specific regulatory measures to address the health risks resulting from an exposure to DMFu:

- 1. France adopted a decree in December 2008²² which bans the import and the placing on the market of seating and footwear articles containing DMFu, for one year. It also asks for the recall of all seating and footwear if they, or their packaging, contain DMFu. No concentration limit is specified in this decree.
- 2. Belgium adopted a decree in January 2009²³ which bans the placing on the market of all products containing DMFu. It also asks producers and importers for the recall of all products which contain DMFu and for consumer information about the potential health risks. A product containing DMFu is defined as a product for which the presence of DMFu is indicated for instance on one or several pouches or as a product which has a concentration of DMFu greater than 0.1 mg/kg. This decree is applicable until March 15th 2010.
- 3. Spain adopted a resolution in December 2008²⁴ which bans DMFu in all products coming into contact with the skin. No concentration limit is specified in this decree.

The regulatory measures adopted in France, Spain and Belgium all differ in terms of types of regulated products, of concentration of DMFu and of duration of validity and will potentially result in a **heterogeneous management of the risks across the EU**.

Given the following points:

- The **severity of the risk**: skin lesions can be severe; sensitisation is an irreversible effect;
- The extent of the risk:

²² Ministry for the Economy, Industry and Employment, Decree of 4 December 2008 suspending the placing on the market of seats and footwear containing DMF from the market. JORF (French Official Journal), 10 December 2008, Text 17 of 108.

http://www.legifrance.gouv.fr/affichTexte.do?cidTexte=JORFTEXT000019900813&fastPos=10&fastRe gld=1063476742&categorieLien=cid&oldAction=rechTexte

²³ The Minister for Public Health and the Minister for Consumer Protection, Ministerial Decree concerning the prohibition of placing articles and products containing DMF on the market. *Belgisch Staatsblad/Moniteur belge* (Belgian Official Journal), 12 January 2009.

http://www.belspo.be/frdocfdd/DOC/pub/ad_av/2009/2009a10f.pdf

²⁴ Resolution of 22 December 2008 of the National Consumer Institute BOE (Spanish Official Journal) No 18, 21 January 2009, Sec. V-B, p. 5474.

http://www.boe.es/boe/dias/2009/01/21/pdfs/BOE-B-2009-1229.pdf

- The population affected is all potential consumers and, as such, it includes vulnerable sub-groups;
- People across all Member States may be exposed to the substance because of the wide spread of articles containing DMFu within the European Union;

It is necessary to take measures to ensure the protection of human health throughout the EU. It is therefore needed to harmonise the regulation across the Member States concerning the production and the placing on the market of articles containing DMFu: an action is then required at a EU level.

Concerning the market related consideration, ECHA (2007) advises the authority to ask the question: 'If no Community-wide action is taken but risks are addressed at the national level, will there be a distortion of the internal market?'. The answer to this question would certainly be 'yes'. Indeed, as indicated in the above paragraph, several Member States have already taken some measures about DMFu in products and they are all different concerning the allowed concentration of DMFu in the products, the types of products which are regulated and their duration of validity. Consequently, some imbalances and inequalities may arise because of these different regulations across the EU.

As a result, based on considerations related to health risks and to internal market, an action is required at the Community level concerning the production and the placing on the market of articles containing DMFu.

E. Justification why the proposed restriction is the most appropriate Community-wide measure

E.1 Identification and description of potential risk management options

E.1.1 Risk to be addressed – the baseline

As already mentioned previously in this report, risks which are targeted in this dossier relate to the placing on the market of articles containing DMFu. Types of articles are various: these can be furniture articles (like sofas, armchairs...), toys, clothes, shoes etc. **The use of such articles containing DMFu can result in skin sensitisation with symptoms such as contact dermatitis, following dermal exposure.**

The main exposure route is dermal contact and the population who faces the risks is constituted by all potential consumers across the EU.

No specific risks have been identified concerning the environment compartment.

The baseline situation is the situation in the absence of the proposed restriction or any other risk management option. This is the situation that is presently observed: risks related to DMFu containing products are managed by the EU Decision 2009/251/EC. Prolonged by Commission Decision 2010/153/EU, this Decision shall be applicable until March 15th 2011. According to Article 13 of Directive 2001/95/EC²⁵ of the Parliament and of the Council of 3 December 2001 on General Product Safety, "the decision shall be valid for a period not exceeding one year and may be confirmed,..., for additional periods non of which shall exceed one year".

If no other Community action is taken, Decision 2009/251/EC will have to be re-examined every year and one of the 2 following situations will occur:

1. Decision 2009/251/EC is confirmed and risks related to DMFu containing products will continue to be managed by this Decision.

²⁵ http://eur-lex.europa.eu/LexUriServ/LexUriServ.do?uri=OJ:L:2002:011:0004:0017:EN:PDF

2. Decision 2009/251/EC is not confirmed and risks related to DMFu containing products will be managed differently, depending on the national legislations in the different MS across the Community.

E.1.2 Options for restrictions

Conditions of the restriction

Formally transposed in Annex XVII, the proposed restriction is the following:

	<u> </u>			
Designation of the substance, of the	Conditions of restriction*			
group of substances or of the mixture				
Dimethylfumarate	1. Shall not be used in articles in concentration			
CAS 624-49-7	greater than 0.1 mg/kg.			
EC 210-849-0				
	2. Articles containing dimethylfumarate in			
	concentration greater than 0.1 mg/kg shall not			
	be placed on the market.			
* The limit value should permally relate to individual	The limit value should normally relate to individual articles, parts or materials that a complex article consists of			

* The limit value should normally relate to individual articles, parts or materials that a complex article consists of.

The restriction affects the use and the placing on the market of the articles. These terms are used according to the REACH definitions:

- <u>use</u> means any processing, formulation, consumption, storage, keeping, treatment, filling into containers, transfer from one container to another, mixing, **production of an article** or any other utilisation (article 3(24)).

- <u>placing on the market</u> means supplying or making available, whether in return for payment or free of charge, to a third party. Import shall be deemed to be placing on the market (article 3(12)).

- <u>supplier of an article</u> means any producer or importer of an article, distributor or other actor in the supply chain placing an article on the market (article 3(33)).

- <u>producer of an article</u> means any natural or legal person who makes or assembles an article within the Community (article 3(4)).

- <u>importer</u> means any natural or legal person established within the community who is responsible for import (article 3(11)).

- <u>import</u> means the physical introduction into the customs territory of the Community (article 3(10)).

Scope of the restriction

The restriction applies to all types of articles which contain DMFu.

See Article 3(3) of the REACH Regulation for "articles" definition: "objects which during production are given a special shape, surface or design which determines its function to a greater degree than do their chemical composition".

The concentration of 0.1 mg/kg should be considered for each individual part of the article. It is not a mean value for the whole article: when tests are performed on several samples from one article, the analytical results of each sample should be compared to the limit of 0.1 mg/kg. If a part has a DMFu concentration which exceeds this limit, it should be considered that the article is not allowed to be used or placed on the market.

Details on available analytical methods are given in section E.2.1.2.2.

About the sampling strategy, as the distribution of the concentration is supposed to be different depending on the articles, it is not possible to define a generic strategy that could apply to all articles. However, it is recommended that several samples are analysed for each article because of the heterogeneity of the DMFu concentration inside the article itself.

Derogation

No derogation is needed.

Timing

There is no delay needed for implementation since Decision 2009/251/EC prolonged by Decision 2010/153/UE already applies: the restriction shall apply as soon as Annex XVII of the REACH Regulation enters into force.

Other conditions

Consultation with stakeholders (described in part G) did not provide any relevant information and arguments on the need for any derogation. As described in Section G.2.1, industry actors who filled in the questionnaire which was sent to them indicated that Decision 2009/251/EC (which requires the same conditions of restriction as this proposal) had a "minimal impact" or "no obvious influence" on their activities and that there was no expected changes in volumes and applications in 2009 compared to 2008. They were also asked if they could foresee any way to improve implementation of this Decision and the answer was "no".

No specific concern was communicated by the stakeholders regarding this restriction proposal.

Possible other restriction options

Manufacturing of DMFu

The BPD regulates the placing of biocidal products on the market. As DMFu was not identified according to the regulation 1451/2007 in support of the BPD, DMFu is not authorised in EU for biocidal uses.

Concerning the manufacturing of DMFu intended for other uses, Member States have been consulted in order to get information on the quantities that are manufactured in their country. 21 answers were received: 9 indicated that the substance was not manufactured (in 2008 and 2009) in their country and 12 did not have this type of information.

Industry was also consulted. A questionnaire was sent to the 34 entities who had preregistered DMFu. 4 answers were received. Among these 4 answers, only one entity declared an activity of DMFu manufacturing, in the UK, of 21 kg in 2008 for a use as a laboratory chemical. According to this entity, one operator is exposed during the esterification of fumaric acid, and the general chemical industry measures are implemented with containment and personal protective equipment.

Considering the results of this consultation and the scope of the Biocidal Product Dirrective, an action on a Community-wide basis for the manufacturing of DMFu does not seem justified.

Import of DMFu

As this proposal aims to restrict the use and the placing on the market of articles containing DMFu, it is foreseen that DMFu will not be imported in the EU as it will not be possible to use it according to this restriction.

As part of the consultation, 7 Member States indicated that DMFu was not imported in their country, 13 did not have the information and one specified that about 2400 tons were imported in 2008 and about 950 tons in 2009. No information was obtained about the use of such high quantities of DMFu. As EU Decision 2009/251/EC prohibits products containing DMFu in more than 0.1 mg/kg from being placed on the market, it is questionable how the quantities are used in the frame of this regulation.

Although one Member State reported a high imported quantity, an action on a Communitywide basis for the import of DMFu does not seem justified.

Use of DMFu in mixtures

Mixtures containing DMFu for biocidal purpose are regulated by the BPD. However, mixtures containing DMFu for non-biocidal purpose, for example as a dessicant, are not covered by the BPD and may be placed on the EU market and used. The application of the restriction to mixtures could be therefore justified in theory.

However, during the preparation of the restriction dossier, no data related to non-biocidal mixtures containing DMFu has been collected. And no consumer exposure due to non-biocidal mixtures containing DMFU has been reported. Moreover, if DMFu is prohibited in biocidal products and in articles, as a consequence, the possible use of DMFu in non-biocidal mixtures is expected to disappear.

Considering these elements, an action on a Community-wide basis for the use of DMFu in mixtures does not seem justified.

NB: It should be noted that data collected during the prepration of this restriction dossier demonstrates that DMFu is also used as an active pharmaceutical ingredient in the treatment of psoriasis. In the case of a restriction on the use of DMFu in mixtures, it would be relevant to foresee a derogation to allow the use of DMFu for pharmaceutical applications in the respect of the specific legislation covering it.

Consequently, manufacturing and import of DMFu, and use of DMFu in mixtures are not part of the restriction proposal and no possible other restriction option was envisaged.

E.1.3 Other Community-wide risk management options than restriction

The aim of this part is to identify appropriate Community legislations (as it was shown in Section D that a Community-wide measure was justified) which are different from the REACH restriction process in order to address the risks identified in Section E.1.1.

No other EU legislation which may have the potential to reduce the identified risks was identified, even when looking at the non-exhaustive list proposed in ECHA (2007). The only relevant EU legislation is Directive 2001/95/EC. However, as explained in Section E.1.1, decisions adopted in the frame of this Directive shall be valid for a period not exceeding one year, whereas the aim of this restriction proposal is to be permanent.

It should be noted that according to the **current** Biocidal Directive, the placing on the market of articles treated with DMFu is not prohibited. However, the proposed restriction, if adopted, may be re-examined in the future, depending on future developments of the Biocidal Regulation which may prohibit the placing of the market of articles treated with unauthorized biocidal products.

Voluntary action by industry is not considered as an effective way of managing the targeted risks in this dossier. Indeed, the numerous RAPEX notifications of DMFu containing products testify of the non compliance with the Decision 2009/251/EC. Consequently, if some industrial actors do not comply with the existing legislation, a voluntary action does not seem to be suitable to address the identified risks. Moreover, the great variety of the sectors that are affected by the issue of DMFu (furniture, textile, toys etc.) seems to limit the feasibility of a voluntary action.

In the frame of the REACH Regulation, another mechanism for limiting the use of harmful substances is "Authorisation" (Title VII). Authorisation is applicable to substances of very high concern which are defined according to paragraphs (a) to (f) of Article 57 of the Regulation. Paragraphs (a) to (e) are not applicable to DMFu. Concerning paragraph (f), it is not very clear if DMFu may give rise to "equivalent concern" to the substances listed in points (a) to (e). For this reason and also because a complete ban of DMFu in all articles is justified according to the reasons exposed in the previous parts, the Authorisation process of the REACH Regulation does not seem appropriate for this proposed restriction.

E.2 Assessment of risk management options

In Section E.1.3, it was concluded that other Community-wide instruments are not realistic or effective to manage the health risks resulting from exposure to DMFu via the use of articles. Reasons are documented in Section E.1.3 and these instruments are not further assessed in Section E.2.

E.2.1 The proposed restriction

E.2.1.1 Effectiveness

According to REACH Annex XV, "the restriction must be targeted to the effects or exposures that cause the risks identified, capable of reducing these risks to an acceptable level within a reasonable period of time and proportional to the risks".

E.2.1.1.1 Risk reduction capacity

E.2.1.1.1.1 Changes in human health risks/impacts

The identified risks deal with exposure to DMFu in articles. The proposed restriction impacts the production and placing on the market of articles: consequently, it is clearly targeted to the identified risks.

The proposed restriction will reduce exposure to DMFu as the articles will not contain more than 0.1 mg/kg of this substance. It is expected that this limit of 0.1 mg/kg will allow an adequate control of the identified risks which are skin irritation and skin sensitisation. Indeed it was exposed in Section B.5.11 that 0.1 mg/kg could be considered as a no observed adverse effect level.

Before using alternatives (such as the ones which are proposed in Section C), actors will have to make sure that they do not pose any health risk.

Given the availability of alternatives and given the fact that DMFu is already prohibited at this concentration in products which are placed on the market, no delay is foreseen for the application of this restriction which should reduce the exposure to an acceptable level as soon as it is applicable.

E.2.1.1.1.2 Changes in the environmental risks/ impacts

No environmental hazard is related to DMFu, thus the restriction proposal is expected to have an impact only on human health.

Changes in environmental risks/impacts may result from the use of alternatives. In that sense, before using alternatives (such as the ones which are proposed in Section C), actors will have to make sure that they do not pose any environmental risk.

E.2.1.1.1.3 Other issues

Not relevant for this proposal.

E.2.1.1.2 Proportionality

E.2.1.1.2.1 Economic feasibility (including the costs)

As exposed in Section E.2.1.1.1, the proposed restriction is targeted to the identified risks (skin irritation and skin sensitisation) and it is not expected to affect uses or actors in the supply chain which are not associated with the identified risks. As already mentioned, pharmaceutical use of DMFu will not be affected by this proposal as it is targeted on articles. During the consultation process (detailed information on consultation can be found in Section G), actors were asked if they would foresee an impact of this restriction proposal on their activities. From the received answers, this proposal would not have any obvious influence. They were also consulted in order to provide possible ways for improving the implementation of the restriction: none of them submitted any proposal for this. The consulted actors did not mention any information regarding possible additional costs related to the restriction. Consequently, the proposed restriction seems to give a good balance between costs and benefits.

The actors should comply with the restriction as soon as it comes into force, i.e. as soon as Annex XVII of the REACH Regulation comes into force.

E.2.1.1.2.2 Technical feasibility

As indicated in Section C, several alternative substances may be used instead of DMFu after having assessed that they do not pose any health or environmental risk. There does not seem to be any technical difficulty to replace DMFu. **Moreover, the fact that many articles**

already placed on the market do not contain DMFu implies that alternatives to this substance are already currently used and that such substitution is technically and economically feasible.

E.2.1.1.2.3 Other issues

Not relevant for this proposal.

E.2.1.2 Practicality

E.2.1.2.1 Implementability

As explained in the previous parts, replacement of DMFu by other alternatives seems to be economically and technically feasible. Consequently, the actors should be capable in practice to comply with the restriction proposal. Furthermore, during the consultation process, the actors did not mention any potential difficulty in complying with the proposed restriction.

E.2.1.2.2 Enforceability

For enforcement purposes, it is recommended that the restriction contains a restriction limit so that enforcement authorities can set up an efficient supervision mechanism.

The proposed restriction limit is 0.1 mg/kg. Because of the non threshold effect (skin sensitisation) which is targeted in this proposal, a concentration of "0 mg/kg" would have been more relevant. However, in that case, no analytical method is able to indicate that no molecule of DMFu is present in the article: the restriction would not be enforceable. Consequently, such a concentration is not relevant and the 0.1 mg/kg limit is as low as possible considering the limits of quantification of the available analytical methods (and is also relevant on a health protection point of view as exposed in Section B.5.11). Different stakeholders involved in the measurement of DMFu in products were consulted in order to obtain information on the available analytical methods. Details of this consultation are given in Section G.5.

Table 15 summarises the relevant information regarding available methods to measure the DMFu concentration in products. These analytical methods were identified from different sources:

- An expert meeting on the analysis of DMFu in consumer products organised by DG SANCO (16th June 2009);

- Several laboratories which were identified by Internet searches (SGS, Eurofins, PFI);

- Information provided by members of the ECHA Forum, responsible for enforcement of the REACH Regulation.

Laboratory	Product analysed	Sampling	Extraction	Analysis	LOD (mg/kg)	LOQ (mg/kg)
Eurofins	Various materials	n.a.	Acetonitrile	GC-MS	0.03	0.1
SGS	Various materials	 Generally one sample taken per product, according to customer request. Recommendation of taking several samples for "big articles like sofas (one sample per face) The product is manually cut into pieces 	Solvent	GC-MS One analysis performed for each sample	0.03	0.1
PFI	Shoes Bags Textiles Leather Silica bags	On the different upper materials and lining materials of shoe and bags	- Methanol - Ultrasonic treatment	GC-MS	0.04	n.a.
VTT* (Finland)	Helmets Furniture	n.a.	Sample heated in a gas tight ampoule at 80°C for 30 min	Head Space GC-MS	0.003	n.a.
Intertek* (FR&DE)	Silica gel, textiles, leather	 Size of the sample: 3x3 mm, 1g Number of samples taken by article depends on the customer request. For sofas, 3 samples with a focus on the skin contact (sitting- area, leaning area and armrest). 	Grinding of the silica gel - Extraction with methanol - Ultrasonic treatment (70°C for 1 hour) - Filtration (PTFE filter)	GC-MS	0.05	0.1
CATAS* (IT)	Raw material for furnitures	 Size of the sample: about an A4 paper, 10g 3 samples per product 	 Grinding in liquid N₂ Soxhlet extraction with methanol (2 hours) Concentration of the sample 	GC-MS	0.05	0.15
DGCCRF * (FR)	Shoes, boots Seats, sofas Teddy bear	 Size of the sample: 2 or 3 g Sampling of 2 or 3 different parts of the article, with a focus 	 Extraction with ethanol BBS extraction (=soxhlet extraction for 30 min) 	GC-MS	0.02	0.1

Table 15: Available methods for the measurements of DMFu (non exhaustive list)

	Curtains Clothes Small bags	on the skin contact	- Filtration			
Health Institute Hradec Kralove * (CZ)	Textiles Leather	 Size of the sample: 2x10 mm, 0.1 g Small part was cut from the product 	Thermal desorption	GC-MS	0.1	n.a.
Instituto Nacional del Consumo* (ES)	Boots, shoes Silica gel	- Size of the sample (GC-MS): 0.2 to 0.4 g - Size of the sample (HPLC- DAD): 1g	GC-MS Heating of the sample (90°C for 30 min) <u>HPLC-DAD</u> - Extraction with methanol - Filtration (syringe filter) - SPE reverse phase	- GC-MS - HPLC-DAD	0.05 (HPLC- DAD)	0.15 (HPLC- DAD)
Instituto Superiore di sanita* (IT)	Silica gel	Size of the sample: 10g	 Extraction with acetonitrile Ultrasonic bath (60°C for 20min) Filtration (membrane filter) 	- GC-MS (SIM) - HPLC-DAD	0.02	<u>GC-MS (SIM)</u> 0.05 <u>HPLC-DAD</u> (10 μL loop) 0.1 <u>HPLC-DAD</u> (100 μL loop) 0.05
Central Chemistry laboratory of Health Protection Inspectorate of Estonia (EE)	Boots, shoes Textiles Silica gel	 Size of the sample (shoes, textiles): 5 g Size of the sample (silica gel): 1 g 	<u>Shoes, Textiles</u> - Extraction with H2O - Ultrasonic bath (30°C for 25 min) - Filtration (membrane filter) <u>Silica gel</u> - Extraction with methanol - Ultrasonic bath	HPLC-DAD	0.2	0.4

			- Filtration (membrane filter)			
Laboratory of the Federal Environment al Agency of Austria (AT)	Silicagel dry matrices, but the method should be applicable to other products and matrices	Size of the sample: 1 g (final volume is 5 mL) The number of samples taken per article depends on the homogeneity of the sample. For the moment, the method is used for determination of DMFu in silica gel drying bags. The content of the whole drying bag is used. After homogenization, 1 g is taken for the analysis.	An external surrogate standard is added followed by ultrasonic extraction using ethylacetate.	GC-MS	0.050	0.050
Available publication Lamas J.P. <i>et al.</i> (2009a)	Desiccant and anti-mould sachets	n.a.	 Grinding of the sample Extraction with methanol or ethyl acetate Ultrasonic bath (25 or 30°c for 5/10 min) Filtration 	GC-µECD	0.014	0.046
Available publication Lamas J.P. <i>et al.</i> (2009b)	Desiccant and anti-mould sachet	n.a.	 Extraction with ethyl acetate or methanol Ultrasonic bath (25°C or 50°C for 5/10 min) Filtration 	GC-MS	0.005	0.017
Available publication Narizzano R. <i>et al.</i> (2009)	Leather Silica gel	Sample size: 5 g	 Solid Phase Micro- extraction (SPME) with DVB/CAR/PDMS fibre Solid Phase Micro- extraction (SPME) with PDMS fibre 	Headspace GC-MS Headspace GC-MS	0.01	0.02
	Silica gel	Sample size: 5 g	- Extraction in acetone - Ultrasonic bath (10 min) - Filtration	Extraction GC-MS	0.01	0.04

Federal institute for Occupational Safety and Health – Division for Chemicals and Biocides Regulation	Same as Intertek method	Same as Intertek method	Sample extracted at room temperature in a matrix dilution without filtering	Same as Intertek method	n.a.	n.a.
Laboratory of the Food and consumer Product safety Authority (FCPSA) (NL)	Leather Textiles Silica gel	- Size of the sample: 3 g	Sample heated in a gas tight ampoule at 50°C for 30 min	Head-space GC-MS (headspace method comparable to the VTT method)	0.15	n.a.

*: For more details on the analytical method, see Annex F
n.a.: Not available

From the information available in Table 15, the unit which is used in all methods is the "mg/kg". The use of a unit in "mg/cm²" would allow the measurement of DMFu on the surface of the products. Indeed, as exposed in Section B.9.3.2.3, cross contamination of products might occur and it might result in a surface contamination of products. Such a unit in "mg/cm²" would then be relevant to measure this type of contamination. However, at the time of this restriction proposal, no analytical method is available for this type of measurement. Also, on a risk assessment point of view, it would not be possible to compare concentration values in "mg/cm²" to data from toxicological studies as all of them are expressed in "mg/kg" for the moment.

No standardised method is available yet, even though, according to CTC (Leather Technology Center) some work is ongoing at the EU level in the CEN TC/309 "Footwear" - WG2 "Footwear and environmental aspects". The objective of this work is the standardisation of a method to measure DMFu concentration in leather and fabrics. The method uses liquid-liquid extraction and GC-MS analysis. Its limit of detection is 0.1 mg/kg and its limit of quantification is of 0.3 mg/kg. According to CTC, a draft version of the proposed standardised method should be open for public comments during the first trimester of 2010. More information on the consultation of CTC can be found in Section G.5.7.

Commission Decision 2002/657/EC²⁶ of 12 August 2002 implementing Council Directive 96/23/EC²⁷ establishes criteria and procedures for the validation of analytical methods to ensure the quality and comparability of analytical results generated by official laboratories. This Decision may be used by the laboratories until a standardised method is available.

CTC reported that some analyses had been performed using the headspace technique and that, based on preliminary results, it could be possible that this method is not the most appropriate to DMFu measurement. An issue was raised by the CTC concerning leather samples which are usually dirty: it results in possible difficulties to obtain "clean" chromatograms.

BNITH (the Textile-Apparel Industry Standardisation Office) indicated that work of the CEN TC/309 WG2 will be used by the CEN TC/248 "Textiles and textile products" – WG26 "Textiles" to adapt the method to DMFu measurement in textiles.

Information provided in Table 15 shows that several methods are available to measure the concentration of DMFu in products. In order to be able to check the limit concentration of 0.1 mg/kg of DMFu, the limit of quantification of the analytical method should be equal or below 0.1 mg/kg. However, it is stressed out that they are several ways to calculate a limit of quantification and caution should be taken when comparing different LOQ.

Considering the sampling step, no precise information can be given about which parts of the article should be tested. Indeed, it was observed that the distribution of DMFu concentration within the article is not homogeneous: in some cases, the concentration is higher in depth than on the surface (e.g. the upholstery of some sofas is sometimes more contaminated than the fabric on the surface), in other cases, it is the contrary (e.g. the shoes' lining which is in contact with the skin is sometimes more contaminated than the depth of the shoe). For this reason, it is not possible to define any sampling method that could apply to all articles. However, it is recommended that several samples are analysed for one article because of the heterogeneity of the DMFu concentration inside the article itself. The concentration of 0.1 mg/kg for articles should be therefore considered for each individual part of the article. It is not a mean value for the whole article: when tests are performed on several samples from one article, the analytical results of each sample should be compared to the limit of 0.1 mg/kg. If a part has a DMFu concentration which exceeds this limit, it should be considered that the article is not allowed to be placed on the market.

²⁶ http://eur-lex.europa.eu/LexUriServ/LexUriServ.do?uri=OJ:L:2002:221:0008:0036:EN:PDF

²⁷ http://eur-lex.europa.eu/LexUriServ/LexUriServ.do?uri=CELEX:31996L0023:EN:HTML

The ECHA Forum was consulted in order to know if the Member States already have a reference method to measure DMFu in consumer products and if this concentration is routinely controlled. Table 16 summarises the answers that were received.

Table 16: Summary of information provided by Member States, via the Forum consultation, on the available methods used to control DMFu concentration in consumer products

MS	Is a reference method available?	Is DMFu concentration routinely controlled in consumer products?	Comments
DK	It is planned, but not decided which one yet.	No	An inspection project is planned in 2010.
ES	Yes, the one from the Instituto Nacional del Consumo.	Some tests are performed by the Instituto Nacional del Consumo.	The method is detailed in Table 15 and in Annex F.
GR	Not yet, but it is planned to use the one from DGCCRF (FR).	No	For the moment, no practical experience with samples taken from the market. DGCCRF method is described in Table 15 and in Annex F.
МТ	Yes, but not in Malta. Samples are sent to an accredited laboratory in Italy: CEFIT Srl.	Shoes samples and desiccant sachets were analysed for DMFu.	CEFIT SrI was contacted via e-mail in order to obtain more information on the method, but no answer was received.
SE	No, the enforcing authority for DMFu restriction, KEMI (Swedish Chemicals Agency), does not include a laboratory for chemical analysis.	Not yet. However a campaign is planned to analyze DMFu in jeans during autumn 2009.	2 commercial laboratories (Swerea and the University Hospital in Lund) carry out DMFu analyses.
EE	Yes, from the Central Chemistry Laboratory of Health Protection Inspectorate of Estonia.	Yes	The method is described in Table 15 and in Annex G.
FR	Yes, from DGCCRF	DMFu concentration is controlled in many consumer products	The method is described in Table 15 and in Annex F.
АТ	A method is available for silicagel dry matrices, but it should be applicable to other products and matrices	No information	The method is described in Table 15.
DE	The method commonly used is very similar to the one conducted by company Intertek (described in Table 15).	Random spot checks are conducted on producers/importers of shoes (focused on those of cheap shoes)	Imported new products are required to be certified as DMFu-free. As these certifications are not always reliable, random spot checks are conducted. Variations from the Intertek method are apparently due to an improved recovery rate. The major difference is that the sample is extracted at room temperature in a matrix dilution without filtering, instead of in methanol at 70°C. The method is detailed in Table 15

NL	laboratory of the Food and Consumer Product Safety Authority (FCPSA) which is comparable with the VTT	The DMFu composition of consumer products is only checked when there is a complain from a consumer: in this case, an investigation is done by the laboratory of the FCPSA.	Until now no DMFu was found in consumer products (answer received in December 2009).
----	---	--	---

From the information provided in Table 16, it appears that several Members States have already set up supervision mechanisms to control the DMFu concentration in articles. Consequently, **no specific difficulty related to enforceability of the restriction proposal is foreseen**.

E.2.1.2.3 Manageability

During consultation of stakeholders (industry actors, MSCAs, consumer groups and laboratories), some feedback was obtained about difficulties in understanding the limit value of 0.1 mg/kg proposed by the EU Decision 2009/251/EC. It was not clear whether this threshold was related to the whole article or to any part of this article. In order to make this restriction understandable to any affected party, it is emphasised that this concentration of 0.1 mg/kg is the maximum allowed concentration in any part of the article. For instance, if analyses are performed on four parts of an article and that results show that only one part has a DMFu concentration which exceeds 0.1 mg/kg, then the article should not be placed on the market.

With this clarification, the proposed restriction should be understandable to all affected parties.

The level of administrative burden for the actors concerned is not expected to be high as alternatives exist and are expected to be technically and economically feasible. Given the fact that analytical methods to measure DMFu concentration in products are already available, this restriction is also expected to be manageable for the authorities.

E.2.1.3 Monitorability

According to REACH Annex XV, it must be possible to monitor the results of the implementation of the proposed restriction. ECHA (2007) stipulates that monitoring may cover any means to follow up the effect of the proposed restriction in reducing the exposure.

E.2.1.3.1 Direct and indirect impacts

The evolution of the following indicators may provide an estimation of the effect of the restriction in reducing the exposure:

- Percentage of articles which have a DMFu concentration above 0.1 mg/kg
- Number of articles which have a DMFu concentration above 0.1 mg/kg
- Number of RAPEX notifications related to DMFu exceeding the limit value of 0.1 mg/kg

In order to provide such indicators, the measure of the DMFu concentration in articles which are placed on the market has to be monitored. To this end, several methods are presented in Table 15, in Section E.2.1.2.2. Stakeholders involved in this monitoring activity are authorities responsible for enforcement of the REACH restrictions and laboratories which will be in charge of performing the DMFu concentrations analyses.

Monitoring should be performed in every Member State.

It is highlighted that the first two indicators will probably be costly as they will require expensive market survey. Indicators will be chosen according to the resources that can be allocated to the monitoring of this measure. Concerning the indicator related to RAPEX notifications, it should be taken into account that analyses of the products may arise because of consumer complaints and, as such, analysed products may not be representative of the products on the markets.

ECHA (2007) advises to specify a frequency of monitoring. However, it is difficult to anticipate such a parameter as all Member States do not have the same resources that can be dedicated to this monitoring activity.

E.2.1.3.2 Costs of the monitoring

According to what was reported by a laboratory during the expert meeting on the analysis of DMFu in consumer products (organised by DG SANCO on June 16th 2009), the analysis time for measuring DMFu concentration in consumer products is about 24 hours. The "whole procedure" is estimated to take 5 days per sample and the cost varies between 70 to 150 euros per sample. However, it may be envisaged to process several samples at the same time in order to lower the necessary time per sample.

Two other laboratories were contacted and indicated the following costs: about 100 and 150 euros per sample.

E.2.1.4 Overall assessment of the proposed restriction

Key points of the restriction proposal are:

- The proposal is targeted to the identified risks i.e. skin irritation and skin sensitisation of consumers in all Member States. It is not targeted to protect against possible systemic adverse effects resulting from dermal or other exposure routes.
- The proposal is expected to lower the exposure to DMFu and to allow an adequate management of the identified risks.
- Given the economical and the technical feasibility of alternatives, the restriction shall be applicable as soon as amendment of Annex XVII of the REACH Regulation enters into force.
- No standardised method has been developed yet to determine DMFu concentration. However, several methods are available and are already used in different MS.
- The concentration of 0.1 mg/kg is the maximum allowed DMFu concentration in any part of the article: if several samples are analysed per article, the article should not be placed on the market if one of the samples has a DMFu concentration which exceeds 0.1 mg/kg.
- Several samples should be analysed when considering one article, because of the heterogeneity of the DMFu distribution within the article.
- The cost of a sample analysis can be expected to be about 150 euros per sample.
- Results of the implementation of this restriction may be monitored by measuring the DMFu concentration of articles which are placed on the market. Indicators such as "% of articles which have a DMFu concentration above 0.1 mg/kg" or "number of articles which have a DMFu concentration above 0.1 mg/kg" or "Number of RAPEX notifications related to DMFu exceeding the limit value of 0.1 mg/kg" can be used to assess the effects of the restriction proposal.

E.2.2 Restriction option 2

Not relevant for this proposal.

E.3 Comparison of the risk management options

Not relevant for this proposal.

E.4 Main assumptions used and decisions made during analysis

The restriction dossier was developed in a way which is as transparent as possible. Stakeholder consultation is fully reported, and so are the results of this consultation. The main assumption of this dossier concerns the 0.1 mg/kg threshold.

As explained in the previous parts, the clearest health effects related to exposure to DMFu are skin irritation and skin sensitisation. As the latter one is a non-threshold effect, it is impossible to determine a safe exposure level. Consequently, exposure to DMFu should be avoided whenever it is possible. However, for enforcement reasons, the concentration of DMFu cannot be restricted to "0" as no analytical method will be able to certify that no molecule of DMFu is present. For this reason, the 0.1 mg/kg threshold was set up in accordance with the limit of quantification of the available analytical methods. The relevance of this threshold from a human health perspective is confirmed by

toxicological studies as no patient had a positive reaction at this concentration in any of the available studies.

E.5 The proposed restriction(s) and summary of the justifications

Targeted risks in this restriction dossier are skin irritation and skin sensitisation resulting from dermal exposure to DMFu via articles such as sofas, shoes etc. The population who faces the risks is constituted by all potential consumers across the European Union. No specific risks have been identified concerning the environment compartment.

Formally transposed in Annex XVII, the proposed restriction is the following:

Designation of the substance, of the	Conditions of restriction*
group of substances or of the mixture	
Dimethylfumarate	1. Shall not be used in articles in concentration
CAS 624-49-7	greater than 0.1 mg/kg.
EC 210-849-0	
	2. Articles containing dimethylfumarate in concentration greater than 0.1 mg/kg shall not be placed on the market.

* The limit value should normally relate to individual articles, parts or materials that a complex article consists of.

The definitions of terms are the ones from the REACH Regulation and are specified in Section E.1.2.

As explained in Section E.1.3, no other Community-wide risk management option was found to appropriately manage the targeted risks of this restriction dossier.

Key points of the restriction proposal are:

- The proposal is targeted to the identified risks i.e. skin irritation and skin sensitisation of the consumers in all Member States. It is not targeted to protect against possible systemic adverse effects resulting from dermal of other exposure routes.
- The proposal is expected to lower the exposure to DMFu and to allow an adequate management of the identified risks.
- Given the economical and the technical feasibility of alternatives, the restriction shall be applicable as soon as amendment of Annex XVII of the REACH Regulation enters into force.
- No standardised method has been developed yet to determine DMFu concentration. However, several methods are available and are already used in different MS.
- The concentration of 0.1 mg/kg is the maximum allowed DMFu concentration in any part of the article: if several samples are analysed per article, the article should not be placed on the market if one of the samples has a DMFu concentration which exceeds 0.1 mg/kg.
- Several samples should be analysed when considering one article, because of the heterogeneity of the DMFu distribution within the article.
- The cost of a sample analysis can be expected to be about 150 euros per sample.
- Results of the implementation of this restriction may be monitored by measuring the DMFu concentration of articles which are placed on the market. Indicators such as "% of articles which have a DMFu concentration above 0.1 mg/kg" or "number of articles which have a DMFu concentration above 0.1 mg/kg" or "Number of RAPEX notifications related to DMFu exceeding the limit value of 0.1 mg/kg" can be used to assess the effects of the restriction proposal.

F. Socio-economic Assessment of Proposed Restriction

As presented in Section E.1.1 the objective of this restriction dossier is to turn permanent the EU Decision 2009/251/EC. The baseline situation is the one that is currently observed: risks related to DMFu containing products are managed by the EU Decision 2009/251/EC, prolonged by Commission Decision 2010/153/EU.

Consequently, the proposed restriction will turn permanent the business as usual situation. As indicated in Section A.2.2, this assumption has to be slightly nuanced however given the definition of "products" which is used in the Decision:

"Any product — including in the context of providing a service — which is intended for consumers or likely, under reasonably foreseeable conditions, to be used by consumers even if not intended for them, and is supplied or made available, whether for consideration or not, in the course of a commercial activity, and whether new, used or reconditioned" (Article 2(a) of Directive 2001/95/EC²⁸ on general product safety)

As already mentioned, this implies that the scope of the REACH restriction may be slightly wider than the one of EU Decision 2009/251/EC, as the Decision focuses on products which are intended for consumers. However, given the fact that DMFu was identified mostly in articles which are intended for consumers, it is not expected that this (small) difference in scope will result in major changes with the implementation of the REACH restriction.

Situation A: the proposed restriction is not adopted.

As EU Decision 2009/251/EC shall be applicable until March 15th 2011, if the proposed restriction is not implemented, Decision 2009/251/EC will have to be re-examined every year.

Consequently, one of the 2 following situations would occur:

1. Decision 2009/251/EC is confirmed and risks related to DMFu containing products will continue to be managed by this Decision.

2. Decision 2009/251/EC is not confirmed and risks related to DMFu containing products will be managed differently, depending on the national legislations in the Member States across the Community.

In the first case, the analysis should take into account impacts of re-examining every year the EU Decision 2009/251/EC. These impacts would consist mainly of human and economic resources that would be needed to organise meetings with the Committees in charge of re-examining the Decision: costs of meeting organisation, travel expenses, time and salaries of the participants to these meetings.

In the second case, impacts would have to take into account all the consequences of a non homogeneity of the legislation across the Community. Identified risks will be differently managed between Member States. Some will put in place a legislation and others will not. More, the scope of the national legislations will vary as it was the case before the adoption of EU Decision 2009/251/EC: the allowed concentration, the types of targeted products, the duration of the legislation will differ. These differences will probably result in imbalances and inequalities, distortion of the internal market and export/import difficulties.

Situation B: the proposed restriction is adopted

In case the proposed restriction is adopted, the present situation will be turned permanent. Consequently, the situation will not change once the proposed restriction is implemented (or may slightly change, considering the small extent of the scope indicated in the introduction of this section but which is not expected to have significant impacts).

As described in Section G.2.1, industry actors who filled in the questionnaire which was sent to them indicated that Decision 2009/251/EC had a "minimal impact" or "no obvious influence" on their activities and that there was no expected changes in volumes and applications in 2009 compared to 2008.

²⁸ http://eur-lex.europa.eu/LexUriServ/LexUriServ.do?uri=OJ:L:2002:011:0004:0017:EN:PDF

However, it should be highlighted that the adoption of the proposed restriction is not without any cost. Indeed, the whole process of submission of an Annex XV restriction dossier, of discussions at ECHA and of adoption by the Commission involves human and thus economic resources.

To sum up, it is concluded that no additional effort is expected from industry actors to implement and from the authorities to enforce the proposed restriction compared to the baseline situation. Moreover, costs of adoption of the proposed restriction may be considered as comparable to the ones which would result from confirmation of Decision 2009/251/EC every year. Based on this information, it does not seem appropriate to more precisely assess socio-economic impacts of the proposed restriction as they are not expected to be significantly higher than the ones of the baseline situation.

F.1 Human health and environmental impacts

F.1.1 Human health impacts Covered under Section E.

F.1.2 Environmental impacts Covered under Section E.

F.2 Economic impacts Covered under Section E.

F.3 Social impacts Not relevant for this proposal.

F.4 Wider economic impacts

Not relevant for this proposal.

F.5 Distributional impacts

Not relevant for this proposal.

F.6 Main assumptions used and decisions made during analysis Not relevant for this proposal.

F.7 Uncertainties

Not relevant for this proposal.

F.8 Summary of the benefits and costs

Not relevant for this proposal.

G. Stakeholder consultation

As advised in ECHA (2007), stakeholder consultation took place early during the elaboration of the dossier: the consultation process started within 2 months after notification to the registry of intention.

The following sections present the interested parties who have been contacted. The aims of the consultation were to inform the stakeholders of the elaboration of a restriction dossier for DMFu in articles and to give them an opportunity to provide useful information to the development of the dossier.

G.1 Member States

A questionnaire has been sent to the REACH Competent Authority of all Member States in order to gather information on the number of registered cases of skin contact dermatitis linked to DMFu in other MS and in order to have data on the quantities of the substance which are manufactured, imported and exported. The questionnaire is provided in Annex A. 21 answers were received and are summarised in Table 17 and in Table 18.

MS	Date	Nb of cases of skin contact dermatitis	Link with DMFu	Specific comments
DE ^(a)	Feb 09	1	certain	RAPEX notification
	Apr 09	1	certain	
	Nov 08	1	certain	
IT	Mar 09	1	certain	
	May 09	1	certain	
	Jan 09	0		
	Feb 09	0		
	Mar 09	0		
CY	Apr 09	0		
	May 09	0		
	June 09	0		
	July 09	0		
NL	2009		1 certain	Cases of skin contact dermatitis are not centrally registered in the NL. DMFu is only tested after suspected skin contact, not routinely
	Jan 09	0	0	
	Feb 09	0	0	
	Mar 09	0	0	
BG	Apr 09	0	0	
	May 09	1	0	
	June 09	1	0	
	July 09	1	0	
MT	No data			
	2006	71389	not reported	
SK	2007	76653	not reported	
	2008	63332	not reported	
SE				In Sweden there is no systematized reporting program of skin contact dermatitis. Due to that, we do not have the information requested concerning numbers of reported cases. However, single physicians and consumers have reported cases of skin contact dermatitis that have been possible to link to exposure of DMFu. That information was mainly reported the second half of 2008.
FI	July 06	1	unknown	
	Nov 06	1	unknown	
	Dec 06	1	unknown	
	Feb 07	3	unknown	
	Mar 07	20	unknown	
	Apr 07	5	unknown	

Table 17: Summary of information provided by MSCAs on the registered cases of skin contact dermatitis and the possible links with exposure to DMFu

July 07 1 unknown Jel 07 1 unknown IE No data Image: Construction of the second secon		May 07	2	unknown	
IE No data LU No data LU No data UK The UK does not centrally hold the figures that were asked. Late 2007, certain retailers selling leather fumiture began to receive complaints regarding skin rashes. One retailer informs 30,000 customers of product recall. In March 2009, a class action of around 4,000 complainants was presented to the high court. IEE There is no complains on contact dematitis from DMFu since 01.05.2009, the Member State does not have information on this matter in the previous period. IV No data There is no complains on contact dematitis from DMFu since 01.05.2009, the Member State does not have information on this matter in the previous period. IV No data In contain in 1 case unknown in 1 case Aug 09 1 unknown in 1 case Aug 09 1 unknown in 2500 July 09 2 certain in July 09 GR No data In 2008, the Office of Competition and Consumer Protection, the central autority which carries out proceedings concerning general product safety analyzed two cases in regard to products treated by DMF: PL In 2008, the Office of Competition and Consumer Protection, the central autority which carries out proceeded by DMF: PL In 2008, the Office of Competition and Consumer In Poland the problem concerned the six kinds of furthure in quantit					
LU No data The UK does not centrally hold the figures that were asked. UK Late 2007, certain retailers selling leafter furniture began to receive complaints regarding skin rashes. One retailer informs 30,000 customers of product recall. In March 2009, a class action of around 4,000 complainants was presented to the high court. EE There is no complains on contact dermatilis from DMFu since 01.05,2009, the Member State does not have information on this matter in the previous period. LV No data		July 07	1	unknown	
UK The UK does not centrally hold the figures that were asked. Late 2007, certain retailers selling leather furniture began to receive complaints regarding skin rashes. One retailer informs 30,000 customers of product recall. In March 2009, a class action of around 4,000 complainants was presented to the high court. EE There is no complains on contact dermatitis from DMFu since 01.05.2009, the Member State does not have information on this matter in the previous period. LV No data RO No data RO No data RO No data RO No data Q09 1 Aug 09 1 Jan to jato (patch tested in DK) 1 certain in 1 case unknown Jan to jato (patch tested in DK) 1 certain in july 09 GR No data PL Vo data PL Lobach tested in DK) 1 certain in July 09 Jan to jato (patch tested in DK) 1 certain in july 09 2.5000 GR No data In 2008, the Office of Competition and Consumer Protection, the central authority which carries out proceedings concerning general product safety analyzed two cases in regard to product safety analyzed two cases in regard to product safety analyzed two cases of damage to the health of consumers. In Poland the problem concerned tesix kinds of furniture in quan	IE	No data			
UK that were asked. Late 2007, certain retailers selling leather furniture began to receive complaints regarding skin rashes. One retailer informs 30,000 customers of product recail. In March 2009, a class action of around 4,000 complainants was presented to the high court. EE There is no complains on contact dermatitis from DMFu since 01.05.2009, the Member State does not have information on this matter in the provious period. LV No data RO No data Quily 09 2 certain in 1 case unknown in 1 case HU July 09 2 certain in 1 case unknown in 1 case MK 2008 25.000 1 certain July 09 1 unknown July 09 1 certain in July July 09 1 certain GR No data In 2008, the Office of Competition and Consumer Protection, the central authority which carries out proceedings concerning general product stelety analyzed two cases in regard to products reated by Conformam Folka Sp. z o. O. Polish representative of Conforama informed, that the turniture produced in China could be a cause of damage to the health of consumers. In Poland the problem concerned the six kinds of furniture in quantity of 428 units. 2. The footwaar imported by "SkIPO" Polish company (Husarska Str. 29, 02-489 Warsawi from China (Zhejiang Hongsun Shoes Co Lti. Liming Zheo Sk. Wenzhou). The Office received information from two consumers that wearing the footwear caused symptoms which required medical treatment. The problem concerned the six kinds of furniture in quantity of 176 pair. In mentioned products, the presence of DMF was confirmed.	LU	No data			
EE from DMFu since 01.05.2009, the Member State does not have information on this matter in the previous period. LV No data RO No data RO No data HU July 09 2 Aug 09 1 unknown in 1 case unknown in 1 case DK 2008 25.000 (patch tested in DK) 1 certain July 09 (patch tested in DK) 09 GR No data 09 FR No data In 2008, the Office of Competition and Consumer Protection, the certain authority which carries out proceedings concerning general product safety analyzed two cases in regard to products treated by DMF: 1. Furriture imported by Conforama Polska Sp. z o. Polish representative of Conforama informed, that the fumiture produced in China could be a cause of damage to the health of consumers. In Polish company (Husarska Str. 29, 02-489 Warsaw) from China (Zhejiang Hongsun Shoes Co Ltd. Liming Zhe 58, Wenzhou). The Office received information from two consumers that wearing the footwear caused symptoms which required medical treatment. The problem concerned female winter footwear "Sergio Leone" (trademark 967-1, 967-2) in quantity of 1176 pair. In mentioned products, the presence of DMF was confirmed.	UK				that were asked. Late 2007, certain retailers selling leather furniture began to receive complaints regarding skin rashes. One retailer informs 30,000 customers of product recall. In March 2009, a class action of around 4,000 complainants was presented to the
SI No data RO No data HU July 09 2 certain in 1 case unknown in 1 case unknown DK 2008 25.000 (patch tested in DK) 1 certain July 09 (patch tested in DK) 1 certain July 09 GR No data In 2008, the Office of Competition and Consumer Protection, the central authority which carries out proceedings concerning general product safety analyzed two cases in regard to products treated by DMF: 1. Furniture imported by Conforman Polska Sp. z o.o. Polish representative of Conforman informed, that the furniture produced in China could be a cause of damage to the health of consumers. In Poland the problem concerned the six kinds of furniture in quantity of 428 units. 2. The footwear imported by "SKIPO" Polish company (Husarska Str. 29, 02-489 Warsaw) from China (Zhejiang Hongsun Shoes Co Ltd. Liming Zone 58, Wenzhou). The Office received information from two consumers that wearing the footwear caused symptoms which required medical treatment. The problem concerned female winter footwear "Sergio Leone" (trademark 967-1, 967-2) in quantity of 176 pair. In mentioned products, the presence of DMF was confirmed.	EE				from DMFu since 01.05.2009, the Member State does not have information on this
RO No data HU July 09 2 certain in 1 case unknown in 1 case unknown DK 2008 25.000 1 certain Jan to 12.500 1 certain in July 09 09 GR No data In 2008, the Office of Competition and Consumer Protection, the central authority which carries out proceedings concerning general product safety analyzed two cases in regard to products treated by DMF: PL In 2008, the Office of Competition and Consumer Protection, the central authority which carries out proceedings concerning general product safety analyzed two cases in regard to products treated by DMF: PL In 2008, the Office of Competition and Consumer Protection, the central authority which carries out proceedings concerning general product safety analyzed two cases in regard to products treated by DMF: PL In Euritre imported by Conforama Polska Sp. z o. Dolish representative of Conforama informed, that the furniture produced in China could be a cause of damage to the health of consumers. In Poland the problem concerned the six kinds of furniture in quantity of 428 units. PL Energinal floated stress symptoms which required medical treatment. The problem concerned by "SKIPO" Polish company (Husarska Str. 29, 02-489 Warsaw) from China (Zhejiang Hongsun Shoes Co Ltd. Liming Zone 58, Wenzhou). The Office received information from two consumers that wearing the footwear caused symptoms which required medical treatment. The problem concerned female winter footwear "Sergio Leone" (trademark 967-1, 967-2) in quantity of 1176 pair. In mentioned	LV	No data			
HU July 09 2 certain in 1 case unknown in 1 case unknown DK 2008 25.000 (patch tested in DK) 1 certain Jan to July 09 12.500 1 certain in July 09 1 GR No data In 2008, the Office of Competition and Consumer Protection, the central authority which carries out proceedings concerning general product safety analyzed two cases in regard to product streated by DMF: PL In Summary 1000 In Summary 1000 PL In Plant In Plant In Plant In Plant In Plant PL In Plant In Plant PL In Plant In Plant In Plant In Plant In Plant In Plant In Plant In Plant In Polont In Plant In Plant <td< td=""><td>SI</td><td>No data</td><td></td><td></td><td></td></td<>	SI	No data			
HU July 09 2 unknown in 1 case Aug 09 1 unknown DK 2008 (patch tested in DK) 1 certain Jan to 12.500 1 certain in July 09 GR No data 09 1 consumer Protection, the central authority which carries out proceedings concerning general product safety analyzed two cases in regard to products treated by DMF: PL In 2008, the Office of Competition and Consumer Protection, the central authority which carries out proceedings concerning general product safety analyzed two cases in regard to products treated by DMF: PL In 2008, the Office of Competition and Consumer Protection, that the furniture imported by Conforama Polska Sp. z o.o. Polish representative of Conforama informed, that the furniture produced in China could be a cause of damage to the health of consumers. In Poland the problem concerned the six kinds of furniture in quantity of 428 units. PL In 2008, the Office received information from two consumers that wearing the footwear Sept 08 12 5 plausible	RO	No data			
DK 2008 25.000 (patch tested in DK) 1 certain Jan to 12.500 1 certain in July 09 1 certain in July 09 GR No data In 2008, the Office of Competition and Consumer Protection, the central authority which carries out proceedings concerning general product safety analyzed two cases in regard to products treated by DMF: 1. Furniture imported by Conforama Polska Sp. z o.o. Polish representative of Conforama informed, that the furniture produced in China could be a cause of damage to the health of consumers. In Poland the problem concerned the six kinds of furniture in quantity of 428 units. 2. The footwear imported by "SKIPO" Polish company (Husarska Str. 29, 02-489 Warsaw) from China (Zhejiang Hongsun Shoes Co Ltd. Liming Zone 58, Wenzhou). The Office received information from two consumers that wearing the footwear caused symptoms which required medical treatment. The problem concerned female winter footwear "Sergio Leone" (trademark 967-1, 967-2) in quantity of 1176 pair. In mentioned products, the presence of DMF was confirmed. FR ^(b) Sept 08 12 5 plausible 5 doubtful	HU	July 09	2		
DK 2008 (patch tested in DK) 1 certain Jan to July 09 12.500 1 certain in July 09 09 GR No data In 2008, the Office of Competition and Consumer Protection, the central authority which carries out proceedings concerning general products freated by DMF: I Function of the problem concerned the function of the problem concerned the function of the problem concerned the six kinds of furniture inquantity of 428 units. PL FR In 2008 The footwear imported by "SKIPO" Polish company (Husarska Str. 29, 02-489 Warsaw) from China (Zhejiang Hongsun Shoes Co Ltd. Liming Zone 58, Wenzhou). The Office received information from two consumers that wearing the footwear caused symptoms which required medical treatment. The problem concerned female winter footwear "Sergio Leone" (trademark 967-1, 967-2) in quantity of 1176 pair. In mentioned products, the presence of DMF was confirmed. FR ^(b) Sept 08 12 5 plausible 5 doubtful		Aug 09		unknown	
July 09 (patch tested in DK) 09 GR No data In 2008, the Office of Competition and Consumer Protection, the central authority which carries out proceedings concerning general product safety analyzed two cases in regard to products treated by DMF: Furniture imported by Conforama Polska Sp. z o.o. Polish representative of Conforama informed, that the furniture produced in China could be a cause of damage to the health of consumers. In Poland the problem concerned the six kinds of furniture in quantity of 428 units. The footwear imported by "SKIPO" Polish company (Husarska Str. 29, 02-489) Warsaw) from China (Zhejiang Hongsun Shoes Co Ltd. Liming Zone 58, Wenzhou). The Office received information from two consumers that wearing the footwear caused symptoms which required medical treatment. The problem concerned female winter footwear "Sergio Leone" (trademark 967-1, 967-2) in quantity of 1176 pair. In mentioned products, the presence of DMF was confirmed. FR^(tb) Sept 08 12 5 plausible 5 doubtful	DK		(patch tested in DK)		
GR No data In 2008, the Office of Competition and Consumer Protection, the central authority which carries out proceedings concerning general product safety analyzed two cases in regard to products treated by DMF: I. Furniture imported by Conforama Polska Sp. z o.o. Polish representative of Conforama informed, that the furniture produced in China could be a cause of damage to the health of consumers. In Poland the problem concerned the six kinds of furniture in quantity of 428 units. PL PL PL Variable FR ^(b) Sept 08 12 5 plausible 5 doubful				-	
PLConsumer Protection, the central authority which carries out proceedings concerning general product safety analyzed two cases in regard to products treated by DMF: 1. Furniture imported by Conforama Polska Sp. z o.0. Polish representative of Conforama informed, that the furniture produced in China could be a cause of damage to the health of consumers. In Poland the problem concerned the six kinds of furniture in quantity of 428 units. 2. The footwear imported by "SKIPO" Polish company (Husarska Str. 29, 02-489 Warsaw) from China (Zhejiang Hongsun Shoes Co Ltd. Liming Zone 58, Wenzhou). The Office received information from two consumers that wearing the footwear caused symptoms which required medical treatment. The problem concerned female winter footwear "Sergio Leone" (trademark 967-1, 967-2) in quantity of 1176 pair. In mentioned products, the presence of DMF was confirmed.FR ^(b) Sept 08125 plausible 5 doubtful	GR				
FR ⁽⁰⁾ Sept 08 12 5 doubtful					Consumer Protection, the central authority which carries out proceedings concerning general product safety analyzed two cases in regard to products treated by DMF: 1. Furniture imported by Conforama Polska Sp. z o.o. Polish representative of Conforama informed, that the furniture produced in China could be a cause of damage to the health of consumers. In Poland the problem concerned the six kinds of furniture in quantity of 428 units. 2. The footwear imported by "SKIPO" Polish company (Husarska Str. 29, 02-489 Warsaw) from China (Zhejiang Hongsun Shoes Co Ltd. Liming Zone 58, Wenzhou). The Office received information from two consumers that wearing the footwear caused symptoms which required medical treatment. The problem concerned female winter footwear "Sergio Leone" (trademark 967-1, 967-2) in quantity of 1176 pair. In mentioned products, the presence of
	FR ^(b)	Sept 08	12	5 doubtful	

Oct 08	9	1 certain 6 plausible 1 doubtful 1 null	
Nov 08	49	11 certain 1 probable 25 plausible 9 doubtful 3 null	
Dec 08	38	11 certain 4 probable 19 plausible 3 doubtful 1 null	
Jan 09	12	1 certain 7 plausible 4 doubtful	

^(a) Germany specified that the provided information comes from the RAPEX notifications. As a result, it does underestimate the total number of cases of contact dermatitis. ^(b) The dates mentioned in this table correspond to the dates on which the cases were reported to the

Poison Control Centers.

Table 18: Summary of information provided by MSCAs on the quantities of DMFu which are manufactured, imported and exported

MS	Year	Manufacture (tons)	Import (tons)	Export (tons)	Comments
DE	No data				
	2008	0	2363.565	1531.848	
IT	Jan to June 09	0	935.156	755.769	
CY	2008	0	0	0	
	2009	0	0	0	
NL ⁽¹⁾	2009 (and probably also 2008)	0	0	0	1,5 kg of DMFu was sold to pharmacists in order for them to prepare 'in-house' medicines. 100 packages were sold in 2007, 93 in 2008 and 33 during the period January-June 2009
BG	No data				
MT	No data				
	2008	0	0	0	
SK	Jan to Aug 09	0	0	0	
SE	2007	0	Imported only as part of imported articles ⁽²⁾	0	Possible applications: furniture like sofa and chairs, riding caps/helmets, boots and shoes, toys
FI	2009	0	0	0	There is no knowledge of DMFu being or having been produced in Finland, nor of any mixtures containing DMFu being on the market. According to FI, there still are several manufacturers of DMFu outside Europe, and the substance is available through their sales organisations. There does not seem to be import of DMFu from outside the EU.

IE	No data				
LU	No data				
UK	No data				
EE		0	Cf comment	0	No detailed information is available on the quantities of DMFu. The question is still under investigation. DMFu is imported mainly in articles. Health Protection Inspectorate and Consumer Protection Board take necessary measures to take samples for laboratory testing of DMFu.
LV	No data				
SI	No data				
RO	No data				
HU	Jan to Aug 09	0	Unknown	0	
DK	2008	0	0	0	The answer covers the substance as a biocide and not as a part of treated articles.
GR					According to the knowledge of the Hellenic Association of Chemical Industries, DMFu is not used in the production of consumer products.
PL	No data				
FR	No data				

⁽¹⁾ This MSCA indicated that 1.5 kg of DMFu was sold to pharmacists in order for them to prepare 'inhouse' medicines. 100 packages were sold in 2007, 93 in 2008 and 33 during the period January-June 2009.

⁽²⁾ Possible applications were mentioned: furniture like sofa and chairs, riding caps/helmets, boots and shoes, toys.

No information could be obtained on the possible uses of the imported quantities of DMFu in Italy.

G.2 Industry

G.2.1 Entities which have-preregistered DMFu

A questionnaire has been sent by the French Ministry of Environment to each entity who had pre-registered DMFu. The questionnaire is provided in Annex B. Four entities answered to this questionnaire; their answers are summarised in Table 19.

Entity	Entity 1	Entity 2	Entity 3	Entity 4
Country	UK	-	-	UK
Activity	Importer of DMFu from China	Importer of DMFu	-	Producer of DMFu
Quantity	<100kg	-	-	21 kg
Applications	Preservative - Sells DMFu to textile industry	-	-	Laboratory chemical

Table 19: Summary of the information provided by DMFu pre-registrants

If manufacturer of DMFu, explanation of the process of production	-	-	-	Esterification of fumaric acid; one operator exposed at any time. General chemical industry safety measures with containment and PPE
Expected changes in volumes and applications in 2009?	No	-	-	No
Is DMFu still efficient at concentrations <0.1mg/kg?	Yes	-	-	-
Foreseen impact of the EU Decision 2009/251/EC?	No obvious influence	-	-	Sold as a laboratory chemical, so minimal impact
Is there an envisaged way to improve the implementation of the EU Decision 2009/251/EC?	No	-	-	No
Would the impacts of a total ban different from the ones of the EU Decision 2009/251/EC?	Yes	-	-	No
Comments	-	-	Does not manufacture DMFu for inclusion in articles. The substance was manufactured in quantities < 1 ton per year for use as a pharmaceutical intermediate	-

(This table presents information that was received from some DMFu pre-registrants. It was not verified.)

'-' is for 'missing data'.

G.2.2 Producer of Fumaderm®

Fumaderm® is a pharmaceutical commercial product, available in Germany, in Switzerland and in the Netherlands for the treatment of psoriasis. It contains DMFu in association with monoethyl fumarate salts (CCTV (2009)). The producer of this pharmaceutical, Biogen Idec, indicated that DMFu's manufacture was not part of his activities and he provided the coordinates of his supplier.

G.2.3 Manufacturer of DMFu used in Fumaderm®

The supplier of Biogen Idec for DMFu is a manufacturer which is localised in Switzerland. 2.5 tons of DMFu were manufactured in 2008 for pharmaceutical use and 0.1 tons were exported for research use. The quantity for pharmaceutical use is expected to increase by 50% in 2009, whereas the quantity for research use is expected to remain the same. About 15 to 20 persons are involved in the manufacturing of DMFu. Workers are protected by Fresh Air Hoods and they wear Tyvek F protective suits with protective masks for short exposures. This DMFu supplier does not expect EU Decision 2009/251/EC to have an impact on his activities.

G.2.4 Textile federations

As "Entity 1" declared that DMFu was sold to textile industry, two different federations have been contacted via a questionnaire (provided in Annex H) to obtain information on the use of DMFu in the textile sector: the European Trade Union Federation Textiles, Clothing and

Leather (ETUF-TCL) and the French Union of Textile Industries. One response has been received from ETUF-TCL indicating that they do not have any information on the quantities and the applications of DMFu in textile industry and proposing to gather information on the possible occupational pathologies related to this substance and on the possible alternatives. ETUF-TCL also provided the publication of Foti C. *et al.* (2009).

The French institute for textile and clothing (IFTH) has also been contacted in order to obtain information on possible available alternatives to DMFu for textile and leather applications. IFTH indicated several substances which all pertain to 'Product-type 9: fibre, leather, rubber and polymerised materials preservatives'. The institute mentioned that it is not necessary to use a substance which has antibacterial and fungicide properties as strong as the ones of DMFu. Indeed, for textile applications, it is needed to limit the proliferation of microorganisms (static activity), but it is not necessary to kill them completely (as does DMFu). IFTH proposed among possible notified substances, the following ones (non exhaustive list) that are used by impregnation: quaternary ammonium compounds (with a silvl function), PHMB (Polyhexamethylene biguanide) and triclosan. IFTH specified that in order to prevent the development of micro-organisms, other alternatives should be studied, such as physical means to control to control humidity and temperature during transport and storage. These substances are used by impregnation of the textile or of leather. IFTH mentioned that these substances should resist to washes and to transport, in normal conditions of temperature (fastness of treatment in transportation conditions must be nevertheless carefully checked for each support of Group 2 type 9: fibre, leather, rubber and polymerised materials).

G.2.5 Industrial actors using alternatives to DMFu

Two other industrial actors have been contacted, via direct e-mails, as they were identified in published articles²⁹ as using alternatives to DMFu. One of them, a major Italian producer of furniture articles declared that his products are not treated against mould with DMFu. He indicated that no deterioration was observed during transport and storage because transport lasts maximum 5 weeks and because the products are enveloped with a polyethylene (PE) film which protects them against humidity. Consequently, PE films producers were contacted (see Section G.2.6).

No answer was received from the second actor.

G.2.6 Producers of polyethylene films

A French producer of polyethylene films was identified via internet search. This producer was contacted in order to get information on the PE films which could be used for packaging applications. Table 20 presents the costs of such products.

					Pric	e of the	linear r	neter in	the ava	ilable w	idth (in	euros)			
Available w	vidths (m)	1	1.5	2	2.1	2.5	3	3.2	3.5	4	4.2	5	5.5	6	7
Thickness (mm)	Reel surface														
0.03-0.04	About 1700 m ²	0.30	0.40	0.50			0.75								
0.06-0.07	About 800 m ²			0.90			1.50			1.70	2.10			3.00	
0.08-0.10	About 600 m ²					1.70			2.40			3.40			4.80
0.13-0.15	About 380 m ²				2.30			3.20			4.20			6.10	
0.17-0.19	About 300 m ²							4.30			5.60		7.60		
0.28-0.30	About 180 m ²									8.30		10.30			

Table 20: Example of costs of polyethylene films

²⁹

http://www.leathermag.com/news/printpage.php/aid/13785/Dimethyl_fumarate__DMF__product_ban_ and_recall.html (accessed on November 06th 2009)

http://www.leathermag.com/news/fullstory.php/aid/13872/Natuzzi_banned_DMF_before_EU.html (accessed on November 06th 2009)

From a quick Internet search, the Top 10 of PE film extruders in Europe in 2003 has been identified and it is presented in Table 21.

	Company name	Head office location	Position in 2000	Change
1	British Polythene Industries	UK	1	←→
2	Rheinische Kunststoffwerke	Germany	3	1
3	Trioplast Industrier	Sweden	2	\mathbf{h}
4	Armando Alvarez	Spain	4	←→
5	Manuli	Italy	7	1
6	SP Metal	France	8	1
7	Bischof + Klein	Germany	6	↓ ↓
8	Plastotecnica	Italy	14	1
9	Nordenia	Germany	5	Ý
10	Barbier	France	12	^

Table 21: Top 10 of PE film extruders in Europe in 2003³⁰

From the top 10 PE film extruders presented in Table 21, the first 3 actors were contacted via e-mail in order to obtain information on possible types of PE films to use in order to protect articles against humidity during transport and storage, on the characteristics of such products (physico-chemical information, possible health and environmental hazards etc.), their costs, their availability.

One answer has been received from British Polythene Industries (BPI) who mentioned that PE films are widely used in the sector of furniture. However this type of envelop is used for stopping dirt or dust from getting on the articles. In order to prevent mould from forming inside the cover, BPI explained that it is necessary to exclude air from the package, which is not realistic for such articles according to them. Indeed, it would be necessary to use polyethylene/nylon laminated films (as nylon would stop permeability) and then to withdraw the air so that the film is in contact with the article. Because of the complexity and the price of such a process, it does not seem realistic for such articles. According to BPI, the biggest supplier of PE films/bags to the UK furniture industry, polymer films are not suitable as an alternative to DMFu.

From this consultation, it seems that the PE films which are used by the Italian producer of furniture (see Section G.2.5) are not responsible for the protection of their articles, and that another process is used instead. However, it was not communicated.

Three other PE films producers were identified by Internet searches and were contacted with the same objective. No answer was received.

G.2.7 Industry federations

Five industry federations have been contacted via an official letter in order to have information about:

- The type of articles which may contain DMFu;

- The process involved when treating articles with DMFu;

- The potential strategy adopted by the federation in order to control the presence of DMFu in imported articles;

- The strategy adopted by the federation for the elimination of the contaminated articles;

- The possible search for DMFu homologues in articles;

- The possible alternatives used instead of DMFu;

- The possible implementation of measures intended to protect workers who are in charge of collecting and disposing the contaminated articles.

The contacted federations were:

• the French institute for textile and clothing (IFTH),

³⁰ http://www2.amiplastics.com/PressReleases/newsitem.aspx?item=1000033

- the French Furniture Trade Association (FNAEM),
- the French Leather Technology Center (CTC),
- the French Union of Textile Industries (UIT) even though it had already been contacted as exposed in Section G.2.4,
- the National Union of French Furniture Industries (UNIFA).

An answer was received from the five federations. Both UNIFA and CTC had already been approached during a meeting organised by AFNOR (see Section G.5.6) and IFTH had also been solicited in order to provide information on alternatives (see Section G.2.4).

<u>UNIFA</u>

UNIFA indicated that its members who produce seating articles do not use DMFu or its homologues even in articles which are exported. UNIFA mentioned that its members were alerted in October 2008 that it was imperative for them to make sure that their suppliers did not use DMFu in their products. According to UNIFA, several of its members who import articles from China or from countries of South-East Asia have had their articles tested and all results were negative.

<u>CTC</u>

The Leather Technology Center (CTC) provides quality control for footwear and leather goods. According to CTC, DMFu is not used in the leather industry and the encountered health risks result from the misuse of this substance in countries of South-East Asia. CTC mentions that DMFu has been used not only in sachets with anti-humidity and biocidal properties but that it has also been directly sprayed on articles, or in the containers transporting the articles. The second assumption concerning the possible use of DMFu results from the fact that higher DMFu concentrations have been measured in the outer parts of articles (shoes) compared to the inner parts.

Concerning DMFu homologues, CTC did not analyse them and it indicates that they do not seem to pose any problem on the market. About possible substitution, CTC specifies that DMFu was replaced, for its biocidal properties, by other "conservative packs", but no information on the composition of these packs was included. Finally, CTC highlights that two employees who were in charge of receiving potentially contaminated samples felt "unwell with dermal and respiratory symptoms". Following these health troubles, CTC implemented a procedure for dealing with such products: work was performed under a hood, wearing protective personal equipment such as gloves, clothes and a respiratory mask.

CTC reports that some "Micro Pak" strips have appeared on the market and that they have "fongicid/static" and "bactericid/static" properties, according to the tests which were performed. However, they were not able to identify the active substance. CTC indicates that such alternative is not widely used.

CTC was also contacted as it is part of AFNOR working-group on "Standardisation Programme #15" and has developed knowledge on DMFu analysis in leather products. At the time of the meeting at AFNOR (see Section G.5.6), in October 2009, CTC was currently preparing a proposal for the standardisation of the analytical method to measure DMFu concentration in leather and fabrics. According to information provided by CTC in January 2010, a draft version of the proposed standardised method was to be posted for public consultation during the first trimester of 2010 (pr EN ISO TS16166) and validation would be performed by the European CEN technical committee TC 309 'shoes'. This document was sent to AFSSET.

Limit of detection of this method is 0.1 mg/kg and limit of quantification is 0.3 mg/kg.

An issue was raised by the CTC as leather samples are usually dirty: it results in possible difficulties to obtain "clean" chromatograms.

During AFNOR meeting, CTC indicated that some analyses had been performed using the headspace technique and that preliminary results indicated that this method was probably not the most appropriate one to DMFu measurement.

CTC sent statistics on the analyses that have been performed in their laboratory between October 2008 and April 2009. The received information is included in Section B.2.2.2, in

Graph 1. According to CTC, the first analyses were performed in 2008 on products which were highly suspected of containing DMFu, whereas in 2009, analyses were more systematic (industry actors would send their products for control before placing on the market). The provided information shows that the part of samples which contained DMFu in concentration higher than 0.1 mg/kg has been decreasing from December 2008 to April 2009.

FNAEM

FNAEM indicated that prior to Decision 2009/251/EC, DMFu was used in stuffed products (such as sofas, seats, chairs etc.) and in textile articles or in natural fibres. DMFu was used in the form of sachets added to packaging or was directly sprayed on the articles.

FNAEM reports that it widely informed its members about the ban on DMFu via its newsletter and its intranet site. The members confirm that they have asked their suppliers about the possible use of DMFu and that they have prohibited them from using this substance. They have implemented both upstream control measures in the factories before shipment of the articles and downstream measures by controlling samples. They work with laboratories such as SGS, Intertek etc. and they precise that they also look, sometimes, for the presence of allergen or carcinogen colorants, azo colorants and certain heavy metals. Moreover, they indicate that biocidal tests are performed on imported stuff products before shipment in order to check the absence of biocides or the compliance of the products with the European regulation, and especially REACH.

One of the FNAEM members, which had placed on the market DMFu containing articles, has collected and stored the contaminated articles which are not destructed yet. They are stored and isolated in a warehouse. In order to protect the employees' health, non packaged articles are covered with a film and the use of gloves is usually requested.

<u>IFTH</u>

IFTH confirmed that DMFu is a substance used to prevent moulds during transport and that it is not used in processes to improve the quality of textiles. As such, IFTH declared that it should not be present in finished products.

Concerning the way the substance is added to the articles, IFTH described the two following possibilities (as already mentioned by other federations): spray on the articles before packaging and incorporation in sachets which can release the substance. According to IFTH, DMFu is used in articles for which the development of moulds is the most likely to occur; these are articles made of natural materials (such as cotton, linen, leather etc.).

About the safety of its employees, IFTH indicates that all the samples which are sent to them for analyses purposes are not open by their secretariat but by the staff who works in the laboratory and who is asked to wear gloves.

<u>UIT</u>

UIT also confirmed that DMFu was used by producers of articles who had to export their articles from a long distance, essentially from the Asian area. It also indicates that DMFu was used in sachets which were often labelled as 'Mouldproof' and which were placed near the article (in its packaging or directly in the article) in order to protect it from humidity during storage and transport. However, based on its experience, UIT could not confirm the possible use of DMFu via spray on the articles in textile production lines.

UIT also mentioned that DMFu durably impregnates the articles which are in contact with it and that, even if the sachets are removed, the articles remain contaminated with DMFu.

In order to make sure that the imported articles do not contain DMFu, UIT indicated that its members have prohibited their suppliers from using this substance and that they control the quality of their products by random analyses.

To UIT knowledge, DMFu sachets have mainly been substituted by silica gel sachets which absorb humidity but which do not present any biocidal characteristic. A less frequent reported alternative is the use of "Micro Pak" strips (also mentioned by CTC) or "Micro Pak" sachets. However, no information was found on the composition of such strips and sachets.

G.3 Consumer Groups

The European Consumers' Organisation, the BEUC, which represents more than 40 national consumer organisations from some thirty European countries, has been contacted by e-mail in order to ask its opinion on the threshold of 0.1 mg/kg and more generally on the EU Decision 2009/251/EC.

BEUC strongly welcomes the adoption of Decision 2009/251/EC but expresses the following concerns:

- There is a need for a clarification of the 0.1 mg/kg threshold: does it relate to the whole article or to homogeneous parts of the article? BEUC took the example of shoes. If DMFu is only present in the lining, then it is wondered whether the concentration should be calculated for the lining or for the whole shoe. Of course, calculating it over the whole shoe would give a lower result than using the lining only. BEUC insists on the need for this concentration to be referred to a homogeneous part of an article, and not to the whole article.
- According to BEUC, the threshold of 0.1 mg/kg is too high. BEUC considers that it needs to be set up in accordance with the detection limit of the best available analytical method. BEUC proposed a method which is described by Lamas J.P. *et al.* (2009a) and which has a quantification limit of 0.046 mg/kg. However, this method was applied only to the determination of the concentration of DMFu in several desiccant and anti-mould sachets. For more details concerning this method, see Table 15.
- BEUC expresses the need for the BPD to be revised in order to take into account biocidal substances which are included in imported articles.

The BEUC indicated that the opinions mentioned previously were shared by ANEC, the European consumer voice in standardisation.

G.4 DG SANCO, 'chef de file' of the Commission Decision 2009/251/EC

DG SANCO has been contacted via e-mail in order to get information on the reasons of the 0.1 mg/kg threshold. According to their answer, this value comes from the study published by Rantanen *et al.* (2008): it is 1/10 of the lowest observed concentration, in this study, which produces a dermal reaction in the most sensitive patient.

This 0.1 mg/kg threshold is also considered as high enough to avoid finding DMFu "everywhere": like, for instance, in an article not treated with DMFu but which was transported and stored next to a DMFu treated one.

Finally, DG SANCO mentioned that a total ban (e.g. "DMFu must not be present") is not relevant regarding enforceability.

G.5 Stakeholders involved in the analytical measurement of DMFu in products

G.5.1 Expert meeting on the analysis of DMFu in consumer products (16th June 2009)

This meeting gathered experts coming from 2 different "sources":

1. All Member States were asked to send their analytical experts to the meeting to report about their way to analyse DMFu;

2. DG SANCO had contacts with some laboratories when preparing the Decision 2009/251/EC and these were also invited.

Some institutes/laboratories presented the method that they use and an overview of the presented DMFu analytical methods is available in Annex F.

From informal notes of this meeting (called 'succinct meeting report', as no official agreed minutes of the meeting are available), several points are of interest:

- The threshold of 0.1 mg/kg was clarified: in the view of the Commission, analytical results should not be averaged or related to the whole product (surface or weight). It should be calculated over the part of product which is tested as the consumer may get in contact with such a part of the product and could possibly become sensitised.
- DG SANCO repeated that the limit value of 0.1 mg/kg was preferred to a total ban of DMFu as different analytical methodologies could have different quantification and detection limits.
- A laboratory reported that 50 to 100% of the concentration of DMFu could still be detected 4 to 5 months after the first analysis, which reveals a certain stability of DMFu over time.
- A case of cross-contamination was reported: curtains were contaminated with DMFu several months after the removal from the household of a DMFu-contaminated sofa. A laboratory indicated that DMFu can evaporate through plastic bags. On the contrary, another laboratory noticed that there was no decrease in DMFu concentrations in products after 6 days and concluded that DMFu was not likely to cross-contaminate other products. However, it was emphasised that some products can be in contact for much longer periods (e.g. months) and that this longer periods could facilitate cross-contamination.
- The non-homogeneous distribution of DMFu in products was also reported. Different
 materials will differently absorb DMFu. As a result, the sampling step is crucial when
 analysing a product: the nature of the material, the thickness and the place where the
 sample is taken will impact the results of the measurements. Several participants
 agree on the fact that it is necessary to test several parts of the product; one of them
 suggests taking about 20 samples if a 1 m³ product has to be tested.
- The cost of the test can vary from 70 to 150 euros/sample. One laboratory indicates that the analysis time is about 24 hours and that the "whole" procedure is estimated to take 5 days per sample.
- The issue of standardisation of the methods was raised by some participants. This
 need was expressed by several MS and laboratories, but the Commission does not
 see the need for this as the presented methods during the meeting appeared to be of
 good quality. Also, some other MS think that the whole standardisation process would
 be too long.
- Some participants would appreciate a 'ring test' or an inter-laboratory comparison of the methods. The Commission replied that it does not intend to organise such a comparison, but that it would not be opposed to it.
- A laboratory mentioned issues with customers when results from different laboratories diverge: this laboratory would welcome guidance and recommendations for testing. The Commission informed the participants that no economic operator had gone on appeal against a DMFu analysis, up to now.

The institutes who presented their analytical method during this meeting were contacted via e-mail in order to obtain more information. The complementary information provided by these institutes is presented in Annex F.

G.5.2 Eurofins

Eurofins is a laboratory which was identified via its Internet site as it proposes a test to detect and analyse DMFu in various materials. It was contacted via e-mail in order to have more information on the proposed method. According to this laboratory, the method consists of an extraction using acetonitrile and a gas chromatography and mass spectrometry (GC-MS) detection. The limit of quantification is 0.1 mg/kg and the limit of detection is 0.03 mg/kg. The uncertainty strongly depends on the matrix. The method is detailed in Table 15.

G.5.3 SGS

As for the previous laboratory, SGS was also identified from its website and contacted via email. The principle of the method is an extraction using a solvent. The extract is then analysed by GC-MS. Limits of detection and quantification are the same as the ones of the Eurofins' method. Uncertainty is estimated to be between 30 and 50% for concentrations of 0.1 mg/kg. Some work is currently undertaken to lower the limit of detection and the uncertainty.

During the sampling step, the product is manually cut into pieces. Non cryogenic mechanic grinding is not recommended as an increase of temperature will result in the evaporation of DMFu. Only one sample is usually taken per product, according to the customer request. The laboratory usually recommends taking several samples for 'big' articles like sofas (one sample per face). One analysis is performed for each sample. The method is detailed in Table 15.

G.5.4 PFI

The identification and the contact of PFI followed the same procedure as for SGS and Eurofins. Detection is carried out with GC-MS and detection limit with this method is about 0.04 mg/kg. The samples are extracted with methanol and ultrasonic treatment. Testing is done on shoes, bags, textiles, leather and silica bags. It is usually performed on the different upper materials and lining materials of a shoe or bag. The method is detailed in Table 15.

G.5.5 ECHA Forum

The working-group (WG) in charge of enforceability of Annex XVII, of the ECHA Forum, was informally consulted via e-mail. The members were asked to indicate if, in their Member State, DMFu concentration was routinely controlled in consumer products and if the reference method, or the one that is commonly used, was mentioned in a table which was attached to the e-mail. This table included all the methods which were presented during the Expert meeting on the analysis of DMFu in consumer products (16th June 2009, see Section G.5.1) and which is provided in Annex F.

If the method was not present in the table, the WG members were asked to provide with the coordinates of the laboratory in charge of the testing.

Table 22 presents an overview of the information which was received from the different Member States (ten answers were received).

MS	Is a reference method available?	Is DMFu concentration routinely controlled in consumer products?	Comments
DK	It is planned, but not decided which one yet.	No	An inspection project is planned in 2010.
ES	Yes, the one from the Instituto Nacional del Consumo.	Some tests are performed by the Instituto Nacional del Consumo.	The method is detailed in Table 15 and in Annex F.
GR	Not yet, but it is planned to use the one from DGCCRF (FR).	No	For the moment, no practical experience with samples taken from the market. DGCCRF method is described in Table 15 and in Annex F.
мт	Yes, but not in Malta. Samples are sent to an accredited laboratory in Italy: CEFIT Srl.	Shoes samples and desiccant sachets were analysed for DMFu.	CEFIT Srl was contacted via e-mail in order to obtain more information on the method, but no answer was received.
SE	No, the enforcing authority for DMFu restriction, KEMI (Swedish Chemicals Agency), does not include a laboratory for chemical analysis.	Not yet. However a campaign is planned to analyze DMFu in jeans during autumn 2009.	2 commercial laboratories (Swerea and the University Hospital in Lund) carry out DMFu analyses.

Table 22: Overview of the information which was received from the different Member States via consultation of the ECHA Forum

EE	Yes, from the Central Chemistry Laboratory of Health Protection Inspectorate of Estonia.	Yes	The method is described in Table 15 and in Annex G.
FR	Yes, from DGCCRF	DMFu concentration is controlled in many consumer products	The method is described in Table 15 and in Annex F.
АТ	A method is available for silicagel dry matrices, but it should be applicable to other products and matrices	No information	The method is described in Table 15.
DE	The method commonly used is very similar to the one conducted by company Intertek (described in Table 15).	Random spot checks are conducted on producers/importers of shoes (focused on those of cheap shoes)	Imported new products are required to be certified as DMFu-free. As these certifications are not always reliable, random spot checks are conducted. Variations from the Intertek method are apparently due to an improved recovery rate. The major difference is that the sample is extracted at room temperature in a matrix dilution without filtering, instead of in methanol at 70°C. the method is detailed in Table 15
NL	Yes, it is a method used by the laboratory of the Food and Consumer Product Safety Authority (FCPSA) which is comparable with the VTT method. Both methods are detailed in Table 15.	The DMFu composition of consumer products is only checked when there is a complain from a consumer: in this case, an investigation is done by the laboratory of the FCPSA.	Until now no DMFu was found in consumer products (answer received in December 2009).

G.5.6 AFNOR standardization

AFNOR Standardization surveys standards-related needs, develops standardization strategy, coordinates and guides the efforts of 25 standardization agencies, oversees that all the stakeholders are given representation on standardization committees, organizes public enquiries, and promulgates French standards. In addition to these national-level missions, AFNOR Standardization is also French member for European (CEN) and international (ISO) standardization bodies.

A meeting was organised at AFNOR, in October 2009, with the members of the "Standardisation Programme #15 – Sports, hobbies, consumer products and services". AFSSET (French Agency for Environmental and Occupational Health Safety) was invited to this meeting to present this REACH restriction proposal and to gather information on the possible work already undertaken on the development of standardised methods to measure DMFu in consumer products.

During this meeting, the CTC (Leather Technology Center) presented the ongoing work on standardisation of a method to measure DMFu in leather and fabrics. More details on this method are provided in Section G.2.7.

BNITH (the Textile-Apparel Industry Standardisation Office) indicated that work of the CEN TC/309 WG2 will be used by the CEN TC/248 "Textiles and textile products" – WG26 "Textiles" to adapt the method to DMFu measurement in textiles.

According to the representative of the National Union of French Furniture Industries (UNIFA), which gathers French producers of furniture, its members do not feel concerned by the DMFu restriction, contrary to importers of such articles.

G.6 Dermatologists' opinion on the 0.1 mg/kg threshold

Two dermatologists have been contacted in order to obtain their opinion on the relevance of the 0.1 mg/kg threshold regarding the sensitising effect of DMFu: a dermatologist who is a member of AFSSET's Committee of Specialised Experts in Chemicals and another dermatologist who is the president of Revidal-GERDA network of vigilance in dermal sensitivity

Both dermatologists indicated that there was no sufficient information to define, on a reliable way, a safe threshold for DMFu sensitising effect. It should be highlighted that publications of 2009 (especially Lammintausta K. *et al.* (2009), Giménez-Arnau A. *et al.* (2009) and Mercader P. *et al.* (2009)) were not available at the time of the solicitation of the dermatologists and that they could only rely on the Rantanen T. (2008) article.

G.7 AFSSET's working group (WG) on residual DMFu in households previously containing DMFu-contaminated articles

This AFSSET's WG was constituted because of consumers complaining about remaining symptoms due to an exposure to DMFu but which did not disappear even though the source of initial exposure was not in their household anymore. The results of this WG are presented in Sections B.2.2.3 and B.9.3.2.3.

The REACH restriction proposal has been presented, in September 2009, to experts of this WG.

Concerning the unit, several members of the WG consider that a unit in mg/cm² would be more appropriate considering the sensitising effect of DMFu. However, if the 0.1 mg/kg threshold is justified based on the quantification limit of the available analytical methods, the unit in "mg/kg" seems relevant. Indeed, if the output of the analysis was to be specified in mg/cm², it would be necessary to define a thickness of the analysed sample. However, it was observed that the distribution of DMFu concentration within the article is not homogeneous: in some cases, the concentration is higher in depth than on the surface (e.g. the upholstery of some sofas is sometimes more contaminated than the fabric on the surface), in other cases, it is the contrary (e.g. the shoes' lining which is in contact with the skin is sometimes more contaminated than the depth of the shoe). For this reason, it does not seem relevant to define a specific thickness of the analysed samples and it is preferred to keep the unit in mg/kg.

G.8 Actors involved in the recycling of plastics

Two actors (Elipso and EuPR "European Plastics Recyclers") involved in the recycling of plastics were contacted via e-mail in order to get information on the possible ways of recycling PE films. This consultation had been initiated prior to getting the information from BPI indicating that PE films do not constitute an appropriate alternative to the use of DMFu. An answer was received from Elipso which is an organisation whose members are plastic packaging and flexible packaging producers, recycling companies and logistics firms. This organisation sent information on eight French actors who recycle PE plastic films. EuPR was contacted in order to get this information for the other Member States but no answer was received.

G.9 French Directorate for Competition Policy, Consumer Affairs and Fraud control (DGCCRF)

The laboratory of DGCCRF has been contacted in order to obtain information on the method that it uses to measure DMFu concentrations in products; information is synthesised in Table 15. The laboratory was also asked to provide the results of the analyses which were performed in 2008 and 2009. Results of these tests are provided in Sections B.2.2.1 and B.2.2.2.

H. Other information

Concerning impurities, no data was found about this. In the toxicological studies, it was noted that DMFu was obtained from different suppliers (Sigma Aldrich, Merck, Acros): results of these studies are comparable even though the origin of DMFu differs. This could indicate that the health effects are not due to an impurity unless the impurity would be common to all suppliers.

References

AFSSET. (French Agency for Environmental and Occupational Health Safety). (2009). Saisine n° 2009/004. Rapport préliminaire relatif à la première campagne d'investigations menée dans des logements du Nord Pas de Calais. Maisons-Alfort: AFSSET. 63 p. <u>http://www.afsset.fr/upload/bibliotheque/116921060931376908244878418109/DMFu Afsset</u> 2009.pdf

AFSSET. (French Agency for Environmental and Occupational Health Safety). (2010). Saisine n° 2009/004. Rapport relatif à la deuxième campagne d'investigations menée dans des logements situés dans le sud et l'est de la France. Maisons-Alfort: AFSSET. 57 p. <u>http://www.afsset.fr/upload/bibliotheque/381760333975045327938877902613/DMFu Afsset</u> <u>2010.pdf</u>

An J., Zhou Q., Sun Y. et al. (2009). Ecotoxicological effects of typical personal care products on seed germination and seedling development of wheat (Triticum aestivum L.). Chemosphere; 76(10):1428-1434.

Bello A., Quinn M., Perry M. et al. (2009). Characterization of occupational exposures to cleaning products used for common cleaning tasks-a pilot study of hospital cleaners. Environmental Health; 8(1):1-11.

Bhutani T., Jacob S.E. (2009). Triclosan: a potential allergen in suture-line allergic contact dermatitis. Dermatol Surg; 35(5):888-889.

Binelli A., Cogni D., Parolini M. et al. (2009). Cytotoxic and genotoxic effects of in vitro exposure to triclosan and trimethoprim on zebra mussel (Dreissena polymorpha) hemocytes. Comp. Biochem. Physiol. C Toxicol. Pharmacol; 150(1):50-56.

Brewer L., Rogers S. (2007). Fumaric acid esters in the management of severe psoriasis. Clin. Exp. Dermatol; 32(3):246-249.

Buth J.M., Grandbois M., Vikesland P.J. et al. (2009). Aquatic photochemistry of chlorinated triclosan derivatives: potential source of polychlorodibenzo-p-dioxins. Environ. Toxicol. Chem; 28(12):2555-2563.

CCTV. (National Coordination Committee for Toxicovigilance). (2009). Risques liés à la présence de diméthylfumarate. Bilan consolidé au 10 janvier 2009. 48 p. <u>http://www.centres-antipoison.net/CCTV/Rapport_CCTV_DMFU_2009.pdf</u>

Chalew T.E., Halden R.U. (2009). Environmental Exposure of Aquatic and Terrestrial Biota to Triclosan and Triclocarban. J Am Water Works Assoc; 45(1):4-13.

Darne S., Horne H.L. (2008). Leather suite dermatitis. Br J Dermatol.; 159(1):262-264.

Datec et Lavoisier. Micromedex : RTECS. (2010).

de Haan P., von Blomberg-van der Flier, de Groot J. et al. (1994). The risk of sensibilization and contact urticaria upon topical application of fumaric acid derivatives. Dermatology (Basel); 188(2):126-130.

ECHA. (European Chemicals Agency). (2007). Guidance for the preparation of an Annex XV dossier for restrictions. 130 p.

http://guidance.echa.europa.eu/docs/guidance_document/restriction_en.pdf?vers=19_09_08

ECHA. (European Chemicals Agency). (2008a). Guidance on information requirements and chemical safety assessment. Chapter R.8: Characterisation of dose [concentration]-response for human health. 150 p.

http://guidance.echa.europa.eu/docs/guidance document/information requirements r8 en.p df?vers=20 08 08

ECHA. (European Chemicals Agency). (2008b). Guidance on information requirements and chemical safety assessment. Part E: Risk Characterisation. 48 p. <u>http://guidance.echa.europa.eu/docs/guidance_document/information_requirements_part_e_en.pdf?vers=20_08_08</u>

Foti C., Zambonin C.G., Cassano N. et al. (2009). Occupational allergic contact dermatitis associated with dimethyl fumarate in clothing. Contact Derm; 61(2):122-124.

Frycak P., Zdrahal Z., Ulrichova J. et al. (2005). Evidence of covalent interaction of fumaric acid esters with sulfhydryl groups in peptides. J Mass Spectrom; 40(10):1309-1318.

Giménez-Arnau A., Silvestre J.F., Mercader P. et al. (2009). Shoe contact dermatitis from dimethyl fumarate: clinical manifestations, patch test results, chemical analysis, and source of exposure. Contact Derm; 61(5):249-260.

Hansson C., Thorneby-Andersson K. (2003). Stereochemical considerations on concomitant allergic contact dermatitis to ester of the cis-trans isomeric compounds maleic acid and fumaric acid. Skin Pharmacol Appl Skin Physiol.; 16(2):117-122.

Harries M.J., Chalmers R.J.G., Griffiths C.E.M. (2005). Fumaric acid esters for severe psoriasis: a retrospective review of 58 cases. Br. J. Dermatol; 153(3):549-551.

Heimann K.G., Jung R., Kieczka H. (1991). Maleic acid dimethylester: evaluation of dermal toxicity and genotoxicity. Food Chem. Toxicol; 29(8):575-578.

Heinz C., Heiligenhaus A. (2007). Improvement of noninfectious uveitis with fumaric acid esters: results of a pilot study. Arch Ophthalmol.; 125(4):569-571.

Hoefnagel J.J., Thio H.B., Willemze R. et al. (2003). Long-term safety aspects of systemic therapy with fumaric acid esters in severe psoriasis. Br J Dermatol.; 149(2):363-369.

Imbert E., Chamaillard M., Kostrzewa E. et al. (2008). [Chinese chair dermatitis: a new form of contact dermatitis]. Ann Dermatol Venereol.; 135(11):777-779.

ISO/CD 16000-6 - Indoor air - Determination of volatile organic compounds in indoor and test chamber air by active sampling on Tenax Tar sorbent, thermal desorption and gas chromatography using MS/FID. (June 2005). ISO.

Kappos L., Gold R., Miller D.H. et al. (2008). Efficacy and safety of oral fumarate in patients with relapsing-remitting multiple sclerosis: a multicentre, randomised, double-blind, placebo-controlled phase IIb study. Lancet; 372(9648):1463-1472.

Kolbach D.N., Nieboer C. (1992). Fumaric acid therapy in psoriasis: results and side effects of 2 years of treatment. J Am Acad Dermatol.; 27(5 Pt 1):769-771.

Lamas J.P., Sanchez-Prado L., Garcia-Jares C. et al. (2009a). Determination of dimethyl fumarate in desiccant and mouldproof agents using ultrasound-assisted extraction gas chromatography with electron-capture detection. J Chromatogr A.; 1216(30):5755-5758.

Lamas J.P., Sanchez-Prado L., Regueiro J. et al. (2009b). Determination of dimethyl fumarate and other potential allergens in desiccant and antimould sachets. Anal Bioanal Chem.; 394(8):2231-2239.

Lammintausta K., Zimerson E., Hasan T. et al. (2009). An epidemic of furniture-related dermatitis: searching for a cause. Br J Dermatol.; 162(1):108-116.

Litjens N.H., Burggraaf J., van Strijen E. et al. (2004a). Pharmacokinetics of oral fumarates in healthy subjects. Br J Clin Pharmacol.; 58(4):429-432.

Litjens N.H., van Strijen E., van Gulpen C. et al. (2004b). In vitro pharmacokinetics of antipsoriatic fumaric acid esters. BMC Pharmacol; 4:22.

Mercader P., Serra-Baldrich E., Alomar A. (2009). Contact dermatitis to dimethylfumarate in armchairs. Allergy; 64(5):818-819.

Mexx. ((2009). Mexx Chemical Compliance Manual. Document ref. CQC-006. 31 p. <u>http://portal.lizlink.com/c/document_library/get_file?folderId=17599&name=DLFE-1317.pdf</u>

Mrowietz U., Altmeyer P., Bieber T. et al. (2007). Treatment of psoriasis with fumaric acid esters (Fumaderm). J Dtsch Dermatol Ges; 5(8):716-717.

Mrowietz U., Asadullah K. (2005). Dimethylfumarate for psoriasis: more than a dietary curiosity. Trends Mol Med; 11(1):43-48.

Mrowietz U., Christophers E., Altmeyer P. (1998). Treatment of psoriasis with fumaric acid esters: results of a prospective multicentre study. German Multicentre Study. Br. J. Dermatol; 138(3):456-460.

Narizzano R., Risso F., Venturelli G. et al. (2009). Gas-chromatography-mass spectrometry analysis of dimethyl fumarate in consumer products. J Chromatogr A.; 1216(39):6762-6766.

Nelson K.C., Carlson J.L., Newman M.L. et al. (1999). Effect of dietary inducer dimethylfumarate on glutathione in cultured human retinal pigment epithelial cells. Invest. Ophthalmol. Vis. Sci; 40(9):1927-1935.

Nieboer C., de H.D., van Loenen A.C. et al. (1989). Systemic therapy with fumaric acid derivates: new possibilities in the treatment of psoriasis. J Am Acad Dermatol.; 20(4):601-608.

Nowack U., Gambichler T., Hanefeld C. et al. (2002). Successful treatment of recalcitrant cutaneous sarcoidosis with fumaric acid esters. BMC Dermatol.; 2:15.

Ockenfels H.M., Schultewolter T., Ockenfels G. et al. (1998). The antipsoriatic agent dimethylfumarate immunomodulates T-cell cytokine secretion and inhibits cytokines of the psoriatic cytokine network. Br. J. Dermatol; 139(3):390-395.

OECD. (Organisation for Economic Co-operation and Development). (2009). Series on the testing and assessment Number 112. The 2007 OECD list of high production volume chemicals. 104 p. <u>http://www.oecd.org/dataoecd/32/9/43947965.pdf</u>

Oliveira R., Domingues I., Koppe Grisolia C. et al. (2009). Effects of triclosan on zebrafish early-life stages and adults. Environ Sci Pollut Res Int; 16(6):679-688.

Purohit A., Kopferschmitt-Kubler M.C., Moreau C. et al. (2000). Quaternary ammonium compounds and occupational asthma. Int Arch Occup Environ Health; 73(6):423-427.

Rantanen T. (2008). The cause of the Chinese sofa/chair dermatitis epidemic is likely to be contact allergy to dimethylfumarate, a novel potent contact sensitizer. Br J Dermatol.; 159(1):218-221.

Roll A., Reich K., Boer A. (2007). Use of fumaric acid esters in psoriasis. Indian J Dermatol Venereol Leprol; 73(2):133-137.

Rostami-Yazdi M., Clement B., Schmidt T.J. et al. (2009). Detection of metabolites of fumaric acid esters in human urine: implications for their mode of action. J Invest Dermatol.; 129(1):231-234.

Rostami-Yazdi M., Mrowietz U. (2008). Fumaric acid esters. Clin. Dermatol; 26(5):522-526.

Rubant S.A., Ludwig R.J., Diehl S. et al. (2008). Dimethylfumarate reduces leukocyte rolling in vivo through modulation of adhesion molecule expression. J. Invest. Dermatol; 128(2):326-331.

Schimrigk S., Brune N., Hellwig K. et al. (2006). Oral fumaric acid esters for the treatment of active multiple sclerosis: an open-label, baseline-controlled pilot study. Eur. J. Neurol; 13(6):604-610.

Schmidt T.J., Ak M., Mrowietz U. (2007). Reactivity of dimethyl fumarate and methylhydrogen fumarate towards glutathione and N-acetyl-L-cysteine--preparation of S-substituted thiosuccinic acid esters. Bioorg. Med. Chem; 15(1):333-342.

Seidel P., Merfort I., Hughes J.M. et al. (2009). Dimethylfumarate inhibits NF-KB function at multiple levels to limit airway smooth muscle cell cytokine secretion. Am J Physiol Lung Cell Mol Physiol.; 297(2):L326-L339.

Smyth H.F., Carpenter C.P., Weil C.S. et al. (1969). Range-finding toxicity data: List VII. Am Ind Hyg Assoc J.; 30(5):470-476.

Susitaival P., Winhoven S.M., Williams J. et al. (2009). An outbreak of furniture related dermatitis ('sofa dermatitis') in Finland and the UK: history and clinical cases. J Eur Acad Dermatol Venereol.; 24(4):486-489.

Swerea IVF. ((2009). Swerea IVF AB Report Reference 5090515. Commissioned by Sveriges Television AB, Plusredaktionen. http://svt.se/2.109801/1.1685436/jeanstest hela testprotokollet

UN. (United Nations). (2008). Manual of Tests and Criteria Fourth revised edition. <u>http://www.unece.org/trans/danger/publi/manual/Rev4/ManRev4-files e.html</u>

Vandermeeren M., Janssens S., Borgers M. et al. (1997). Dimethylfumarate is an inhibitor of cytokine-induced E-selectin, VCAM-1, and ICAM-1 expression in human endothelial cells. Biochem. Biophys. Res. Commun; 234(1):19-23.

Vigan M., Biver C., Bourrain J.L. et al. (2009). [Acute dimethylfumarate-induced eczema on the foot]. Ann Dermatol Venereol.; 136(3):281-283.

Werdenberg D., Joshi R., Wolffram S. et al. (2003). Presystemic metabolism and intestinal absorption of antipsoriatic fumaric acid esters. Biopharm Drug Dispos; 24(6):259-273.

Williams J.D., Coulson I.H., Susitaival P. et al. (2008). An outbreak of furniture dermatitis in the U.K. Br J Dermatol.; 159(1):233-234.

Yamazoe Y., Tsubaki M., Matsuoka H. et al. (2009). Dimethylfumarate inhibits tumor cell invasion and metastasis by suppressing the expression and activities of matrix metalloproteinases in melanoma cells. Cell Biol Int.; 33(10):1087-1094.

Zorrilla L.M., Gibson E.K., Jeffay S.C. et al. (2009). The effects of triclosan on puberty and thyroid hormones in male Wistar rats. Toxicol. Sci; 107(1):56-64.

ANNEXES

ANNEX A – Questionnaire sent to the REACH Competent Authority of all Member States

Questionnaire - DMFu

This questionnaire is composed of 2 parts:

- 1. Number of cases of skin contact dermatitis
- 2. Production/importation of DMFu

1. Cases of skin contact dermatitis

Please, fill in the following table. Note that for consistency, we need information on cases starting <u>at least 4 months before implementation of the measure until the end of July 2009</u>.

Date of implementation of the Commission Decision in your country: dd/mm/2009

Reporting	Number of cases of skin	Number of cases linked to an exposure to
period	contact dermatitis notified in	DMFu
may be weekly or	your country	(please specify the nature of the link:
monthly)		certain, null, unknown)

Example of table if Commission Decision implemented on 01/05/2009:

Reporting period (may be weekly or monthly)	Number of cases of skin contact dermatitis notified in your country	Number of cases linked to an exposure to DMFu (please specify the nature of the link: certain, null, unknown)
Jan 2009	37	DMFu as certain cause in 9 cases DMFu as null cause in 4 cases DMFu as unknown cause in 24 cases
Feb 2009	35	DMFu as certain cause in 8 cases DMFu as null cause in 4 cases DMFu as unknown cause in 23 cases
Mar 2009	39	DMFu as certain cause in 9 cases DMFu as null cause in 6 cases DMFu as unknown cause in 24 cases
Apr 2009	44	DMFu as certain cause in 11 cases DMFu as null cause in 3 cases DMFu as unknown cause in 30 cases
May 2009	38	DMFu as certain cause in 5 cases

		DMFu as null cause in 4 cases DMFu as unknown cause in 29 cases
June 2009	31	DMFu as certain cause in 4 cases DMFu as null cause in 12 cases DMFu as unknown cause in 15 cases
July 2009	26	DMFu as certain cause in 4 cases DMFu as null cause in 4 cases DMFu as unknown cause in 18 cases

2. Production/importation of DMFu

Where known to you, please kindly provide the information for your country in the following table:

Quantity of DMFu that is produced in	Known or possible applications (pharmaceutical
your country (tons). Please indicate '0'	use, export as a biocidal substance etc.)
if not produced.	
Quantity of DMFu that is imported in	Known or possible applications
your country (tons). Please indicate '0'	
if not imported.	
Quantity of DMFu that is exported from	Known or possible applications
your country (tons). Please indicate '0'	
if not exported.	
·	

Thank you very much for having taken the time to fill in the questionnaire. Please return it, by e-mail, fax or mail, <u>before August 21st</u>, to:

Mrs. Emilie Vermande AFSSET 253, avenue du Général Leclerc 94701 Maisons-Alfort Cedex - FRANCE Tel. + 33 1 56 29 18 84 - Fax + 33 1 43 96 37 67 emilie.vermande@afsset.fr ANNEX B – Questionnaire sent to industry actors who had pre-registered DMFu

QUESTIONNAIRE ABOUT **DMFU** IN PREPARATIONS/ARTICLES

The aim of this questionnaire is to consult actors of the industry sector regarding the Commission Decision of 17 March 2009³¹ that may be turned permanent by a REACH Restriction procedure under Title VIII.

According to Commission Decision of 17 March 2009, applicable as of 1 May 2009, Member states shall ensure that products containing more than 0.1 mg/kg of DMFu are prohibited from being placed or made available on the market.

The questionnaire is structured as follows:

Section A	Contact details
Section B	You are/were a manufacturer, importer and/or exporter of DMFu
Section C	You are/were a manufacturer, importer, exporter and/or distributor of preparations/ articles containing/treated by DMFu
Section D	Your opinion on Commission Decision of 17 March 2009
Section E	Alternatives to DMFu in preparations/articles

Section A: Contact details

Name:	
Your position:	
Organisation Name:	
Address:	
Country:	
Telephone number:	
E-mail:	

Please fill in the following table for the different types of activities that correspond to your company:

Type of activity	Y/N	Impacts of the Commission Decision on your different activities (e.g. % of decrease, stopping)
Manufacturer of preparations/products		
containing/treated by DMFu		
Importer of preparations/products		
containing/treated by DMFu		
Distributor of preparations/products		
containing/treated by DMFu		
Exporter of preparations/products		
containing/treated by DMFu		
Producer of DMFu		
Importer of DMFu		

³¹ http://eur-lex.europa.eu/LexUriServ/LexUriServ.do?uri=OJ:L:2009:074:0032:0034:EN:PDF

Exporter of DMFu	
Other – Please provide details:	

Section B: You are/were a manufacturer, importer and/or exporter of DMFu

Question 1. Please indicate the quantities of DMFu that you produced/imported/exported in 2008 and, if known to you, their applications.		
Type of activity	Quantities (tons of substance)	Applications (pharmaceutical use, anti-mould treatment etc.)
Production		
Importation		
Exportation		
Other:		

Question 2. Do you expect that the volumes and the applications indicated in question 1 will significantly change in year 2009? □ Yes, please indicate what your expectations are in the table below. □ No		
Type of activity	Expected changes in volumes (%	Expected changes in applications
	of decrease, of increase etc.)	
Production		
Importation		
Exportation		
Other:		

Question 3. If you are a producer of DMFu, please briefly explain below the process of production of the substance (number of persons exposed, implemented risk management measures etc.)

Section C: You are/were a manufacturer, importer, exporter and/or distributor of preparations/ articles containing/treated by DMFu

Question 4. Please list each type of preparation/article containing/treated by DMFu that you manufactured/imported/exported/distributed in 2008 and the expected changes for 2009.			
Type of	Type of activity	Quantities in year	Expected changes for
preparation/article (sofa, footwear, medicine etc.)	(manufacture, export import, or distribute)	2008 (please, specify	2009 (% of decrease, of
lootwear, medicine etc.)		the unit)	increase etc.)

Question 5. Please indicate how DMFu is used in the different types of preparations/articles that you specified in question 4.

Type of preparation/article (sofa, footwear, medicine etc.)	Type of process used to treat the article, or formulate the preparation (spraying, addition of sachets in the article etc.)	If known, concentration of DMFu in the preparation/ article (in mg/kg) before Commission Decision	If known, concentration of DMFu in the preparation/ article (in mg/kg) after Commission Decision

Question 6. Do you perform controls of the concentration of DMFu in the preparations/articles? ☐ Yes, please provide information on the method that you use in the space below. ☐ No, please explain why in the space below.

Section D: Your opinion on Commission Decision of 17 March 2009

Question 7. DMFu is generally used for its properties to prevent moulds that may deteriorate the articles during transport and storage. Do you think that a concentration <= 0.1 mg/kg of DMFu is still efficient for the prevention of moulds in the articles? ☐ Yes ☐ No

Question 8. Is your answer to question 7 based on existing studies? Yes, please provide below the references of these studies. No

 Question 10. Regarding your company, do you think that the impacts of a total ban of DMFu in products would be different from the ones of a limitation to 0.1 mg/kg?

 □ Yes

 □ No

Please, explain your opinion.

Section E: Alternatives to DMFu

Question 11. Do you use an alternative to DMFu in the preparations/articles? Yes, please provide below information on the possible alternative(s). No			
Substance(s) (CAS No) and concentration Information on the substitution: implementation delay,			
used in product or process used for year of implementation, collaboration with external			

substitution	institution etc.

Question 12. Has an evaluation of the alternative(s) mentioned in the previous table been carried						
out?						
Yes, please	provide below info	ormation.				
🗌 No						
Please provide	details on the adv	antages of the alt	ernative in terms	of:		
Health	Safety	Environment	Efficiency	Costs	Other:	
Please provide	Please provide details on the shortcomings of the alternative in terms of:					
Health	Safety	Environment	Efficiency	Costs	Other:	

Question 13. If the alternative has a significant impact in terms of costs and/or efficiency, please provide details:		
Type of cost and other impacted efficiency indicators	Magnitude of the impact (gain or loss in %)	
<i>Ex : supply cost of the new substance Delay of transformation in end-product</i>	-15% +20%	

Thank you very much for having taken the time to fill in the questionnaire. Please return it, by e-mail, fax or mail, **before August 7th**, to:

Mrs. Emilie Vermande AFSSET 253, avenue du Général Leclerc 94701 Maisons-Alfort Cedex - FRANCE Tel. + 33 1 56 29 18 84 - Fax + 33 1 43 96 37 67 emilie.vermande@afsset.fr

ANNEX C – DMFu MSDS from Safety Officer in Physical Chemistry at Oxford University

Safety data for dimethyl fumarate



<u>Glossary</u> of terms on this data sheet.

The information on this web page is provided to help you to work safely, but it is intended to be an overview of hazards, not a replacement for a full Material Safety Data Sheet (MSDS). MSDS forms can be downloaded from the web sites of many chemical suppliers.

General

Synonyms: allomaleic acid dimethyl ester, boletic acid dimethyl ester, transbutanedioic acid dimethyl ester, fumaric acid dimethyl ester, trans-1,2ethylenedicarboxylic acid dimethyl ester Use: Molecular formula: C₆H₈O₄ CAS No: 624-49-7 EINECS No: 210-849-0 Physical data Appearance: fine white crystalline powder Melting point: 104 C Boiling point: 192 - 193 C Vapour density: Vapour pressure: Density (g cm $^{-3}$): 1.37 Flash point: Explosion limits: Autoignition temperature: Water solubility:

Stability

Stable. Incompatible with acids, bases, oxidizing agents, reducing agents.

Toxicology

Harmful in contact with skin. Severe eye irritant - eye contact may lead to serious damage. May act as a sensitiser through skin contact.

Toxicity data

ORL-RAT LD50 2240 mg kg⁻¹ SKN-RBT LD50 1250 mg kg⁻¹

Risk phrases

R21 R38 R41 R43.

Transport information Personal protection Safety glasses.

Safety phrases S26 S36 S37 S39.

This information was last updated on October 2, 2006. We have tried to make it as accurate and useful as possible, but can take no responsibility for its use, misuse, or accuracy. We have not verified this information, and cannot guarantee that it is up-to-date.

ANNEX D – DMFu MSDS from Hangzhou Dayangchem Co., Ltd.

Safety Data Sheet		
	No :M-Eu-4382	
Section 1 - Product and Company Identification		
MSDS Name: Dimethyl fumarate		
Synonyms: boleticaciddimethylester; Dimethyl (2E)-2-butenedioate		
Identified Uses: Used as preservatives in food, fodder, tobacco, leather and clothing.		
Company Identification: Hangzhou Dayangchem Co., Ltd.		
For information, call: 86-571-88938639		
For information, E-mail: infores@chinadayangchem.com		
Emergency Number: 86-571-88938639		
For CHEMTREC assistance, call: 86-571-88938639;	FAX:86-571-88938652	

Section 2 - Hazards Identification

EMERGENCY OVERVIEW

Harmful in contact with skin. Irritating to eyes, respiratory system and skin.

Potential Health Effects

Eye: Causes eye irritation.

Skin: May cause skin irritation. Harmful if absorbed through the skin.

Ingestion: May cause irritation of the digestive tract. May be harmful if swallowed.

Inhalation: May cause respiratory tract irritation. May be harmful if inhaled.

Chronic:

Section 3 - Composition, Information on Ingredients

CAS#	Chemical Name	%	EINECS#	Hazard Symbols	Risk Phrases:
624-49-7	DIMETHYL FUMARATE	98	210-849-0	XN	21 36/37/38

Text for R-phrases: see Section 16 Hazard Symbols: XN



Risk Phrases: 21 36/37/38

Section 4 - First Aid Measures

Eyes: Immediately flush eyes with plenty of water for at least 15 minutes, occasionally lifting the upper and lower eyelids. Get medical aid.

Skin: Flush skin with plenty of water for at least 15 minutes while removing contaminated clothing and shoes.

Ingestion: Get medical aid. Wash mouth out with water.

Inhalation: Remove from exposure and move to fresh air immediately.

Notes to Physician:

Section 5 - Fire Fighting Measures

General Information: As in any fire, wear a self-contained breathing apparatus in pressuredemand, MSHA/NIOSH (approved or equivalent), and full protective gear.

Extinguishing Media: Use agent most appropriate to extinguish fire.

Section 6 - Accidental Release Measures

General Information: Use proper personal protective equipment as indicated in Section 8. **Spills/Leaks:** Vacuum or sweep up material and place into a suitable disposal container.

Section 7 - Handling and Storage

Handling: Avoid breathing dust, vapor, mist, or gas. Avoid contact with skin and eyes.

Storage: Store in a cool, dry place. Store in a tightly closed container.

Special use: N/A

Section 8 - Exposure Controls, Personal Protection

Engineering Controls: Use adequate ventilation to keep airborne concentrations low.

Exposure Limits:

CAS# 624-49-7:

Personal Protective Equipment

Eyes: Wear chemical splash goggles.

Skin: Wear chemical splash goggles.

Clothing: Wear appropriate protective clothing to minimize contact with skin.

Respirators: Wear a NIOSH/MSHA or European Standard EN 149 approved full-facepiece airline respirator in the positive pressure mode with emergency escape provisions.

Section 9 - Physical and Chemical Properties

Physical State: Crystals Appearance: white Odor: Not available pH: Not available. Vapor Pressure: Not available Vapor Density: Not available. Evaporation Rate: Not available. Boiling Point: 192 - 193 deg C @ 760 mmHg Freezing/Melting Point: 102.00 - 105.00 deg C Decomposition Temperature: Not available. Flash Point: Not available. Solubility in water: Not available. Specific Gravity/Density: Molecular Formula: C6H8O4 Molecular Weight: 144.13

Section 10 - Stability and Reactivity

Chemical Stability: Stable under normal temperatures and pressures.

Conditions to Avoid: Incompatible materials.

Incompatibilities with Other Materials: Incompatible materials, reducing agents, acids, bases.

Hazardous Decomposition Products: Carbon monoxide, carbon dioxide.

Hazardous Polymerization: Has not been reported.

Section 11 - Toxicological Information

RTECS#: CAS# 624-49-7: EM6125000

LD50/LC50: RTECS :

CAS# 624-49-7: Draize test, rabbit, eye: 250 ug/24H Severe;

Draize test, rabbit, skin: 20 mg/24H Moderate;

Oral, rat: LD50 = 2240 mg/kg;

Skin, rabbit: LD50 = 1250 mg/kg;

Carcinogenicity: DIMETHYL FUMARATE - Not listed as a carcinogen by ACGIH, IARC, NTP, or CA Prop 65.

Other: See actual entry in RTECS for complete information. The toxicological properties have not been fully investigated.

Section 12 - Ecological Information

Not available

Section 13 - Disposal Considerations

Dispose of in a manner consistent with federal, state, and local regulations.

Section 14 - Transport Information

	IMO	RID/ADR	IATA	
Shipping Name:	Not available	Not available	Not available	
Hazard Class:				
UN Number:				
Packing				
Group:				
marine pollutant: Not available.				
other applicable information: Not available.				

Section 15 - Regulatory Information

European/International Regulations

European Labeling in Accordance with EC Directives

Hazard Symbols:XN

Risk Phrases:

R 21 Harmful in contact with skin.

R 36/37/38 Irritating to eyes, respiratory system and skin.

Safety Phrases:

S 36/37/39 Wear suitable protective clothing, gloves and eye/face protection.

WGK (Water Danger/Protection):

CAS# 624-49-7: Not available

Canada

CAS# 624-49-7 is listed on Canada's DSL List

US Federal

TSCA

CAS# 624-49-7 is listed on the TSCA Inventory.

Section 16 - Additional Information

Text for R-phrases from Section 2

SDS Creation Date: 19/01/2006

Revision #1 Date: 20/08/2007

The information above is believed to be accurate and represents the best information currently available to us. However, we make no warranty of merchantibility or any other warranty, express or implied, with respect to such information, and we assume no liability resulting from its use. Users should make their own investigations to determine the suitability of the information for their particular purposes. In no event shall the company be liable for any claims, losses, or damages of any third party or for lost profits or any special, indirect, incidental, consequential, or exemplary damages howsoever arising, even if the company has been advised of the possibility of such damages.

ANNEX E – DMFu MSDS from Sigma-Aldrich

according to Regulation (EC) No. 1907/2006 Version 3.0 Revision Date 10.11.2008 Print Date 05.01.2010 GENERIC EU MSDS - NO COUNTRY SPECIFIC DATA - NO OEL DATA

1. IDENTIFICATION OF THE SUBSTANCE/PREPARATION AND OF THE COMPANY/ UNDERTAKING

Product name:	Dimethyl fumarate
Product Number:	242926
Brand:	Aldrich
Company:	Sigma-Aldrich GmbH
	Industriestrasse 25
	CH-9471 BUCHS
Telephone:	+41817552511
Fax :	+41817565449
Emergency Phone #:	
E-mail address:	eurtechserv@sial.com

2. HAZARDS IDENTIFICATION

Risk advice to man and the environment

Harmful in contact with skin. Irritating to skin. Risk of serious damage to eyes.

3. COMPOSITION/INFORMATION ON INGREDIENTS

Formula: C6H8O4 Molecular Weight: 144,13 g/mol

CAS-No.	EC-No.	Index-No.	Classification	Concentration	
Dimethyl fumarate					
624-49-7	210-849-0	-	Xn, R21 - R38 - R41	-	

4. FIRST AID MEASURES

General advice

Consult a physician. Show this safety data sheet to the doctor in attendance.

If inhaled

If breathed in, move person into fresh air. If not breathing give artificial respiration Consult a physician.

In case of skin contact

Wash off with soap and plenty of water. Consult a physician.

In case of eye contact

Rinse thoroughly with plenty of water for at least 15 minutes and consult a physician.

If swallowed

Never give anything by mouth to an unconscious person. Rinse mouth with water. Consult a physician.

5. FIRE-FIGHTING MEASURES

Suitable extinguishing media

Use water spray, alcohol-resistant foam, dry chemical or carbon dioxide. **Special protective equipment for fire-fighters**

Wear self contained breathing apparatus for fire fighting if necessary.

6. ACCIDENTAL RELEASE MEASURES

Personal precautions

Use personal protective equipment. Avoid dust formation. Avoid breathing dust. Ensure adequate ventilation.

Environmental precautions

Do not let product enter drains.

Methods for cleaning up

Pick up and arrange disposal without creating dust. Keep in suitable, closed containers for disposal.

7. HANDLING AND STORAGE

Handling

Avoid contact with skin and eyes. Avoid formation of dust and aerosols.

Provide appropriate exhaust ventilation at places where dust is formed. Normal measures for preventive fire protection.

Storage

Store in cool place. Keep container tightly closed in a dry and well-ventilated place.

8. EXPOSURE CONTROLS/PERSONAL PROTECTION

Personal protective equipment

Respiratory protection

Where risk assessment shows air-purifying respirators are appropriate use a dust mask type N95 (US) or type P1 (EN 143) respirator. Use respirators and components tested and approved under appropriate government standards such as NIOSH (US) or CEN (EU).

Hand protection

The selected protective gloves have to satisfy the specifications of EU Directive 89/686/EEC and the standard EN 374 derived from it. Handle with gloves.

Eye protection

Safety glasses

Skin and body protection

Choose body protection according to the amount and concentration of the dangerous substance at the work place.

Hygiene measures

Handle in accordance with good industrial hygiene and safety practice. Wash hands before breaks and at the end of workday.

9. PHYSICAL AND CHEMICAL PROPERTIES

Appearance

Form	crystalline
Colour	off-white

Safety data

рН	no data available
Melting point	no data available
Boiling point	192 - 193 °C at 1.013 hPa
Flash point	no data available
Ignition temperature	no data available

Lower explosion limit	no data available
Upper explosion limit	no data available
Density	1,370 g/cm3
Water solubility	no data available
Partition coefficient: n-octanol/water	log Pow: 0,74

10. STABILITY AND REACTIVITY

Storage stability

Stable under recommended storage conditions. **Materials to avoid** acids, Bases, Oxidizing agents, Reducing agents **Hazardous decomposition products** Hazardous decomposition products formed under fire conditions. - Carbon oxides

11. TOXICOLOGICAL INFORMATION

Acute toxicity

LD50 Oral - rat - 2.240 mg/kg LD50 Dermal - rabbit - 1.250 mg/kg Irritation and corrosion

Skin - rabbit - Skin irritation

Eyes - rabbit - Severe eye irritation

Sensitisation

Prolonged or repeated exposure may cause allergic reactions in certain sensitive individuals. **Chronic exposure**

IARC: No component of this product present at levels greater than or equal to 0.1% is identified as probable, possible or confirmed human carcinogen by IARC.

Signs and Symptoms of Exposure

To the best of our knowledge, the chemical, physical, and toxicological properties have not been thoroughly investigated.

Potential Health Effects

Inhalation May be harmful if inhaled. May cause respiratory tract irritation.Skin Harmful if absorbed through skin. Causes skin irritation.Eyes Causes serious eye irritation.Ingestion May be harmful if swallowed.

Additional Information

RTECS: EM6125000

12. ECOLOGICAL INFORMATION

Elimination information (persistence and degradability)

Biodegradability Biotic/Aerobic Result: 78 % - Readily biodegradable.

Ecotoxicity effects

Toxicity to daphnia and other	EC50 - Daphnia magna (Water flea) - 1,2 mg/l - 48 h
aquatic invertebrates.	

Further information on ecology

no data available

13. DISPOSAL CONSIDERATIONS

Product

Observe all federal, state, and local environmental regulations. Contact a licensed professional waste disposal service to dispose of this material. Dissolve or mix the material with a combustible solvent and burn in a chemical incinerator equipped with an afterburner and scrubber.

Contaminated packaging

Dispose of as unused product.

14. TRANSPORT INFORMATION

ADR/RID Not dangerous goods IMDG Not dangerous goods IATA Not dangerous goods

15. REGULATORY INFORMATION

Labelling according to EC Directives

Hazard symbols	
Xn	Harmful
R-phrase(s)	
R21	Harmful in contact with skin.
R38	Irritating to skin.
R41	Risk of serious damage to eyes.
S-phrase(s)	
S26	In case of contact with eyes, rinse immediately with plenty of water
	and seek medical advice.
S36/37/39	Wear suitable protective clothing, gloves and eye/face protection.

16. OTHER INFORMATION

Further information

Copyright 2008 Sigma-Aldrich Co. License granted to make unlimited paper copies for internal use only. The above information is believed to be correct but does not purport to be all inclusive and shall be used only as a guide. The information in this document is based on the present state of our knowledge and is applicable to the product with regard to appropriate safety precautions. It does not represent any guarantee of the properties of the product. Sigma-Aldrich Co., shall not be held liable for any damage resulting from handling or from contact with the above product. See reverse side of invoice or packing slip for additional terms and conditions of sale.

ANNEX F – DMFu Analytical methods presented during an expert meeting on the analysis of DMFu in consumer products organised by DG SANCO (June 16th 2009)

Company/ Institute	VTT (FI)	Intertek (FR&DE)	CATAS (IT)	SCL (FR)	Health Institute Hradec Kralove (CZ)	Instituto Nacional del Consumo (SP)	Instituto Superiore di sanita (IT)
Principle of the methodology	Head Space GC- MS	Extraction & GC-MS	Extraction & GC-MS	Extraction & GC-MS	Direct Thermal Desorption & GCMS	- Screening / Qualitative Head Space GC-MS - Quantitative HPLCDAD	- Qualitative and semi-quantitative GC-MSD (SIM) - Quantitative HPLCDAD
Products analysed	- Helmets - Furniture	- Silicagel - Textiles - Leather	Raw material for furnitures (wood, wooden boards, Polyurethanic foamq, textiles, non-woven textiles, straw for chairs, silica gel bags, leather)	- Shoes & boots - Seats & sofas - Teddy bear - Curtains - Clothes - Small bags	- Textiles - Leather	- Boots & shoes - Silicagel	- Silica gel
Sample amount	Undefined	- 3x3 mm - 1 g Number of samples taken by article depends on the customer request. For <u>sofas</u> , 3 samples with a focus on the skin contact (sitting- area, leaning area and armrest).	- 3 samples/product - 10 g Sample size: about an A4 paper	- 2 g Sampling of 2 or 3 different parts of the article, with a focus on the skin contact	- 2x10 mm - 0.1 g	- GC-MS: 0.2 to 0.4 g - HPLC-DAD: 1 g	- 10 g
Sample Preparation	- Sample heated in a gas tight ampoule at 80°C for 30 min.	 Silica gel grinded Extraction with 10 mL methanol 1h ultrasonic at 70°C (filtration (0,45 µm) 	- Grinding in liquid N2 - Soxhlet extraction: 10 g for 2 h (in methanol + 10 μg	- Extraction with 20 ml of ethanol containing 30 µg/l of d2- DMF	 Small part was cut from the product 0,1g of sample was inserted into empty, stainless steel sample tubes for 	GC-MS: - Sample heated in a sealed vial at 90°C for 30 min. HPLC-DAD: - Extraction with	 Extraction with 10 mL acetonitrile Ultrasonic bath at 60°C for 20 min. Filtration by a membrane filter

Company/ Institute	VTT (FI)	Intertek (FR&DE)	CATAS (IT)	SCL (FR)	Health Institute Hradec Kralove (CZ)	Instituto Nacional del Consumo (SP)	Instituto Superiore di sanita (IT)
		PTFE-filter)	internal standard) - Concentration to a volume of 5 ml	- BBS extraction = Soxhlet extraction 30 min - Filtration using 0,45 µm filter	thermal desorption.	methanol - Filtration: syringe filter 0.45 µm - SPE reverse phase (Oasis XLB; 3ml; 60 mg)	(Whatman, Anotop 0.45 µm size pore).
Sample injection volume	- Sampling from gas phase of the ampoule with gas tight syringe	- 1µL	- 10 μL	- 1 μL	 Samples thermally desorbed under helium atmosphere Whole weight sample (0.1g) injected to GC-MS according to the settings Split Ratio 		- LC sampling loops: 10 and/or 100 μL - GC-MS: 1 μL
Injection Mode/ Parameters	- Splitless - 0.5 min - Injector T.: 270°C - Cold trap	- Splitless - T.: 150 or 280°C - Or cold on column	- Thermal desorption - 5 min at 85°C - Source T.: 180°C	- Splitless - Source T.: 250°C - 0,6 min - Then split ratio 1/80	 2 stage desorption: 1st: 200°C for 5 min; flow: 30 ml/min; cold trap packing: carbograph 1; cold trapping T.: -10°C 2nd: 300°C, 36°C/min heating rate, held for 3 min; flow: ~ 1,3 ml/min, flow path: 140°C 	HS-GC-MS: - Inject. time: 1 min - Loop equil.: 0.05 min - Loop fill: 0.5 min - Loop T.: 95 °C - Oven T.: 90°C - Transfer line T.: 100°C - Vial equil. time: 30 min - Vial press. : 0.6min - Inlet T. 250°C - Split ratio 20:1	GC-MS - Split/Splitless - T.: 240°C
Equipment Type	Jeol AX505 (MS)	- Varian Saturn 2200 Iontrap	Thermal desorber (mod. Turbo Matrix 650 Perkin-Elmer) connected to a Gaschromatogra	- Varian ion trap Saturn 4000 with an external ion source and a split-splitless	- Termal desorber: type ULTRA/UNITA - Desorption tube: 6.4 (outer diameter), 89 mm length - GC-MS: type GC	- AHSS (Agilent G 1888) - GC (Agilent 6890 N) - MSD (Agilent 5973	HPLC-DAD: - HPLC Varian 9012Q - Diode Array Detector (DAD) Varian 9065

Company/ Institute	VTT (FI)	Intertek (FR&DE)	CATAS (IT)	SCL (FR)	Health Institute Hradec Kralove (CZ)	Instituto Nacional del Consumo (SP)	Instituto Superiore di sanita (IT)
			ph (mod. Clarus 500 Perkin- Elmer) with Mass Spectrometer detector (mod. Clarus 500 Perkin-Elmer)	injector	6890/MS 5973	Inert)	Polychrom - Autosampler Varian 9300 GC-MS: - GC System Agilent 6890 Series Plus - Quadrupole Mass Selective Detector Agilent (MSD) 5973
Column	- J&W Scientific HP-5MS column, 30 m, i.d. 0.25 mm, film 1 μm	- DB5-MS or DB35- MS 30m x 0,25µm FD x 0,25mm ID	 GC-MS: 95% methyl 5% phenyl silicone; 30 m I.D. 0.25 mm Film 0,25 µm press. 10 psi 	- Long and apolar column: Restek Rtx 1 Integra guard 60m; 0,25ID; 0,25µm film	- GC-MS: SPB-5ms 60 m x 0.25 mm x 0.25 µm bonded methyl silicone (5,0%)	- GC-MS: DB VRX 30m/0.25 mm/film 1.40 um - HPLC: Waters Spherisorb ODS 5u/4.6 mm/250mm	- HPLC-DAD: Nucleosil 100-5 C18 (length x i.d.: 250x4mm; particle size: 5microns) - GC-MS capillary column HP- 5MS (30 m; 0.25mml.D.; 0.25 m film)
Carrrier Gas	Helium	- Helium - Constant flow: 1ml/min		- Helium - flow: 1.2 ml/min	- Helium 20.0 psig. - flow: ~ 1.3 ml/min	- Helium - Constant flow: 1.3 ml/min	- Helium - GC-MS Constant flow: 1.5 ml/min
Program(s)	30°C, 5 min, 13°C/min, 300 °C, 5 min	50°C, 1min, 12°C/min 130°C, 0min, 310°C, 35°C/min, 1min	- GC-MS: 50°C for 2 min; 10°C/min to 200°C; hold 10 min (total 27 min)	3 min at 70°C; from 70°C to 280°C at 10°C/min	40°C (0 min), 10°C/min to 300°C (0 min)	- GC-MS: 80°C (5min) 30°C/min-230°C (10min) - HPLC-DAD: Water/methanol (70/30); flow = 1ml/min	- HPLC-DAD: Water (0.5% H3PO4)/acetonitrile gradient; flow: 1 ml/min; run time: 45.00 min - GC/MS: 60°C (2 min) 10°C/min to 160°C 3°C/min to 260°C (20 min); run time: 65.33 min
Retention time of	10.5 min	6.2 min	10 min	10.2 min	13.01 min	8.7 min	- HPLC-DAD: 14.77 min

Company/ Institute	VTT (FI)	Intertek (FR&DE)	CATAS (IT)	SCL (FR)	Health Institute Hradec Kralove (CZ)	Instituto Nacional del Consumo (SP)	Instituto Superiore di sanita (IT)
DMFu							- GC-MS: 6.2 min
Detection/ MS parameters	- El+ 70 eV - Scanning range m/z 35-400	Ion trap - SIM: Target ion m/z 113; Qualified ion: m/z 85, 59 - MS/MS: m/z 113 to 85; resonant mode	- GC-MS: EI-SIM mode ions m/z 113 and 85 (high specificityhigh sensitivity) (- Also GC-ECD but low specificity)	Ion trap - External positive fast electronic impact ionisation. - Selected Ion Storage mode. Stored ions: m/z 113 and 85 for DMF – 115 and 87 for d2- DMF. - Transfer line T. 280°C - Ion source T. 200°C - Trap T. 200°C	- SIM mode: m/z = 113, 85 - MS transfer line: 280°C - MS source: 230°C - MS quad: 150°C	GC-MS: - El: 70eV Simultaneous Scan/SIM - Scan: 39 to 160 u.m.a. - SIM: m/z 113, 114, 85. - MSD transfer line: 280°C - EM Offset 200 - MS Quad 150°C - MS Source 230°C HPLC-DAD: - DAD at 215 nm	- MS set at 70eV - Ion Source T. 200°C - SIM: m/z 85, 113, 114, 144.
LOD	3 µg/kg as toluene equivalent	0.005 µg/ml (DIN 32645) or 0.05 mg/kg	0.05 mg/kg	< 0.02mg/kg	0.1mg/kg	0.05 mg/kg (HPLC-DAD)	0.02 mg/kg
LOQ		0.1 mg/kg	0.15 mg/kg	< 0.1mg/kg		0.15 mg/kg (HPLC-DAD)	GC-MSD–SIM - LOQ: 0.05mg/kg HPLC-DAD: - LOQ: 0.1mg/kg (10 µl loop) - LOQ: 0.05mg/kg (100 µl loop)
Internal Standard	Toluene	In development: methylfumarate or diethylfumarate	Yes (10 µg)	d2-DMF	No		No
Linearity	- Linear from: 0.1-10 ppm DMF in methanol	- Linear from: 0.005- 0.5 ug/ml - R2 > 0.995	- Linear	- Linear from: 7-330 μg/l DMF in ethanol - R2 > 0.999	- Linear from: 0-20 mg/kg - R2 > 0.987		HPLC-DAD: - Linear from: 0.1-1 μg/ml - R2 >0.999

Company/ Institute	VTT (FI)	Intertek (FR&DE)	CATAS (IT)	SCL (FR)	Health Institute Hradec Kralove (CZ)	Instituto Nacional del Consumo (SP)	Instituto Superiore di sanita (IT)
	- R2 = 0.999						
Repeatability		- GC-MS SD: 3.7% - In-house SD: 30-200% (if < 0.5 mg/kg); 10-30 % otherwise - Inter-lab SD: 21 %	- 8% for all materials - about 25% for PU foams	- In-house reproducibility: 3.5- 3.8%	- In-house RSD: 15.8%		HPLC-DAD: - In-house RSD < 15%
Recovery		- Standard extraction: > 90%	 Extraction: > 80% 	100%			- HPLC-DAD: 80 %
Remarks/ Issues ^(a)	- Quantitativ e extraction and head space methods for DMF in various matrices are needed (s.a. shoes).	 DMF vs. DMFU DMF levels still present after 4-5 months Stable sample extracts DMF detected in antimould sprays Cross- contamination Non- homogenous DMF contamination 	- Cross- contamination: 1 container/sample	- Sampling issues: nature of the material, non- homogeneity of the contamination, etc. - Cross- contamination: need of hermetically sealed containers, direct analysis, etc.	- This method was tested so far only on spike samples.	- Interfering substance (dichlorobenzene) eluting very close to DMF under specified conditions and having a spectrum containing three fragments usually monitored for DMF.	

^(a) It seems that, in this line of the table, 'DMF' might be used in certain cases for dimethyl formamide and in certain cases for DMFu.

ANNEX G – Detailed information on the analytical method used in Estonia to measure DMFu in consumer products

Company/ Institute	Central Chemistry Laboratory of Health Protection Inspectorate of Estonia
Principle of the	- Extraction
methodology	- Qualitative and quantitative determination by HPLC/DAD
Products analysed	- Boot s& Shoes
	- Silicagel
	- Textiles
Sample amount	- 5 g
	- 1g
	- 5 g
Sample Preparation	Boot s& Shoes, textile:
Sample Freparation	
	Extraction with 20 ml H_2O
	Ultrasonic bath at 35°C for 25 min
	Filtration by a membrane filter (Whatman, PVDF 0.45 μ m pore
	size).
	Silicagel:
	Extraction with 2 ml methanol
	Ultrasonic bath at 35°C for 25 min
	Filtration by a membrane filter (Whatman, PVDF 0.45 μ m pore
	size).
Sample injection volume	LC sampling loop 10 μl
Equipment type	HPLC/DAD
	HPLC Shimadzu SCL-10Avp
	DAD Shimadzu SPDM-10Avp
Column	HPLC Column
Column	
	Waters Spherisorb ODS-2 5µm 150mmx4.6mm
	Guard Column
	Waters Spherisorb ODS 1cmx4.6mm ID, 5µm
Program(s)	HPLC/DAD
	Water:methanol 70:30, isocratic flow, flow rate 0.8 ml/min, run
	time 20 min
Retention time of DMF	10.5 min
LOD	0.2 mg/kg
LOQ	0.4 mg/kg
Internal standard	No
Linearity	Linear from: 0.1-1 µg/ml, R ² 0.997
	Linear from: 0.5-5 μ g/ml, R ² 0.999
Repeatability	In-house RSD:
	Boot s& Shoes – 4.6%
	Silicagel – 1.4 %
Deserver	Textiles – 1.7%
Recovery	Boot s& Shoes – 74%
	Silicagel – 95 %
	Textiles – 100 %
Remarks/Issues	Non-homogenous DMF contamination.
	Proficiency test is required

ANNEX H – Questionnaire sent to federations of Textile Industries

QUESTIONNAIRE ABOUT DMFU IN TEXTILE ARTICLES

The aim of this questionnaire is to consult actors of the textile industry sector regarding the Commission Decision of 17 March 2009³² that may be turned permanent by a REACH Restriction procedure under Title VIII.

According to Commission Decision of 17 March 2009, applicable as of 1 May 2009, Member states shall ensure that products containing more than 0.1 mg/kg of DMFu are prohibited from being placed or made available on the market.

The questionnaire is structured as follows:

Section A	Contact details
Section B	Information on textile articles containing DMFu
Section C	Your opinion on Commission Decision of 17 March 2009
Section D	Alternatives to DMFu in articles

Section A: Contact details

Name:

Your position in the federation:

Federation Name:

Address:

Country:

Telephone number:

E-mail:

Number of members represented by the federation:

Section B: Information on textile articles containing DMFu

Question 1. Please indicate the quantity of DMFu that was used by the members of your federation						
in 2008 and, if known to you, th	in 2008 and, if known to you, their applications.					
Quantities (tons of substance) Applications (anti-mould treatment etc.)						

Question 2. Do you expect that the quantity and t	he applications indicated in question 1 will
significantly change in year 2009?	
Yes, please indicate what your expectations are in the	ne table below.
No	
Expected changes in volumes (% of decrease, of	Expected changes in applications
increase etc.)	

³² http://eur-lex.europa.eu/LexUriServ/LexUriServ.do?uri=OJ:L:2009:074:0032:0034:EN:PDF

Question 3. Please list each type of textile article <u>containing/treated by DMFu</u> that your members manufactured/imported/exported/distributed in 2008 and the expected changes for 2009.							
Type of article (clothing etc.)	Type of activity (manufacture, export import, or distribute)	Quantities in year 2008 (please, specify the unit)	Expected changes for 2009 (% of decrease, of increase etc.)				

Question 4. Please indicate how DMFu was used in the different types of articles that you specified in question 3.						
Type of article (clothing etc.)	Type of process used to treat the article (spraying, addition of sachets in the article etc.)	If known, concentration of DMFu in the article (in mg/kg) before Commission Decision	If known, concentration of DMFu in the article (in mg/kg) after Commission Decision			

Question 5. Do you perform controls of the concentration of DMFu in the textile articles? ☐ Yes, please provide information on the method that you use in the space below. ☐ No, please explain why in the space below.

Section C: Your opinion on Commission Decision of 17 March 2009

Question 6. DMFu is generally used for its properties to prevent moulds that may deteriorate the articles during transport and storage. Do you think that a concentration <= 0.1 mg/kg of DMFu is still efficient for the prevention of moulds in the articles? ☐ Yes ☐ No

Question 7. Is your answer to question 6 based on existing studies?
Yes, please provide below the references of these studies.
No

Question 8. In your opinion, is there a way to improve the implementation of the Commission Decision (e.g. need for tools, analytical methods etc.)? Yes, please provide below the needs that you foresee. No

Question 9. Regarding the textile sector, do you think that the impacts of a total ban of DMFu in products would be different from the ones of a limitation to 0.1 mg/kg? Yes

□ No

Please, explain your opinion.

Section D: Alternatives to DMFu

Question 10. Do some members of your federation use an alternative to DMFu in the articles? Yes, please provide below information on the possible alternative(s). No				
Substance(s) (CAS No) and concentration used in the article or process used for substitution	Information on the substitution: implementation delay, year of implementation, collaboration with external institution etc.			

Question 11. Has an evaluation of the alternative(s) mentioned in the previous table been carried out?

Yes, please provide below information.

Please provide details on the advantages of the alternative in terms of:						
Health	Safety	Environment	Efficiency	Costs	Other:	
Please provide details on the shortcomings of the alternative in terms of:						
Health	Safety	Environment	Efficiency	Costs	Other:	

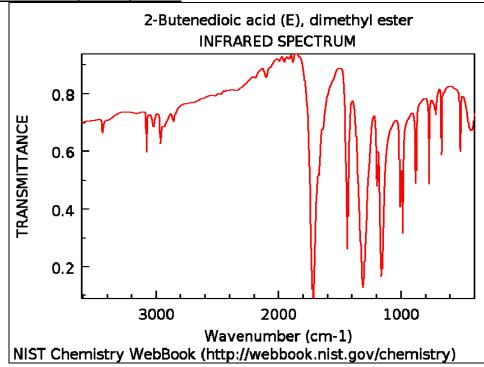
Question 12. If the alternative has a significant impact in terms of costs and/or efficiency, please provide details:				
Type of cost and other impacted efficiency indicators	Magnitude of the impact (gain or loss in %)			
<i>Ex : supply cost of the new substance</i> <i>Delay of transformation in end-product</i>	-15% +20%			

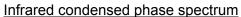
Thank you very much for having taken the time to fill in the questionnaire. Please return it, by e-mail, fax or mail, <u>before September 15^{th} 2009</u>, to:

Mrs. Emilie Vermande AFSSET 253, avenue du Général Leclerc 94701 Maisons-Alfort Cedex - FRANCE Tel. + 33 1 56 29 18 84 - Fax + 33 1 43 96 37 67 emilie.vermande@afsset.fr

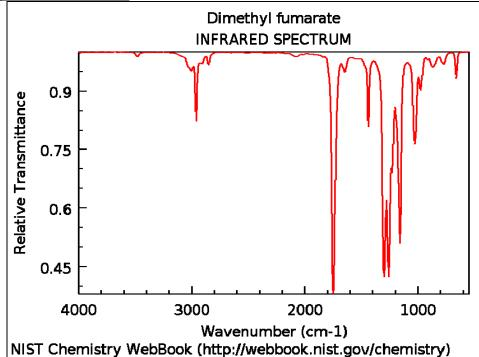
ANNEX I – DMFu Infrared and mass spectra

The following spectra were obtained from: <u>http://webbook.nist.gov/cgi/cbook.cgi?ID=624-49-7&Units=SI</u> (Accessed in April 2010)





Infrared gas phase spectrum



Mass spectrum

